From: Herner, Holly < Holly.Herner@arcadis.com>

Sent: Thursday, July 9, 2020 3:38 PM
To: Koster, Katherine (EGLE); EGLE-ROP
Cc: Green, Tom; Perko, Matt; Herner, Holly
Subject: B4243 - ROP Application Renewal

Attachments: B4243 ROP Renewal Application 7 9 2020.pdf

CAUTION: This is an External email. Please send suspicious emails to abuse@michigan.gov

Subject: Edw. C. Levy Co. Plant 6 Renewable Operating Permit SRN4243 MI-ROP-B4243-2016

Dear Ms. McLemore:

Enclosed is an application for renewal of ROP No. MI-ROP-B4243-2016 for Edw. C. Levy Co. (Levy) Plant 6 13800 Mellon St., Detroit, MI, 48209. Included is a cover letter, the marked up version of the current ROP, the applications forms, and supplemental information including the Fugitive Dust Plan, PTIs, and MAERs information. In addition to this electronic submittal, the ROP application package will also be submitted in hard copy with arrival on Friday, July 10, 2020 at EGLE Detroit office in accordance with the EGLE procedure for obtaining an administrative completeness determination within 15 days.

If you have any questions regarding this submittal or need additional information, please contact me, Tom Green at 313-690-0139 or tgreen@edwclevy.net, or Matt Perko at 313-820-4057 or mperko@edwclevy.net.

Holly Herner, **PE**, **PhD** | Vice President | holly.herner@arcadis.com Region Manager- Michigan Operations

Arcadis US Inc.

28550 Cabot Drive, Suite 500, Novi, Michigan | 48377 | USA T. +1 248.994.2245 | M. + 1 248.789.8317



This email and any files transmitted with it are the property of Arcadis and its affiliates. All rights, including without limitation copyright, are reserved. This email contains information that may be confidential and may also be privileged. It is for the exclusive use of the intended recipient(s). If you are not an intended recipient, please note that any form of distribution, copying or use of this communication or the information in it is strictly prohibited and may be unlawful. If you have received this communication in error, please return it to the sender and then delete the email and destroy any copies of it. While reasonable precautions have been taken to ensure that no software or viruses are present in our emails, we cannot guarantee that this email or any attachment is virus free or has not been intercepted or changed. Any opinions or other information in this email that do not relate to the official business of Arcadis are neither given nor endorsed by it.



July 9, 2020

District Supervisor EGLE Detroit - AQD Detroit Field Office, Cadillac Place 3058 W. Grand Blvd., Suite 2-300 Detroit, MI 48202-6058

Subject: Edw. C. Levy Co. Plant 6

Renewable Operating Permit

SRN4243

MI-ROP-B4243-2016

Dear Ms. McLemore:

Enclosed is an application for renewal of ROP No. MI-ROP-B4243-2016 for Edw. C. Levy Co. (Levy) Plant 6 located at 13800 Mellon St., Detroit, MI, 48209. The ROP application package has also been submitted electronically in accordance with the EGLE procedure for obtaining an administrative completeness determination within 15 days.

If you have any questions regarding this submittal or need additional information, please contact me at 313-690-0139 or tgreen@edwclevy.net or Matt Perko, Environmental Engineer, at 313-820-4057 or mperko@edwclevy.net.

Sincerely,

Tom Green

Edw. C. Levy Co. Director, EHS

Mobile: 313-690-0139 tgreen@edwclevy.net

Thomas CDr

CC: Matt Perko, Edw. C. Levy Co.

Holly Herner, Arcadis

MICHIGAN DEPARTMENT OF ENVIRONMENTAL QUALITY AIR QUALITY DIVISION

EFFECTIVE DATE: JANUARY 29, 2016

ISSUED TO

EDW. C. LEVY CO. PLANT 6

State Registration Number (SRN): B4243

LOCATED AT

13800 Mellon Street, Detroit, Michigan 48209

RENEWABLE OPERATING PERMIT

Permit Number: MI-ROP-B4243-2016

Expiration Date: January 29, 2021

Administratively Complete ROP Renewal Application Due Between 7-29-2019 and 7-29-2020

This Renewable Operating Permit (ROP) is issued in accordance with and subject to Section 5506(3) of Part 55, Air Pollution Control, of the Natural Resources and Environmental Protection Act, 1994 PA 451, as amended (Act 451). Pursuant to Michigan Air Pollution Control Rule 210(1), this ROP constitutes the permittee's authority to operate the stationary source identified above in accordance with the general conditions, special conditions and attachments contained herein. Operation of the stationary source and all emission units listed in the permit are subject to all applicable future or amended rules and regulations pursuant to Act 451 and the federal Clean Air Act.

SOURCE-WIDE PERMIT TO INSTALL

Permit Number: MI-PTI-B4243-2016

This Permit to Install (PTI) is issued in accordance with and subject to Section 5505(5) of Act 451. Pursuant to Michigan Air Pollution Control Rule 214a, the terms and conditions herein, identified by the underlying applicable requirement citation of Rule 201(1)(a), constitute a federally enforceable PTI. The PTI terms and conditions do not expire and remain in effect unless the criteria of Rule 201(6) are met. Operation of all emission units identified in the PTI is subject to all applicable future or amended rules and regulations pursuant to Act 451 and the federal Clean Air Act.

Michigan Department of Environmental Quality

Wilhemina McLemore, Detroit District Supervisor

TABLE OF CONTENTS

AUTHORITY AND ENFORCEABILITY	3
A. GENERAL CONDITIONS	4
Permit Enforceability	4
General Provisions	
Equipment & Design	5
Emission Limits	
Testing/Sampling	
Monitoring/Recordkeeping	
Certification & Reporting	
Permit Shield	
Revisions	
Renewals	
Stratospheric Ozone Protection	
Risk Management Plan	9
Emission Trading	
Permit To Install (PTI)	10
B. SOURCE-WIDE CONDITIONS	
C. EMISSION UNIT CONDITIONS	16
EMISSION UNIT SUMMARY TABLE	
EULEVYPLANT6	
EUCONVEYORSYSTEM	
EUDEISTERSCREEN	
EUBOFSLAGPIT	
D. FLEXIBLE GROUP CONDITIONS	30
FLEXIBLE GROUP SUMMARY TABLE	30
FG-COLD CLEANERS	
FG-RULE 290	
E. NON-APPLICABLE REQUIREMENTS	37
APPENDICES	38
Appendix 1. Abbreviations and Acronyms	
Appendix 2. Schedule of Compliance	
Appendix 3. Monitoring Requirements	
Appendix 5. Testing Procedures	
Appendix 6. Permits to Install	
Appendix 7. Emission Calculations	
Appendix 8. Reporting	

AUTHORITY AND ENFORCEABILITY

For the purpose of this permit, the **permittee** is defined as any person who owns or operates an emission unit at a stationary source for which this permit has been issued. The **department** is defined in Rule 104(d) as the Director of the Michigan Department of Environmental Quality (MDEQ) or his or her designee.

The permittee shall comply with all specific details in the permit terms and conditions and the cited underlying applicable requirements. All terms and conditions in this ROP are both federally enforceable and state enforceable unless otherwise footnoted. Certain terms and conditions are applicable to most stationary sources for which an ROP has been issued. These general conditions are included in Part A of this ROP. Other terms and conditions may apply to a specific emission unit, several emission units which are represented as a flexible group, or the entire stationary source which is represented as a Source-Wide group. Special conditions are identified in Parts B, C, D and/or the appendices.

In accordance with Rule 213(2)(a), all underlying applicable requirements are identified for each ROP term or condition. All terms and conditions that are included in a PTI, are streamlined, subsumed and/or are state-only enforceable will be noted as such.

In accordance with Section 5507 of Act 451, the permittee has included in the ROP application a compliance certification, a schedule of compliance, and a compliance plan. For applicable requirements with which the source is in compliance, the source will continue to comply with these requirements. For applicable requirements with which the source is not in compliance, the source will comply with the detailed schedule of compliance requirements that are incorporated as an appendix in this ROP. Furthermore, for any applicable requirements effective after the date of issuance of this ROP, the stationary source will meet the requirements on a timely basis, unless the underlying applicable requirement requires a more detailed schedule of compliance.

Issuance of this permit does not obviate the necessity of obtaining such permits or approvals from other units of government as required by law.

This permit does not relieve the permittee from any responsibilities or obligations imposed on the permittee, at this source, under Consent Order Number 18-1993 entered on September 9, 1994 between the Air Quality Division of the Department of Natural Resources and the permittee.

A. GENERAL CONDITIONS

Permit Enforceability

- All conditions in this permit are both federally enforceable and state enforceable unless otherwise noted. (R 336.1213(5))
- Those conditions that are hereby incorporated in a state-only enforceable Source-Wide PTI pursuant to Rule 201(2)(d) are designated by footnote one. (R 336.1213(5)(a), R 336.1214a(5))
- Those conditions that are hereby incorporated in a federally enforceable Source-Wide PTI pursuant to Rule 201(2)(c) are designated by footnote two. (R 336.1213(5)(b), R 336.1214a(3))

General Provisions

- 1. The permittee shall comply with all conditions of this ROP. Any ROP noncompliance constitutes a violation of Act 451, and is grounds for enforcement action, for ROP revocation or revision, or for denial of the renewal of the ROP. All terms and conditions of this ROP that are designated as federally enforceable are enforceable by the Administrator of the United States Environmental Protection Agency (USEPA) and by citizens under the provisions of the federal Clean Air Act (CAA). Any terms and conditions based on applicable requirements which are designated as "state-only" are not enforceable by the USEPA or citizens pursuant to the CAA. (R 336.1213(1)(a))
- It shall not be a defense for the permittee in an enforcement action that it would have been necessary to halt or reduce the permitted activity in order to maintain compliance with the conditions of this ROP. (R 336.1213(1)(b))
- 3. This ROP may be modified, revised, or revoked for cause. The filing of a request by the permittee for a permit modification, revision, or termination, or a notification of planned changes or anticipated noncompliance does not stay any ROP term or condition. This does not supersede or affect the ability of the permittee to make changes, at the permittee's own risk, pursuant to Rule 215 and Rule 216. (R 336.1213(1)(c))
- 4. The permittee shall allow the department, or an authorized representative of the department, upon presentation of credentials and other documents as may be required by law and upon stating the authority for and purpose of the investigation, to perform any of the following activities (R 336.1213(1)(d)):
 - a. Enter, at reasonable times, a stationary source or other premises where emissions-related activity is conducted or where records must be kept under the conditions of the ROP.
 - Have access to and copy, at reasonable times, any records that must be kept under the conditions of the ROP.
 - c. Inspect, at reasonable times, any of the following:
 - i. Any stationary source.
 - ii. Any emission unit.
 - iii. Any equipment, including monitoring and air pollution control equipment.
 - iv. Any work practices or operations regulated or required under the ROP.
 - d. As authorized by Section 5526 of Act 451, sample or monitor at reasonable times substances or parameters for the purpose of assuring compliance with the ROP or applicable requirements.
- 5. The permittee shall furnish to the department, within a reasonable time, any information the department may request, in writing, to determine whether cause exists for modifying, revising, or revoking the ROP or to determine compliance with this ROP. Upon request, the permittee shall also furnish to the department copies of any records that are required to be kept as a term or condition of this ROP. For information which is claimed by the permittee to be confidential, consistent with the requirements of the 1976 PA 442, MCL §15.231 et seq.,

and known as the Freedom of Information Act, the person may also be required to furnish the records directly to the USEPA together with a claim of confidentiality. (R 336.1213(1)(e))

- 6. A challenge by any person, the Administrator of the USEPA, or the department to a particular condition or a part of this ROP shall not set aside, delay, stay, or in any way affect the applicability or enforceability of any other condition or part of this ROP. (R 336.1213(1)(f))
- 7. The permittee shall pay fees consistent with the fee schedule and requirements pursuant to Section 5522 of Act 451. (R 336.1213(1)(g))
- 8. This ROP does not convey any property rights or any exclusive privilege. (R 336.1213(1)(h))

Equipment & Design

- 9. Any collected air contaminants shall be removed as necessary to maintain the equipment at the required operating efficiency. The collection and disposal of air contaminants shall be performed in a manner so as to minimize the introduction of contaminants to the outer air. Transport of collected air contaminants in Priority I and II areas requires the use of material handling methods specified in Rule 370(2). (R 336.1370)
- 10. Any air cleaning device shall be installed, maintained, and operated in a satisfactory manner and in accordance with the Michigan Air Pollution Control rules and existing law. (R 336.1910)

Emission Limits

- 11. Unless otherwise specified in this ROP, the permittee shall comply with Rule 301, which states, in part, "Except as provided in subrules 2, 3, and 4 of this rule, a person shall not cause or permit to be discharged into the outer air from a process or process equipment a visible emission of a density greater than the most stringent of the following: (R 336.1301(1))
 - A 6-minute average of 20 percent opacity, except for one 6-minute average per hour of not more than 27
 percent opacity.
 - b. A limit specified by an applicable federal new source performance standard.

The grading of visible emissions shall be determined in accordance with Rule 303.

- 12. The permittee shall not cause or permit the emission of an air contaminant or water vapor in quantities that cause, alone or in reaction with other air contaminants, either of the following:
 - a. Injurious effects to human health or safety, animal life, plant life of significant economic value, or property.¹
 (R 336.1901(a))
 - b. Unreasonable interference with the comfortable enjoyment of life and property. (R 336.1901(b))

Testing/Sampling

- 13. The department may require the owner or operator of any source of an air contaminant to conduct acceptable performance tests, at the owner's or operator's expense, in accordance with Rule 1001 and Rule 1003, under any of the conditions listed in Rule 1001(1). (R 336.2001)
- 14. Any required performance testing shall be conducted in accordance with Rule 1001(2), Rule 1001(3) and Rule 1003. (R 336.2001(2), R 336.2001(3), R 336.2003(1))
- 15. Any required test results shall be submitted to the Air Quality Division (AQD) in the format prescribed by the applicable reference test method within 60 days following the last date of the test. (R 336.2001(5))

Monitoring/Recordkeeping

- 16. Records of any periodic emission or parametric monitoring required in this ROP shall include the following information specified in Rule 213(3)(b)(i), where appropriate (R 336.1213(3)(b)):
 - a. The date, location, time, and method of sampling or measurements.
 - b. The dates the analyses of the samples were performed.
 - c. The company or entity that performed the analyses of the samples.
 - d. The analytical techniques or methods used.
 - e. The results of the analyses.
 - f. The related process operating conditions or parameters that existed at the time of sampling or measurement.
- 17. All required monitoring data, support information and all reports, including reports of all instances of deviation from permit requirements, shall be kept and furnished to the department upon request for a period of not less than 5 years from the date of the monitoring sample, measurement, report or application. Support information includes all calibration and maintenance records and all original strip-chart recordings, or other original data records, for continuous monitoring instrumentation and copies of all reports required by the ROP. (R 336.1213(1)(e), R 336.1213(3)(b)(ii))

Certification & Reporting

- 18. Except for the alternate certification schedule provided in Rule 213(3)(c)(iii)(B), any document required to be submitted to the department as a term or condition of this ROP shall contain an original certification by a Responsible Official which states that, based on information and belief formed after reasonable inquiry, the statements and information in the document are true, accurate, and complete. (R 336.1213(3)(c))
- 19. A Responsible Official shall certify to the appropriate AQD District Office and to the USEPA that the stationary source is and has been in compliance with all terms and conditions contained in the ROP except for deviations that have been or are being reported to the appropriate AQD District Office pursuant to Rule 213(3)(c). This certification shall include all the information specified in Rule 213(4)(c)(i) through (v) and shall state that, based on information and belief formed after reasonable inquiry, the statements and information in the certification are true, accurate, and complete. The USEPA address is: USEPA, Air Compliance Data Michigan, Air and Radiation Division, 77 West Jackson Boulevard, Chicago, Illinois 60604. (R 336.1213(4)(c))
- 20. The certification of compliance shall be submitted annually for the term of this ROP as detailed in the special conditions, or more frequently if specified in an applicable requirement or in this ROP. (R 336.1213(4)(c))
- 21. The permittee shall promptly report any deviations from ROP requirements and certify the reports. The prompt reporting of deviations from ROP requirements is defined in Rule 213(3)(c)(ii) as follows, unless otherwise described in this ROP. (R 336.1213(3)(c))
 - a. For deviations that exceed the emissions allowed under the ROP, prompt reporting means reporting consistent with the requirements of Rule 912 as detailed in Condition 25. All reports submitted pursuant to this paragraph shall be promptly certified as specified in Rule 213(3)(c)(iii).
 - b. For deviations which exceed the emissions allowed under the ROP and which are not reported pursuant to Rule 912 due to the duration of the deviation, prompt reporting means the reporting of all deviations in the semiannual reports required by Rule 213(3)(c)(i). The report shall describe reasons for each deviation and the actions taken to minimize or correct each deviation.
 - c. For deviations that do not exceed the emissions allowed under the ROP, prompt reporting means the reporting of all deviations in the semiannual reports required by Rule 213(3)(c)(i). The report shall describe the reasons for each deviation and the actions taken to minimize or correct each deviation.

ROP No: MI-ROP-B4243-2016 Expiration Date: January 29, 2021 PTI No: MI-PTI-B4243-2016

- 22. For reports required pursuant to Rule 213(3)(c)(ii), prompt certification of the reports is described in Rule 213(3)(c)(iii) as either of the following (R 336.1213(3)(c)):
 - a. Submitting a certification by a Responsible Official with each report which states that, based on information and belief formed after reasonable inquiry, the statements and information in the report are true, accurate, and complete.
 - b. Submitting, within 30 days following the end of a calendar month during which one or more prompt reports of deviations from the emissions allowed under the ROP were submitted to the department pursuant to Rule 213(3)(c)(ii), a certification by a Responsible Official which states that, "based on information and belief formed after reasonable inquiry, the statements and information contained in each of the reports submitted during the previous month were true, accurate, and complete". The certification shall include a listing of the reports that are being certified. Any report submitted pursuant to Rule 213(3)(c)(ii) that will be certified on a monthly basis pursuant to this paragraph shall include a statement that certification of the report will be provided within 30 days following the end of the calendar month.
- 23. Semiannually for the term of the ROP as detailed in the special conditions, or more frequently if specified, the permittee shall submit certified reports of any required monitoring to the appropriate AQD District Office. All instances of deviations from ROP requirements during the reporting period shall be clearly identified in the reports. (R 336.1213(3)(c)(i))
- 24. On an annual basis, the permittee shall report the actual emissions, or the information necessary to determine the actual emissions, of each regulated air pollutant as defined in Rule 212(6) for each emission unit utilizing the emissions inventory forms provided by the department. (R 336.1212(6))
- 25. The permittee shall provide notice of an abnormal condition, start-up, shutdown, or malfunction that results in emissions of a hazardous or toxic air pollutant which continue for more than one hour in excess of any applicable standard or limitation, or emissions of any air contaminant continuing for more than two hours in excess of an applicable standard or limitation, as required in Rule 912, to the appropriate AQD District Office. The notice shall be provided not later than two business days after the start-up, shutdown, or discovery of the abnormal conditions or malfunction. Notice shall be by any reasonable means, including electronic, telephonic, or oral communication. Written reports, if required under Rule 912, must be submitted to the appropriate AQD District Supervisor within 10 days after the start-up or shutdown occurred, within 10 days after the abnormal conditions or malfunction has been corrected, or within 30 days of discovery of the abnormal conditions or malfunction, whichever is first. The written reports shall include all of the information required in Rule 912(5) and shall be certified by a Responsible Official in a manner consistent with the CAA. (R 336.1912)

Permit Shield

- 26. Compliance with the conditions of the ROP shall be considered compliance with any applicable requirements as of the date of ROP issuance, if either of the following provisions is satisfied. (R 336.1213(6)(a)(i), R 336.1213(6)(a)(ii))
 - a. The applicable requirements are included and are specifically identified in the ROP.
 - b. The permit includes a determination or concise summary of the determination by the department that other specifically identified requirements are not applicable to the stationary source.

Any requirements identified in Part E of this ROP have been identified as non-applicable to this ROP and are included in the permit shield.

- 27. Nothing in this ROP shall alter or affect any of the following:
 - The provisions of Section 303 of the CAA, emergency orders, including the authority of the USEPA under Section 303 of the CAA. (R 336.1213(6)(b)(i))
 - The liability of the owner or operator of this source for any violation of applicable requirements prior to or at the time of this ROP issuance. (R 336.1213(6)(b)(ii))
 - c. The applicable requirements of the acid rain program, consistent with Section 408(a) of the CAA. (R 336.1213(6)(b)(iii))

ROP No: MI-ROP-B4243-2016 Expiration Date: January 29, 2021 PTI No: MI-PTI-B4243-2016

- d. The ability of the USEPA to obtain information from a source pursuant to Section 114 of the CAA. (R 336.1213(6)(b)(iv))
- 28. The permit shield shall not apply to provisions incorporated into this ROP through procedures for any of the following:
 - a. Operational flexibility changes made pursuant to Rule 215. (R 336.1215(5))
 - b. Administrative Amendments made pursuant to Rule 216(1)(a)(i)-(iv). (R 336.1216(1)(b)(iii))
 - c. Administrative Amendments made pursuant to Rule 216(1)(a)(v) until the amendment has been approved by the department. (R 336.1216(1)(c)(iii))
 - d. Minor Permit Modifications made pursuant to Rule 216(2). (R 336.1216(2)(f))
 - e. State-Only Modifications made pursuant to Rule 216(4) until the changes have been approved by the department. (R 336.1216(4)(e))
- 29. Expiration of this ROP results in the loss of the permit shield. If a timely and administratively complete application for renewal is submitted not more than 18 months, but not less than 6 months, before the expiration date of the ROP, but the department fails to take final action before the end of the ROP term, the existing ROP does not expire until the renewal is issued or denied, and the permit shield shall extend beyond the original ROP term until the department takes final action. (R 336.1217(1)(c), R 336.1217(1)(a))

Revisions

- 30. For changes to any process or process equipment covered by this ROP that do not require a revision of the ROP pursuant to Rule 216, the permittee must comply with Rule 215. (R 336.1215, R 336.1216)
- 31. A change in ownership or operational control of a stationary source covered by this ROP shall be made pursuant to Rule 216(1). (R 336.1219(2))
- 32. For revisions to this ROP, an administratively complete application shall be considered timely if it is received by the department in accordance with the time frames specified in Rule 216. (R 336.1210(9))
- 33. Pursuant to Rule 216(1)(b)(iii), Rule 216(2)(d) and Rule 216(4)(d), after a change has been made, and until the department takes final action, the permittee shall comply with both the applicable requirements governing the change and the ROP terms and conditions proposed in the application for the modification. During this time period, the permittee may choose to not comply with the existing ROP terms and conditions that the application seeks to change. However, if the permittee fails to comply with the ROP terms and conditions proposed in the application during this time period, the terms and conditions in the ROP are enforceable. (R 336.1216(1)(c)(iii), R 336.1216(2)(d), R 336.1216(4)(d))

Reopenings

- 34. A ROP shall be reopened by the department prior to the expiration date and revised by the department under any of the following circumstances:
 - a. If additional requirements become applicable to this stationary source with three or more years remaining in the term of the ROP, but not if the effective date of the new applicable requirement is later than the ROP expiration date. (R 336.1217(2)(a)(i))
 - b. If additional requirements pursuant to Title IV of the CAA become applicable to this stationary source. (R 336.1217(2)(a)(ii))
 - c. If the department determines that the ROP contains a material mistake, information required by any applicable requirement was omitted, or inaccurate statements were made in establishing emission limits or the terms or conditions of the ROP. (R 336.1217(2)(a)(iii))
 - d. If the department determines that the ROP must be revised to ensure compliance with the applicable requirements. (R 336.1217(2)(a)(iv))

Renewals

35. For renewal of this ROP, an administratively complete application shall be considered timely if it is received by the department not more than 18 months, but not less than 6 months, before the expiration date of the ROP. (R 336.1210(7))

Stratospheric Ozone Protection

- 36. If the permittee is subject to Title 40 of the Code of Federal Regulations (CFR), Part 82 and services, maintains, or repairs appliances except for motor vehicle air conditioners (MVAC), or disposes of appliances containing refrigerant, including MVAC and small appliances, or if the permittee is a refrigerant reclaimer, appliance owner or a manufacturer of appliances or recycling and recovery equipment, the permittee shall comply with all applicable standards for recycling and emissions reduction pursuant to 40 CFR Part 82, Subpart F.
- 37. If the permittee is subject to 40 CFR Part 82, and performs a service on motor (fleet) vehicles when this service involves refrigerant in the MVAC, the permittee is subject to all the applicable requirements as specified in 40 CFR Part 82, Subpart B, Servicing of Motor Vehicle Air Conditioners. The term "motor vehicle" as used in Subpart B does not include a vehicle in which final assembly of the vehicle has not been completed by the original equipment manufacturer. The term MVAC as used in Subpart B does not include the air-tight sealed refrigeration system used for refrigerated cargo or an air conditioning system on passenger buses using Hydrochlorofluorocarbon-22 refrigerant.

Risk Management Plan

- 38. If subject to Section 112(r) of the CAA and 40 CFR Part 68, the permittee shall register and submit to the USEPA the required data related to the risk management plan for reducing the probability of accidental releases of any regulated substances listed pursuant to Section 112(r)(3) of the CAA as amended in 40 CFR Part 68.130. The list of substances, threshold quantities, and accident prevention regulations promulgated under 40 CFR Part 68, do not limit in any way the general duty provisions under Section 112(r)(1).
- 39. If subject to Section 112(r) of the CAA and 40 CFR Part 68, the permittee shall comply with the requirements of 40 CFR Part 68, no later than the latest of the following dates as provided in 40 CFR Part 68.10(a):
 - a. June 21, 1999,
 - b. Three years after the date on which a regulated substance is first listed under 40 CFR Part 68.130, or
 - c. The date on which a regulated substance is first present above a threshold quantity in a process.
- 40. If subject to Section 112(r) of the CAA and 40 CFR Part 68, the permittee shall submit any additional relevant information requested by any regulatory agency necessary to ensure compliance with the requirements of 40 CFR Part 68
- 41. If subject to Section 112(r) of the CAA and 40 CFR Part 68, the permittee shall annually certify compliance with all applicable requirements of Section 112(r) as detailed in Rule 213(4)(c)). (40 CFR Part 68)

Emission Trading

42. Emission averaging and emission reduction credit trading are allowed pursuant to any applicable interstate or regional emission trading program that has been approved by the Administrator of the USEPA as a part of Michigan's State Implementation Plan. Such activities must comply with Rule 215 and Rule 216. (R 336.1213(12))

ROP No: MI-ROP-B4243-2016 Expiration Date: January 29, 2021 PTI No: MI-PTI-B4243-2016

Permit To Install (PTI)

- 43. The process or process equipment included in this permit shall not be reconstructed, relocated, or modified unless a PTI authorizing such action is issued by the department, except to the extent such action is exempt from the PTI requirements by any applicable rule.² (R 336.1201(1))
- 44. The department may, after notice and opportunity for a hearing, revoke PTI terms or conditions if evidence indicates the process or process equipment is not performing in accordance with the terms and conditions of the PTI or is violating the department's rules or the CAA.² (R 336.1201(8), Section 5510 of Act 451)
- 45. The terms and conditions of a PTI shall apply to any person or legal entity that now or hereafter owns or operates the process or process equipment at the location authorized by the PTI. If a new owner or operator submits a written request to the department pursuant to Rule 219 and the department approves the request, this PTI will be amended to reflect the change of ownership or operational control. The request must include all of the information required by Subrules (1)(a), (b) and (c) of Rule 219. The written request shall be sent to the appropriate AQD District Supervisor, MDEQ.² (R 336.1219)
- 46. If the installation, reconstruction, relocation, or modification of the equipment for which PTI terms and conditions have been approved has not commenced within 18 months of the original PTI issuance date, or has been interrupted for 18 months, the applicable terms and conditions from that PTI, as incorporated into the ROP, shall become void unless otherwise authorized by the department. Furthermore, the person to whom that PTI was issued, or the designated authorized agent, shall notify the department via the Supervisor, Permit Section, MDEQ, AQD, P. O. Box 30260, Lansing, Michigan 48909, if it is decided not to pursue the installation, reconstruction, relocation, or modification of the equipment allowed by the terms and conditions from that PTI.² (R 336.1201(4))

Footnotes:

¹This condition is state-only enforceable and was established pursuant to Rule 201(1)(b).

²This condition is federally enforceable and was established pursuant to Rule 201(1)(a).

B. SOURCE-WIDE CONDITIONS

Part B outlines the Source-Wide Terms and Conditions that apply to this stationary source. The permittee is subject to these special conditions for the stationary source in addition to the general conditions in Part A and any other terms and conditions contained in this ROP.

The permittee shall comply with all specific details in the special conditions and the underlying applicable requirements cited. If a specific condition type does not apply to this source, NA (not applicable) has been used in the table. If there are no Source-Wide Conditions, this section will be left blank.

POLLUTION CONTROL EQUIPMENT: Water sprays, side shields

I. EMISSION LIMIT(S)

Pollutant	Limit	Time Period/ Operating Scenario	Equipment	Monitoring/ Testing Method	Underlying Applicable Requirements
1. Fugitive Dust	5% opacity ²	3-minute average ^{a,b}	Fugitive dust from any road, lot, storage pile, or material handling activity at a storage pile	SC VI.1&2	Act 451, Section 5524, Paragraph (2) and Section 5525, Paragraph (j)
2. Fugitive Dust	20% opacity ²	3-minute average ^a	Fugitive dust from any other source	SC VI.1&2	Act 451, Section 5524, Paragraph (2) and Section 5525, Paragraph (i)

a in accordance with Test Method 9D at Act 451, Section 5525, Paragraph (j)

II. MATERIAL LIMIT(S)

	Material	Limit	Time Period/ Operating Scenario		Monitoring/ Testing Method	Underlying Applicable Requirements
Ī	NA	NA	NA	NA	NA	NA

III. PROCESS/OPERATIONAL RESTRICTION(S)

A. PROCESS CONTROL MEASURES

Control on Process Equipment shall be as follows: <u>Process consists of a series of equipment including grizzly/hopper feeders</u>, screens, conveyors (including the bridge conveyor), crushers, and stackers. Material is thoroughly wetted prior to processing. Water sprays are installed on process equipment and are utilized as necessary to control fugitive emissions. In addition, the bridge conveyor has side shields to prevent loss of material to the river. Units with water sprays are identified in the emission unit description.

Grizzly / Feeder (601 A)

Conveyor #1 (604)

Crusher / Screen Tower (611/606)

Material watered before feeding
Uncovered, Material still wet
Water sprays

^b The provisions of this subsection shall not apply to storage pile material handling activities when wind speeds are in excess of 25 miles per hour (40.2 kilometers per hour).

Conveyor 609	Uncovered
Conveyor 610 #2	Uncovered
Conveyor 610 A #3	Uncovered
Conveyor 612 #9	Uncovered
FE Conveyor 614 #10	Uncovered
FE Screen	Uncovered
Bridge conveyor (BC)	Side shields

(Consent Order SIP 18-1993 (Revised 9/9/94), Exhibit A, Section 3.A)

- 2. To minimize the fugitive emissions from the loading of trucks and the transporting of material off-site, the following operating practices shall be adhered to:
 - a. All trucks transporting finished product shall be tarped before leaving the property.
 - b. Drop heights of the front end loader bucket will be no more than two (2) feet above sideboard of the trucks.

(Consent Order SIP 18-1993 (Revised 9/9/94), Exhibit A, Section 3.A)

3. Control of emissions due to vehicle movement about the stockpiles shall be accomplished by applying lignosulfonate, <u>calcium chloride</u>, or an equivalent or more effective material to the traveled areas among the piles. When lignosulfonate is used, the application rate of 5 gal/100 sq. ft. shall be used. The diluted ratio shall be 3:1. <u>The</u>, and the application frequency <u>for a chemical suppressant</u> shall be once per month <u>between March and October</u>. The actual square footage to be controlled shall be dependent upon the amount of material in storage. If a dust suppressant other than lignosulfonate <u>or calcium chloride</u> is used, facility shall submit the demonstration required in IX.1.B.1.

(Consent Order SIP 18-1993 (Revised 9/9/94), Exhibit A, Section 3.A)

4. Spilled material under conveyors shall be attended to on an ongoing basis. Spillage on roadways shall be removed daily. A truck operator who has spilled material onto the road shall be notified so that appropriate action can be taken to prevent future incidences.

(Consent Order SIP 18-1993 (Revised 9/9/94), Exhibit A, Section 3.A)

B. STOCKPILE AREAS and ACTIVITIES.

Raw slag shall be watered prior to transfer by front end loader to the grizzly/feeder at the beginning of the
process plant. Raw materials are watered to maintain product moisture specifications and for fugitive dust
control purposes. Volume of water added to slag processed is estimated and proper watering is
confirmed by acceptable visible emissions. Water is added to the material at a rate of 4.0 gallons per ton
of slag processed.

(Consent Order SIP 18-1993 (Revised 9/9/94), Exhibit A, Section 3.B)

Load-out emissions shall be controlled by limiting drop height of the bucket to a maximum of two (2) feet above the sideboard of the truck.

(Consent Order SIP 18-1993 (Revised 9/9/94), Exhibit A, Section 3.B)

C. ROADWAYS AND PARKING LOTS

- 1. Paved Roads
 - a. Paved roads shall be cleaned daily during operating hours, weather permitting, with a power flush or wet/vacuum truck.
 - b. Track-out shall be cleaned up daily when it occurs.
 - c. Speed limit on paved roads is 15 MPH.

(Consent Order SIP 18-1993 (Revised 9/9/94), Exhibit A, Section 3.C)

- 2. Unpaved Roads
 - a. Unpaved roads shall be treated with a lignosulfonate, <u>calcium chloride</u> (or equivalent) dust suppressant. If lignosulfate is used, the application rate shall be no less than 0.45 gallons of solution per square yard with dilution ratio of 3:1. <u>The application frequency of a chemical suppressant shall</u>

ROP No: MI-ROP-B4243-2016 Expiration Date: January 29, 2021 PTI No: MI-PTI-B4243-2016

be once per month between March and October. If a dust suppressant other than lignosulfonate or calcium chloride is used, facility shall submit the demonstration required in IX.1.B.1.

b. Speed limit on unpaved roads is 5 MPH.

(Consent Order SIP 18-1993 (Revised 9/9/94), Exhibit A, Section 3.C)

- D. PROCESS EMISSIONS (Crushing, Screening, Conveying, and Transfer)
 - 1. Crushing / Screening operations shall be equipped with water sprays for fugitive dust control. Materials shall be wetted with water sprays prior to entering the crushing/screening operations.
 - Conveying and transferring for those conveyors and transfer points covered under III.A.1 shall be equipped with covered conveyors, water sprays, side shields, or scope for fugitive dust control as described under III.A.1.
 - 3. Load-out emission shall be controlled by limited drop height to a maximum of two (2) feet above the sideboard of the truck. All trucks shall be tarped.

(Consent Order SIP 18-1993 (Revised 9/9/94), Exhibit A, Section 3.D)

IV. DESIGN/EQUIPMENT PARAMETER(S)

NA

V. TESTING/SAMPLING

Records shall be maintained on file for a period of five years. (R 336.1213(3)(b)(ii))

NA

See Appendix 5

VI. MONITORING/RECORDKEEPING

Records shall be maintained on file for a period of five years. (R 336.1213(3)(b)(ii))

 The permittee shall record the data and information specified in Appendix 4, Section 4.1- Required Records for Fugitive Dust Sources and shall keep the records for a period of at least two years. Records shall be made available to AQD upon written or verbal request. The permittee may use alternate formats with the approval by the AQD District Supervisor for recording equivalent information without the need to modify or amend this permit.

(Consent Order SIP 18-1993, (Revised 9/9/94), Exhibit A, Addendum), R336.1213(3))

 The permittee shall perform a non-certified visible emission observation of the fugitive dust sources in III.A,B,C,&D at least 5 days per week during representative operations, excluding non-operating days, during March through October. The permittee shall initiate corrective action upon observation of visible emissions and shall keep a written or electronic record of each required observation and corrective action taken. (R336.1213(3))

See Appendix 4

VII. REPORTING

- 1. Prompt reporting of deviations pursuant to General Conditions 21 and 22 of Part A. (R 336.1213(3)(c)(ii))
- 2. Semiannual reporting of monitoring and deviations pursuant to General Condition 23 of Part A. The report shall be postmarked or received by the appropriate AQD District Office by May 15 for reporting period July 1 to December 31 and November 15 for reporting period January 1 to June 30. (R 336.1213(3)(c)(i))

3. Annual certification of compliance pursuant to General Conditions 19 and 20 of Part A. The report shall be postmarked or received by the appropriate AQD District Office by May 15 for the previous calendar year. (R 336.1213(4)(c))

4. A quarterly report shall be submitted by the permittee to AQD identifying each day in which an emission limit, operational requirement, or recording requirement, as specified in SIP No. 18-1993 (Revised 9/9/94) Exhibit A (Fugitive Dust Control Plan, Edward C. Levy Co. – Plant #6), was not met. This report shall, for each instance, explain the reason that the emission limit, operational requirement, or recordkeeping requirement was not met, the duration of the event, the remedial action taken, and a description of the steps which were taken to prevent a recurrence. These reports shall be submitted within 30 days following the end of the calendar quarter in which the data was collected. (Consent Order SIP 18-1993 (Revised 9/9/94), Paragraph 11)

See Appendix 8

VIII. STACK/VENT RESTRICTION(S)

The exhaust gases from the stacks listed in the table below shall be discharged unobstructed vertically upwards to the ambient air unless otherwise noted:

Stack & Vent ID	Maximum Exhaust Dimensions (inches)	Minimum Height Above Ground (feet)	Underlying Applicable Requirements
NA	NA	NA	NA

IX. OTHER REQUIREMENT(S)

 The permittee may change its processes, modify the fugitive dust control program summarized in Section III, Process/Operational Restrictions and contained in SIP No. 18-1993, or modify the particulate emission control program in accordance with the following:

A. Process Change

- The Permittee may change its operations or process, which are sources of particulate and fugitive dust provided all of the following conditions are met:
 - a. The provisions of the Control Programs continue to apply to the subject operation or process;
 - b. The change does not result in an increase in the level of fugitive dust or particulate emissions;
 - c. The change is approved.
- 2. The permittee shall submit to MDEQ a written description of the proposed change and how it meets the requirements of A(1).
- 3. The MDEQ shall approve or disapprove the proposed change, in writing, within 45 days after receiving the submitted proposed change, which meets the requirements of (A)(1).
- 4. Should the MDEQ disapprove the proposed change, the disapproval must describe the specific reasons for the decision and must be forwarded to the Permittee.

B. Control Program Revision

- 1. The Permittee may revise the Control Programs provided both of the following conditions are met:
 - a. The permittee demonstrates, in writing, that the proposed revision does not result in an increase in the level of fugitive dust or particulate emissions and submits the demonstration to the MDEQ for approval.
 - b. The revision is approved.

ROP No: MI-ROP-B4243-2016 Expiration Date: January 29, 2021 PTI No: MI-PTI-B4243-2016

2. The MDEQ shall approve or disapprove the proposed revision, in writing, within 45 days after receiving the submitted proposed revision using an applicable U.S. EPA approved method to demonstrate the proposed revision meets the requirements of B(1).

3. Should the MDEQ disapprove the proposed revision, the disapproval must describe the specific reasons for the decision and must be forwarded to the permittee.

(Consent Order SIP 18-1993, (Revised 9/9/94), Paragraph 13(A)(1), (2), and (B))

2. The conditions contained in this ROP for which a Consent Order is the only identified underlying applicable requirement shall be considered null and void upon the effective date of termination of the Consent Order. The effective date of termination is defined for the purposes of the conditions as the date upon which the Termination Order is signed by the Chief of the AQD. (R336.1213(3))

Footnotes:
¹This condition is state only enforceable and was established pursuant to Rule 201(1)(b).

²This condition is federally enforceable and was established pursuant to Rule 201(1)(a).

C. EMISSION UNIT CONDITIONS

Part C outlines terms and conditions that are specific to individual emission units listed in the Emission Unit Summary Table. The permittee is subject to the special conditions for each emission unit in addition to the General Conditions in Part A and any other terms and conditions contained in this ROP.

The permittee shall comply with all specific details in the special conditions and the underlying applicable requirements cited. If a specific condition type does not apply, NA (not applicable) has been used in the table. If there are no conditions specific to individual emission units, this section will be left blank.

EMISSION UNIT SUMMARY TABLE

The descriptions provided below are for informational purposes and do not constitute enforceable conditions.

The descriptions provide	ed below are for informational purposes and do no		
Emission Unit ID	Emission Unit Description (Including Process Equipment & Control Device(s))	Installation Date/ Modification Date	Flexible Group ID
EULEVYPLANT6	Processing equipment associated with Levy Plant 6, including a grizzly feederfeeder, sevenup to ten_conveyors and stackers including the bridge conveyor, two up to two screense and a crusher. Equipped with water spray system for air pollution control. It does not include equipment associated with EUCONVEYORSYSTEM and EUDEISTERSCREEN.	01/01/1971 9/19/2006 <u>3/2019</u>	NA NA
EUCONVEYORSYSTEM	Five conveyors, located downstream of the Deister Screen (EUDEISTERSCREEN), designed to transfer slag and related materials to finished product stockpiles. Equipped with water spray system for air pollution control. Additional conveyors located downstream of the Deister Screen are not part of this emission unit.	05/09/1997 9/19/2006	NA NA
EUDEISTERSCREEN	A 350 ton per hour Deister Screen designed to separate slag and related materials into various finished product sizes. This emission unit includes nine conveyors and threefour knuckle conveyors. All but two conveyors are located downstream of the screen. Equipped with water spray system and adjustable stacker height mechanism for air pollution control.	04/17/1995 <u>04/2020</u>	NA
EUBOFSLAGPIT	Basic Oxygen Furnace (BOF) slag pits equipped with water spray system for air pollution control. Also includes a partial enclosure of the pot knocking station for emission control.	04/17/1995	NA
EUCOLDCLEANERS	Cold cleaners that meet the applicable requirements of R336.1281(h)	After 7/1/1979	FGCOLDCLEANERS
EUDROPBALLCRANE	This process consists of dropping a large steel ball from a crane onto scrap steel to break it into small pieces to be reused by adjacent steel mill, AK Steel, Dearborn Works.	04/17/1995	FGRULE290

ROP No: MI-ROP-B4243-2016 Expiration Date: January 29, 2021 PTI No: MI-PTI-B4243-2016

Emission Unit ID	Emission Unit Description (Including Process Equipment & Control Device(s))	Installation Date/ Modification Date	Flexible Group ID
EUPROCESS#2	1-100 tons per hour hopper and 2-100 tons per hour conveyor used for recycling slag materials back into the screening portion of the existing slag processing plant.	5/11/2004	FGRULE290
EUMATRANSCONVEY	1-200 tons per hour hopper and one conveyor (Pot Slagger)	1985	FGRULE290

ROP No: MI-ROP-B4243-2016 Expiration Date: January 29, 2021 PTI No: MI-PTI-B4243-2016

EULEVYPLANT6 EMISSION UNIT CONDITIONS

DESCRIPTION

Processing equipment associated with Levy Plant 6, including a grizzly-feeder, up to ten seven conveyors and stackers including the bridge conveyor, two up to two screenss and a crusher. It does not include equipment associated with EUCONVEYORSYSTEM and EUDEISTERSCREEN.

Flexible Group ID: NA

POLLUTION CONTROL EQUIPMENT: Water spray system

I. EMISSION LIMIT(S)

Pollutant	Limit	Time Period/ Operating Scenario	Equipment	Monitoring/ Testing Method	Underlying Applicable		
					Requirements		
1. PM10	1.06 0.73	Calendar day average	EULEVYPLANT6	SC VI.1,2&4	40 CFR 52.21		Formatted: Left
	pounds per				(c)&(d)		
	hour ²				R336.1201(3)	_	
2. PM10	0. <u>64</u> 93 tons per		EULEVYPLANT6	SC VI.3&5	40 CFR 52.21	(Formatted: Left
	year 2	rolling time period as			(c)&(d)		
		determined at the end of			R336.1201(3)		
		each calendar month				_	
Particulate	<u>2.03</u> 8.44	Calendar day average	EULEVYPLANT6	SC VI.1,2&4	40 CFR 52.21		Formatted: Left
Matter	pounds per				(c)&(d)	_	
	hour ²				R336.1201(3)	_	
 Particulate 	1.797.43 tons	Based on a 12 month	EULEVYPLANT6	SC VI.3&5	40 CFR 52.21		Formatted: Left
Matter	per year ²	rolling time period as			(c)&(d)		
		determined at the end of			R336.1201(3)		
		each calendar month					
5. Visible	10% opacity ²	6-Minute Average	Slag screening	SC VI.7,9&10	R336.1301(1)(c)		
Emissions			operations,				
			conveyors or transfer				
			points on conveyors				
Fugitive dust	5% opacity ²	3-Minute Average	Roadways, parking	SC VI.8,9&10	Act 451,		
			lots, or storage piles,		Section 5524,		
			including any		Paragraph (2)		
			material handling		and Section		
			activity at a storage		5525,		
			pile		Paragraph (j)		

ROP No: MI-ROP-B4243-2016 Expiration Date: January 29, 2021 PTI No: MI-PTI-B4243-2016

II. MATERIAL LIMIT(S)

Material	Limit	Time Period/ Operating Scenario	Equipment	Monitoring/ Testing Method	Underlying Applicable Requirements	
Slag processing plant raw material throughput	400 tons per hour ²	Calendar day average	EULEVYPLANT6		40 CFR 52.21 (c)&(d) R336.1201(3)	Formatted: Left
2. Slag processing plant raw material throughput	704,000 tons per year ²	Based on a 12 month rolling time period as determined at the end of each calendar month	EULEVYPLANT6		40 CFR 52.21 (c)&(d) R336.1201(3)	Formatted: Left
3. Hexavalent chromium content of	Not more than 11 ppmw	Average of all samples taken, not to exceed three samples per	EULEVYPLANT6	SC. V. 1	R 336.1225	Formatted: Numbered + Level: 1 + Numbering Style: 1, 2, 3, + Start at: 2 + Alignment: Left + Aligned at: 0" + Indent at: 0.25"
raw materials (slag) processed		month, a				 Formatted: Superscript

The permittee is not required to sample more than one time, as required by SC V.1. However, in the event the permittee takes more than one sample, only three samples may be taken in any month.

Formatted: Numbered + Level: 2 + Numbering Style: a, b, c, ... + Start at: 1 + Alignment: Left + Aligned at: 1" + Tab after: 1.25" + Indent at: 1.25"

III. PROCESS/OPERATIONAL RESTRICTION(S)

- 1. The permittee shall maintain a minimum moisture content of 1.5 percent by weight in the raw materials <u>less</u> than three quarters of an inch in diameter and finished product less than three quarters of an inch in diameter and crushed stone². (40 CFR 52.21(c)&(d)) (R 336.1201(3))
- 2. The permittee shall not operate the slag processing plant unless the adjustable stacker height mechanisms and water spray systems are installed, operated, and maintained to minimize fugitive dust emissions on crushers, screens, conveyors, and at all exit points in order to meet the visible emissions and fugitive dust limits in SC.1.

 [40 CFR 52.21(c)&(d)]²—(R 336.1201(3))
- The permittee shall not crush and screen asbestos tailings or asbestos containing materials, as defined by the National Emission Standards for Hazardous Air Pollutants (40 CFR, 61.143) regulations, in the crushing plant². (40 CFR 52.21(c)&(d))(R 336.1201(3))
- The permittee shall not operate the slag processing plant unless the program for continuous fugitive dust emissions control for the plant has been implemented and maintained². (R 336.1201(3), R 336.1372, R336.1901)

IV. DESIGN/EQUIPMENT PARAMETER(S)

NΑ

V. TESTING/SAMPLING

Records shall be maintained on file for a period of five years. (R 336.120113(3))(b)(ii))

1. The permittee shall verify the hexavalent chromium content of the raw materials (slag) used in EULEVYPLANT6 using method SW-846 7199 or another method acceptable to the AQD District Supervisor that is capable of accurately determining the hexavalent chromium content of the material being tested. The permittee must submit the test results to the AQD District Supervisor within 45 days of sample collection. (R 336.1225) NA NA

Formatted: Font: Bold

Formatted: Font: Bold

See Appendix 5

ROP No: MI-ROP-B4243-2016 Expiration Date: January 29, 2021 PTI No: MI-PTI-B4243-2016

VI. MONITORING/RECORDKEEPING

Records shall be maintained on file for a period of five years. (R 336.1213(3)(b)(ii))

The permittee shall monitor and record the daily tonnage of material throughput². The permittee shall keep all records on file at the facility and make them available to the Department upon request. 40 CFR 52.21(c)&((d)) (R 336.1201(3))

Formatted: Font: Bold

The permittee shall monitor and record the daily hours of operation of the slag processing plant[†]. The permittee shall keep all records on file at the facility and make them available to the Department upon request. 40 CFR 52.21(c)&(d),-(R 336.1901)

Formatted: Font: Bold

- The permittee shall monitor and record the total material throughput of the slag processing plant on a monthly and 12-month rolling time period as determined at the end of each calendar month. (40 CFR 52.21(c)&(d) (R336.1213(3))
- 4. The permittee shall calculate and maintain records of the PM and PM10 hourly emissions based on the daily operating hours and daily throughput and appropriate AP42 emission factors or other factors agreed upon by the appropriate AQD Detroit Supervisor. The permittee shall keep all records on file at the facility and make them available to the Department upon request. (40 CFR 52.21(c)&(d)) -(R 336.1213(3))

Formatted: Font: Bold

The permittee shall keep, in a satisfactory manner, calculations determining the monthly and 12-month rolling time period mass emissions of PM and PM₁₀ as determined at the end of each calendar month. The permittee shall keep all records on file at the facility and make them available to the Department upon request. (40 CFR 52.21(c)&(d))
 (R 336.1213(3))

Formatted: Font: Bold

- The permittee shall keep records as specified in the fugitive dust control program and as required under Consent Order SIP 18-1993, (Revised 9/9/94), Exhibit A, Addendum and Appendix 4 of this permit². The permittee shall keep all records on file at the facility and make them available to the Department upon request. (40 CFR 52.21(c)&(d)) (R 336.1201(3))
- 7. The permittee shall perform a Method 9 certified visible emission observation of the feeder.grizzly feeder, screens, crusher, or of the conveyor system at least once every two calendar weeks for a minimum of 15 minutes during representative operations. The permittee shall initiate corrective action upon observation of visible emissions in excess of the applicable visible emission limitation and shall keep a written or electronic record of each required observation and corrective action taken.—The permittee shall keep all records on file at the facility and make them available to the Department upon request. (40 CFR 52.21(c)&(d)) -(R 336.1213(3))
- 8. The permittee shall perform a Method 9D certified visible emission observation of loading activities from a finished product storage pile into a truck at least once every two calendar weeks for a minimum of 15 minutes when the loading process is operating. The permittee shall initiate corrective action upon observation of visible emissions in excess of the applicable visible emission limitation and shall keep a written or electronic record of each required observation and corrective action taken.- The permittee shall keep all records on file at the facility and make them available to the Department upon request. (40 CFR 52.21(c)&(d)) (R 336.1213(3))
- 9. The permittee shall conduct periodic inspections for the purpose of determining the operational condition of the adjustable stacker height mechanisms__and_water spray systems__on_crushers, screens, conveyors, and theincluding bridge conveyor side shields (from both sides of the river), and all exit points, and if necessary, identify the reasons for malfunction or failure. These inspections shall be conducted immediately after observing visible emissions in excess of the visible emission limit, but not less frequently than at least once a month and the permittee shall keep a written or electronic record of each inspection and corrective action taken if any. The permittee shall keep all records on file at the facility and make them available to the Department upon request. (40 CFR 52.21(c)&(d)) (R-336.1213(3))

ROP No: MI-ROP-B4243-2016 Expiration Date: January 29, 2021 PTI No: MI-PTI-B4243-2016

10. Permittee shall sample each finished product storage pile to determine the minimum moisture content by weight on a weekly basis. The sampling procedure, averaging period for determining the moisture content of each finished product, and corrective actions that will be taken if the moisture content is below the required minimum, shall be submitted to the AQD for review and approval. Records of minimum moisture content sampling and corrective actions taken, if any, shall be maintained. After six weekly samples, the permittee may petition to the Department to reduce the sampling frequency to monthly. This petition must be submitted in writing and approved by the appropriate AQD District Supervisor. (40 CFR 52.21(c)&(d))(R336.1213(3)).

40. 11. The permittee shall keep in a satisfactory manner, records of the hexavalent chromium content of each raw material sample used in EULEVYPLANT6. The permittee shall keep records on file at the facility and make them available to the Department upon request. (R336.1225)

Formatted: Font: Not Bold

Formatted: List Paragraph, No bullets or numbering

Formatted: Indent: Left: 0.25", No bullets or numbering

Formatted: Font: Bold

See Appendix 4

VII. REPORTING

- 1. Prompt reporting of deviations pursuant to General Conditions 21 and 22 of Part A. (R 336.1213(3)(c)(ii))
- 22. Semiannual reporting of monitoring and deviations pursuant to General Condition 23 of Part A. The report shall be postmarked or received by the appropriate AQD District Office by May 15 for reporting period July 1 to December 31 and November 15 for reporting period January 1 to June 30. (R 336.1213(3)(c)(i))
- 3. Annual certification of compliance pursuant to General Conditions 19 and 20 of Part A. The report shall-be postmarked or received by the appropriate AQD District Office by May 15 for the previous calendar year.

 (R 336.1213(4)(c))

See Appendix 8

VIII. STACK/VENT RESTRICTION(S)

The exhaust gases from the stacks listed in the table below shall be discharged unobstructed vertically upwards to the ambient air unless otherwise noted:

Stack & Vent ID	Maximum Exhaust Dimensions (inches)	Minimum Height Above Ground (feet)	Underlying Applicable Requirements
NA	NA	NA	NA

IX. OTHER REQUIREMENT(S)

1. The permittee shall label the EULEVYPLANT6 equipment according to a method acceptable to the AQD District Supervisor. Within seven days of completing the labeling, the permittee shall notify the AQD District Supervisor, in writing, as to the date the labeling was completed. (R336.1201)

NΑ

Footnotes:

¹This condition is state only enforceable and was established pursuant to Rule 201(1)(b).

²This condition is federally enforceable and was established pursuant to Rule 201(1)(a).

Formatted: Indent: Left: 0", First line: 0"

Formatted: No bullets or numbering

Formatted: Font: Bold

EUCONVEYORSYSTEM EMISSION UNIT CONDITIONS

DESCRIPTION

Five conveyors, located downstream of the Deister Screen (EUDEISTERSCREEN), designed to transfer slag and related materials to finished product stockpiles. Additional conveyors located downstream of the Deister Screen are not part of this emission unit.

Flexible Group ID: NA

POLLUTION CONTROL EQUIPMENT: Water sprays

I. EMISSION LIMIT(S)

Pollutant	Limit	Time Period/ Operating Scenario	Equipment	Monitoring/ Testing Method	Underlying Applicable Requirements
Visible emissions	10% opacity ²	6-Minute Average	EUCONVEYORSYSTEM	SC VI.4&6	R336.1301(1)(c)

II. MATERIAL LIMIT(S)

Material	Limit	Time Period/ Operating Scenario	Equipment	Monitoring/ Testing Method	Underlying Applicable Requirements
Material conveyed	250 tons per hour ²	Calendar day average	EUCONVEYORSYSTEM	SC VI.1&2	R336.1201(3)
Material conveyed	492,800 tons per year ²	Calendar year	EUCONVEYORSYSTEM	SC VI.3	R336.1201(3)

III. PROCESS/OPERATIONAL RESTRICTION(S)

- The permittee shall not operate the conveyor system unless the water spray systems are installed, maintained, and operated to minimize fugitive dust emissions on conveyors². (R 336.1301, R 336.1901)
- 2. The permittee shall not operate the conveyor system unless the program for continuous fugitive dust emissions control for all plant roadways, the plant yard, all material storage piles, and all material handling operations has been implemented and is maintained². (R 336.1372, R 336.1901)
- The permittee shall not process any asbestos tailing or waste materials containing asbestos in the conveyor system pursuant to the National Emission Standards for Hazardous Air Pollutants, 40 CFR Part 61, Subpart M¹. (R 336.1224, R 336.1225, R 336.1901)

IV. DESIGN/EQUIPMENT PARAMETER(S)

NA

V. TESTING/SAMPLING

Records shall be maintained on file for a period of five years. (R 336.1213(3)(b)(ii))

NΑ

See Appendix 5

VI. MONITORING/RECORDKEEPING

Records shall be maintained on file for a period of five years. (R 336.1213(3)(b)(ii))

- 1. The permittee shall monitor and record the daily tonnage of material conveyed2. (R 336.1201(3))
- 2. The permittee shall monitor and record the daily hours of operation of the conveyor system1. (R 336.1901)
- 3. The permittee shall monitor and record the total material throughput of the conveyor system on a monthly and 12-month rolling time period as determined at the end of each calendar month. (R 336.1213(3))
- 4. The permittee shall perform a Method 9 certified visible emission observation of a representative operating conveyor, including the transfer/drop points of the conveyor system at least once every two calendar weeks for a minimum of 15 minutes during conveying operations. The permittee shall initiate corrective action upon observation of visible emissions in excess of the applicable visible emission limitation and shall keep a written or electronic record of each required observation and corrective action taken. (R 336.1213(3))
- The permittee shall keep records as specified in the fugitive dust control program and as required under Consent Order SIP 18-1993, (Revised 9/9/94), Exhibit A, Addendum and Appendix 4 of this permit². (R 336.1213(3))
- 6. The permittee shall conduct periodic inspections for the purpose of determining the operational condition of the water spray systems on conveyors, and if necessary, the reasons for malfunction or failure. These inspections shall be conducted immediately after observing visible emissions in excess of the visible emission limit, but not less frequently than at least once a month and the permittee shall keep a written or electronic record of each inspection and corrective action taken if any. (R 336.1213(3))

VII. REPORTING

- 1. Prompt reporting of deviations pursuant to General Conditions 21 and 22 of Part A. (R 336.1213(3)(c)(ii))
- 2. Semiannual reporting of monitoring and deviations pursuant to General Condition 23 of Part A. The report shall be postmarked or received by the appropriate AQD District Office by May 15 for reporting period July 1 to December 31 and November 15 for reporting period January 1 to June 30. (R 336.1213(3)(c)(i))
- 3. Annual certification of compliance pursuant to General Conditions 19 and 20 of Part A. The report shall be postmarked or received by the appropriate AQD District Office by May 15 for the previous calendar year. (R 336.1213(4)(c))

See Appendix 8

VIII. STACK/VENT RESTRICTION(S)

The exhaust gases from the stacks listed in the table below shall be discharged unobstructed vertically upwards to the ambient air unless otherwise noted:

ROP No: MI-ROP-B4243-2016 Expiration Date: January 29, 2021 PTI No: MI-PTI-B4243-2016

Stack & Vent ID	Maximum Exhaust Dimensions (inches)	Minimum Height Above Ground (feet)	Underlying Applicable Requirements
NA	NA	NA	NA

IX. OTHER REQUIREMENT(S)

NA

<u>Footnotes:</u> ¹This condition is state only enforceable and was established pursuant to Rule 201(1)(b).

²This condition is federally enforceable and was established pursuant to Rule 201(1)(a).

ROP No: MI-ROP-B4243-2016 Expiration Date: January 29, 2021 PTI No: MI-PTI-B4243-2016

EUDEISTERSCREEN EMISSION UNIT CONDITIONS

DESCRIPTION

A 350 Ton Per Hour Deister Screen designed to separate slag and related materials into various finished product sizes. This emission unit includes nine conveyors and threefour knuckle conveyors. All but two conveyors are located downstream of the screen.

Flexible Group ID: NA

POLLUTION CONTROL EQUIPMENT: Equipped with wWater spray and adjustable stacker mechanism for air pollution control.s

I. EMISSION LIMIT(S)

Pollutant	Limit	Time Period/ Operating Scenario	Equipment	Monitoring/ Testing Method	Underlying Applicable Requirements
Visible emissions	10% opacity ²	6-Minute Average	EUDEISTERSCREEN	SC VI.4&5	R336.1301(1)(c)

II. MATERIAL LIMIT(S)

Material	Limit	Time Period/ Operating Scenario	Equipment	Monitoring/ Testing Method	Underlying Applicable Requirements
Material throughput	350 tons per hour ²	Hourly	EUDEISTERSCREEN	SC VI.1&2	R336.1 <u>301</u> 2 01(3)
2. Material throughput	616,000 tons per year ²	Based on a 12 month rolling time period as determined at the end of each calendar month	EUDEISTERSCREEN	SC VI.3	R336.120 <u>5</u> 1(3)

III. PROCESS/OPERATIONAL RESTRICTION(S)

1. Materials shall be wetted with water sprays to minimize the fugitive emissions prior to entering the screening operations of EUDEISTERSCREEN. <u>(R336.1301(1)(c))</u> The permittee shall set and maintain the opacity sensor at a visible emission rate of five percent opacity². (R 336.1201(3))

Formatted: Font: Bold

Formatted: Font: Bold

IV. DESIGN/EQUIPMENT PARAMETER(S)

1. The permittee shall equip and maintain EUDEISTERSCREEN with water sprays for fugitive dust control. (R336.1205, R336.1301(1)(c)) NA

V. TESTING/SAMPLING

Records shall be maintained on file for a period of five years. (R 336.1213(3)(b)(ii))

NΑ

Page 25 of 45

Formatted: Font: Bold

VI. MONITORING/RECORDKEEPING

Records shall be maintained on file for a period of five years. (R 336.1201(3)) 13(3)(b)(ii))

 The permittee shall monitor and record the hourly tonnage of material throughput for EUDEISTERSCREEN. (R 336.1205, R 336.1301) 13(3))

 The permittee shall monitor and record the daily hours of operation of <u>EUDEISTERSCREENthe Deister screen</u> system. (R 336.1301243(3))

- The permittee shall monitor and record the total material throughput of <u>EUDEISTERSCREEN</u> the <u>Deister</u> screen system on a monthly and 12-month rolling time period as determined at the end of each calendar month. (R 336.120513(3))
- 4. The permittee shall perform a Method 9 certified visible emission observation of a representative operating conveyor of <u>EUDEISTERSCREENthe Deister screen system</u> at least once every two calendar weeks for a minimum of 15 minutes during screening operation. The permittee shall initiate corrective action upon observation of visible emissions in excess of the applicable visible emission limitation <u>in SCI.1</u> and shall keep a written or electronic record of each required observation and corrective action taken. (R 336.1205, R 336.130113(3))
- 5. The permittee shall activate the water sprays if visible emissions are observed during the regular non-certified visible emissions observations that are required to occur at least 5 days per week during representative operations, excluding non-operating days, during March through October. If the sensor reads above 5% opacity, the water sprays shall be actuated. The pPermittee shall keep a record of corrective actions taken, if other than water sprays. (R 336.1205, R 336.130113(3))

VII. REPORTING

- 1. Prompt reporting of deviations pursuant to General Conditions 21 and 22 of Part A. (R 336.1213(3)(c)(ii))
- Semiannual reporting of monitoring and deviations pursuant to General Condition 23 of Part A. The report shall be postmarked or received by the appropriate AQD District Office by May 15 for reporting period July 1 to December 31 and November 15 for reporting period January 1 to June 30. (R 336.1213(3)(c)(i))
- 3. Annual certification of compliance pursuant to General Conditions 19 and 20 of Part A. The report shall be postmarked or received by the appropriate AQD District Office by May 15 for the previous calendar year.

 (R 336.1213(4)(c))

See Appendix 8

VIII. STACK/VENT RESTRICTION(S)

The exhaust gases from the stacks listed in the table below shall be discharged unobstructed vertically upwards to the ambient air unless otherwise noted:

Stack & Vent ID	Maximum Exhaust Dimensions (inches)	Minimum Height Above Ground (feet)	Underlying Applicable Requirements
NA	NA	NA	NA

IX. OTHER REQUIREMENT(S)

NA

ROP No: MI-ROP-B4243-2016 Expiration Date: January 29, 2021 PTI No: MI-PTI-B4243-2016

Footnotes:

¹This condition is state only enforceable and was established pursuant to Rule 201(1)(b).

EUBOFSLAGPIT EMISSION UNIT CONDITIONS

DESCRIPTION

Basic Oxygen Furnace (BOF) slag pit with water spray system for fugitive dust emission control. Also includes a partial enclosure of the pot knocking station for emission control.

Flexible Group ID: NA

POLLUTION CONTROL EQUIPMENT: Water sprays

I. EMISSION LIMIT(S)

Pollutant	Limit	Time Period/ Operating Scenario	Equipment	Monitoring/ Testing Method	Underlying Applicable Requirements
1. Fugitive Dust	5% opacity ²	3-minute average ^{a,b}	Fugitive dust from any road, lot, storage pile, or material handling activity at a storage pile	SC VI.1,2&3	Act 451, Section 5524, Paragraph (2) and Section 5525, Paragraph (j)
2. Fugitive Dust	20% opacity ²	3-minute average ^a	Fugitive dust from any other source	SC VI.1,2&3	Act 451, Section 5524, Paragraph (2) and Section 5525, Paragraph (j)

^ain accordance with Test Method 9D at Act 451, Section 5525, Paragraph (j)

II. MATERIAL LIMIT(S)

Material	Limit	Time Period/ Operating Scenario		Monitoring/ Testing Method	Underlying Applicable Requirements
NA	NA	NA	NA	NA	NA

III. PROCESS/OPERATIONAL RESTRICTION(S)

1. The permittee shall quench the dumped slag with water sprays before digging. (Consent Order SIP 18-1993, (Revised 9/9/94), Exhibit A, Section 3.A)

²This condition is federally enforceable and was established pursuant to Rule 201(1)(a).

^b The provisions of this subsection shall not apply to storage pile material handling activities when wind speeds are in excess of 25 miles per hour (40.2 kilometers per hour).

ROP No: MI-ROP-B4243-2016 Expiration Date: January 29, 2021 PTI No: MI-PTI-B4243-2016

2. The permittee shall operate and maintain a partial enclosure with water misting at the pot knocking station 1 . (R336.1901)

IV. DESIGN/EQUIPMENT PARAMETER(S)

NA

V. TESTING/SAMPLING

Records shall be maintained on file for a period of five years. (R 336.1213(3)(b)(ii))

VI. MONITORING/RECORDKEEPING

Records shall be maintained on file for a period of five years. (R 336.1213(3)(b)(ii))

- 1. The permittee shall perform a Method 9D certified visible emission observation of slag dumping or digging operation at least once every calendar week for a minimum of 15 minutes during representative dumping or digging operations. Both operations shall be observed within a month. The permittee shall initiate corrective action upon observation of visible emissions in excess of the applicable visible emission limitation and shall keep a written or electronic record of each required observation and corrective action taken. (R 336.1213(3))
- 2. The permittee shall perform a Method 9D certified visible emission observation of the pot knocking station during representative pot knocking operations at least once every calendar week for a minimum of 15 minutes. The permittee shall initiate corrective action upon observation of visible emissions in excess of the applicable visible emission limitation and shall keep a written or electronic record of each required observation and corrective action taken. (R 336.1213(3))
- 3. The permittee shall conduct periodic inspections for the purpose of determining the operational condition of the water spray systems on the slag pit dumping areas and the pot knocking station, and if necessary record the reasons for malfunction or failure noted from the inspection. These inspections shall be conducted during scheduled outages or downtimes, and immediately after observing visible emissions, but not less frequently than at least once every calendar week and permittee shall keep a written or electronic record of each inspection and corrective action taken if any. (R 336.1213(3))

VII. REPORTING

- 1. Prompt reporting of deviations pursuant to General Conditions 21 and 22 of Part A. (R 336.1213(3)(c)(ii))
- Semiannual reporting of monitoring and deviations pursuant to General Condition 23 of Part A. The report shall be postmarked or received by the appropriate AQD District Office by May 15 for reporting period July 1 to December 31 and November 15 for reporting period January 1 to June 30. (R 336.1213(3)(c)(i))
- Annual certification of compliance pursuant to General Conditions 19 and 20 of Part A. The report shall be postmarked or received by the appropriate AQD District Office by May 15 for the previous calendar year.

(R 336.1213(4)(c))

See Appendix 8

VIII. STACK/VENT RESTRICTION(S)

The exhaust gases from the stacks listed in the table below shall be discharged unobstructed vertically upwards to the ambient air unless otherwise noted:

Stack & Vent ID	Maximum Exhaust Dimensions (inches)	Minimum Height Above Ground (feet)	Underlying Applicable Requirements
NA	NA	NA	NA

ROP No: MI-ROP-B4243-2016 Expiration Date: January 29, 2021 PTI No: MI-PTI-B4243-2016

IX. OTHER REQUIREMENT(S)

NA

 $\frac{\textbf{Footnotes:}}{^{1}\text{This condition is state only enforceable and was established pursuant to Rule 201(1)(b).}\\ ^{2}\text{This condition is federally enforceable and was established pursuant to Rule 201(1)(a).}$

ROP No: MI-ROP-B4243-2016 Expiration Date: January 29, 2021 PTI No: MI-PTI-B4243-2016

D. FLEXIBLE GROUP CONDITIONS

Part D outlines the terms and conditions that apply to more than one emission unit. The permittee is subject to the special conditions for each flexible group in addition to the General Conditions in Part A and any other terms and conditions contained in this ROP.

The permittee shall comply with all specific details in the special conditions and the underlying applicable requirements cited. If a specific condition type does not apply, NA (not applicable) has been used in the table. If there are no special conditions that apply to more than one emission unit, this section will be left blank.

FLEXIBLE GROUP SUMMARY TABLE

The descriptions provided below are for informational purposes and do not constitute enforceable conditions.

Flexible Group ID	Flexible Group Description	Associated ← Emission Unit IDs
FGCOLDCLEANERS	Cold cleaners that meet the applicable requirements of R336.1281(h).	EUCOLDCLEANERS
FGRULE290	New and existing emission units that meet R336.1290 exemption criteria.	EUDROPBALLCRANE, EUPROCESS#2, EUMATRANSCONVEY
FGRICEMACT	New and existing emission units that meet the R336.1285(g) exemption criteria and are subject to the RICE MACT.	EURICECRUSHER, EUFEEDERSTACKERGEN, EUFEEDERMAGSEPARATORGEN, EUSLAGCONVEYORGEN1, EUSLAGCONVEYORGEN2, EUSLAGSTACKERGEN, EUSLAGSCREENGEN, EUSLAGSCREENGEN, EULIGHTGENS

Formatted Table

FG-COLD CLEANERS FLEXIBLE GROUP CONDITIONS

DESCRIPTION

Any cold cleaner that is grandfathered or exempt from Rule 201 pursuant to Rule 278 and Rule 281(h) or Rule 285(r)(iv). Existing cold cleaners were placed into operation prior to July 1, 1979. New cold cleaners were placed into operation on or after July 1, 1979.

Emission Unit: EUCOLDCLEANERS

POLLUTION CONTROL EQUIPMENT: NA

I. EMISSION LIMIT(S)

NA

II. MATERIAL LIMIT(S)

 The permittee shall not use cleaning solvents containing more than five percent by weight of the following halogenated compounds: methylene chloride, perchloroethylene, trichloroethylene, 1,1,1-trichloroethane, carbon tetrachloride, chloroform, or any combination thereof. (R 336.1213(2))

III. PROCESS/OPERATIONAL RESTRICTION(S)

- Cleaned parts shall be drained for no less than 15 seconds or until dripping ceases. (R 336.1611(2)(b), R 336.1707(3)(b))
- The permittee shall perform routine maintenance on each cold cleaner as recommended by the manufacturer. (R 336.1213(3))

IV. DESIGN/EQUIPMENT PARAMETER(S)

- 1. The cold cleaner must meet one of the following design requirements:
 - a. The air/vapor interface of the cold cleaner is no more than ten square feet. (R 336.1281(h))
 - b. The cold cleaner is used for cleaning metal parts and the emissions are released to the general in-plant environment. (R 336.1285(r)(iv))
- 2. The cold cleaner shall be equipped with a device for draining cleaned parts.

(R 336.1611(2)(b), R 336.1707(3)(b))

- All new and existing cold cleaners shall be equipped with a cover and the cover shall be closed whenever parts
 are not being handled in the cold cleaner. (R 336.1611(2)(a), R 336.1707(3)(a))
- 4. The cover of a new cold cleaner shall be mechanically assisted if the Reid vapor pressure of the solvent is more than 0.3 psia or if the solvent is agitated or heated. (R 336.1707(3)(a))
- 5. If the Reid vapor pressure of any solvent used in a new cold cleaner is greater than 0.6 psia; or, if any solvent used in a new cold cleaner is heated above 120 degrees Fahrenheit, then the cold cleaner must comply with at least one of the following provisions:

a. The cold cleaner must be designed such that the ratio of the freeboard height to the width of the cleaner is equal to or greater than 0.7. (R 336.1707(2)(a))

- b. The solvent bath must be covered with water if the solvent is insoluble and has a specific gravity of more than 1.0. (R 336.1707(2)(b))
- c. The cold cleaner must be controlled by a carbon adsorption system, condensation system, or other method of equivalent control approved by the AQD. (R 336.1707(2)(c))

V. TESTING/SAMPLING

NA

VI. MONITORING/RECORDKEEPING

Records shall be maintained on file for a period of five years. (R 336.1213(3)(b)(ii))

- 1. For each new cold cleaner in which the solvent is heated, the solvent temperature shall be monitored and recorded at least once each calendar week during routine operating conditions. (R 336.1213(3))
- 2. The permittee shall maintain the following information on file for each cold cleaner: (R 336.1213(3))
 - a. A serial number, model number, or other unique identifier for each cold cleaner.
 - b. The date the unit was installed, manufactured or that it commenced operation.
 - c. The air/vapor interface area for any unit claimed to be exempt under Rule 281(h).
 - d. The applicable Rule 201 exemption.
 - e. The Reid vapor pressure of each solvent used.
 - f. If applicable, the option chosen to comply with Rule 707(2).
- The permittee shall maintain written operating procedures for each cold cleaner. These written procedures shall be posted in an accessible, conspicuous location near each cold cleaner. (R 336.1611(3), R 336.1707(4))
- 4. As noted in Rule 611(2)(c) and Rule 707(3)(c), if applicable, an initial demonstration that the waste solvent is a safety hazard shall be made prior to storage in non-closed containers. If the waste solvent is a safety hazard and is stored in non-closed containers, verification that the waste solvent is disposed of so that not more than 20 percent, by weight, is allowed to evaporate into the atmosphere shall be made on a monthly basis. (R 336.1213(3), R 336.1611(2)(c), R 336.1707(3)(c))

VII. REPORTING

- 1. Prompt reporting of deviations pursuant to General Conditions 21 and 22 of Part A. (R 336.1213(3)(c)(ii))
- 2. Semiannual reporting of monitoring and deviations pursuant to General Condition 23 of Part A. The report shall be postmarked or received by the appropriate AQD District Office by March 15 for reporting period July 1 to December 31 and September 15 for reporting period January 1 to June 30. (R 336.1213(3)(c)(i))
- 3. Annual certification of compliance pursuant to General Conditions 19 and 20 of Part A. The report shall be postmarked or received by the appropriate AQD District Office by March 15 for the previous calendar year. (R 336.1213(4)(c))

See Appendix 8

ROP No: MI-ROP-B4243-2016 Expiration Date: January 29, 2021 PTI No: MI-PTI-B4243-2016

VIII. STACK/VENT RESTRICTION(S)

 $\mathsf{N}\mathsf{A}$

IX. OTHER REQUIREMENT(S)

NA

ROP No: MI-ROP-B4243-2016 Expiration Date: January 29, 2021 PTI No: MI-PTI-B4243-2016

FG-RULE 290 FLEXIBLE GROUP CONDITIONS

DESCRIPTION

Any emission unit that emits air contaminants and is exempt from the requirements of Rule 201 pursuant to Rules 278 and 290.

Emission Units: EUDROPBALLCRANE, EUPROCESS#2, EUMATRANSCONVEY

POLLUTION CONTROL EQUIPMENT: NA

I. EMISSION LIMIT(S)

- Each emission unit that emits only noncarcinogenic volatile organic compounds or noncarcinogenic materials which are listed in Rule 122(f) as not contributing appreciably to the formation of ozone if the total uncontrolled or controlled emissions of air contaminants are not more than 1,000 or 500 pounds per month, respectively. (R 336.1290(a)(i))
- 2. Each emission unit that the total uncontrolled or controlled emissions of air contaminants are not more than 1,000 or 500 pounds per month, respectively, and all the following criteria listed below are met: (R 336.1290(a)(ii))
 - a. For noncarcinogenic air contaminants, excluding noncarcinogenic volatile organic compounds and noncarcinogenic materials which are listed in Rule 122(f) as not contributing appreciably to the formation of ozone, with initial threshold screening levels greater than or equal to 2.0 micrograms per cubic meter, the uncontrolled or controlled emissions shall not exceed 1,000 or 500 pounds per month, respectively. (R 336.1290(a)(ii)(A))
 - b. For noncarcinogenic air contaminants, excluding noncarcinogenic volatile organic compounds and noncarcinogenic materials which are listed in Rule 122(f) as not contributing appreciably to the formation of ozone, with initial threshold screening levels greater than or equal to 0.04 microgram per cubic meter and less than 2.0 micrograms per cubic meter, the uncontrolled or controlled emissions shall not exceed 20 or 10 pounds per month, respectively. (R 336.1290(a)(ii)(B))
 - c. For carcinogenic air contaminants with initial risk screening levels greater than or equal to 0.04 microgram per cubic meter, the uncontrolled or controlled emissions shall not exceed 20 or 10 pounds per month, respectively. (R 336.1290(a)(ii)(C))
 - d. The emission unit shall not emit any air contaminants, excluding non-carcinogenic volatile organic compounds and noncarcinogenic materials which are listed in Rule 122(f) as not contributing appreciably to the formation of ozone, with an initial threshold screening level or initial risk screening level less than 0.04 microgram per cubic meter. (R 336.1290(a)(ii)(D))
- 3. Each emission unit that emits only noncarcinogenic particulate air contaminants and other air contaminants that are exempted under Rule 290(a)(i) and/or Rule 290(a)(ii), if all of the following provisions are met: (R 336.1290(a)(iii))
 - a. The particulate emissions are controlled by an appropriately designed and operated fabric filter collector or an equivalent control system which is designed to control particulate matter to a concentration of less than

Edw.C. Levy Co. Plant 6

ROP No: MI-ROP-B4243-2016 Expiration Date: January 29, 2021 PTI No: MI-PTI-B4243-2016

or equal to 0.01 pound of particulate per 1,000 pounds of exhaust gases and which does not have an exhaust gas flow rate more than 30,000 actual cubic feet per minute. (R 336.1290(a)(iii)(A))

- b. The visible emissions from the emission unit are not more than five percent opacity in accordance with the methods contained in Rule 303. (R 336.1290(a)(iii)(B))
- The initial threshold screening level for each particulate air contaminant, excluding nuisance particulate, is more than 2.0 micrograms per cubic meter. (R 336.1290(a)(iii)(C))

II. MATERIAL LIMIT(S)

NA

III. PROCESS/OPERATIONAL RESTRICTION(S)

1. The provisions of Rule 290 apply to each emission unit that is operating pursuant to Rule 290. (R 336.1290)

IV. DESIGN/EQUIPMENT PARAMETER(S)

NA

V. TESTING/SAMPLING

NA

VI. MONITORING/RECORDKEEPING

Records shall be maintained on file for a period of five years. (R 336.1213(3)(b)(ii))

- The permittee shall maintain records of the following information for each emission unit for each calendar month using the methods outlined in the DEQ, AQD Rule 290, Permit to Install Exemption Record form (EQP 3558) or in a format that is acceptable to the AQD District Supervisor. (R 336.1213(3))
 - a. Records identifying each air contaminant that is emitted. (R 336.1213(3))
 - b. Records identifying if each air contaminant is controlled or uncontrolled. (R 336.1213(3))
 - c. Records identifying if each air contaminant is either carcinogenic or non-carcinogenic. (R 336.1213(3))
 - d. Records identifying the ITSL and IRSL, if established, of each air contaminant that is being emitted under the provisions of Rules 290(a)(ii) and (iii). (R 336.1213(3))
 - e. Material use and calculations identifying the quality, nature, and quantity of the air contaminant emissions in sufficient detail to demonstrate that the actual emissions of the emission unit meet the emission limits outlined in this table and Rule 290. (R 336.1213(3), R 336.1290(c))
- 2. The permittee shall maintain an inventory of each emission unit that is exempt pursuant to Rule 290. This inventory shall include the following information. (R 336.1213(3))
 - a. The permittee shall maintain a written description of each emission unit as it is maintained and operated throughout the life of the emission unit. (R 336.1290(b), R 336.1213(3))
 - b. For each emission unit that emits noncarcinogenic particulate air contaminants pursuant to Rule 290(a)(iii), the permittee shall maintain a written description of the control device, including the designed control efficiency and the designed exhaust gas flow rate. (R 336.1213(3))

Edw.C. Levy Co. Plant 6

ROP No: MI-ROP-B4243-2016 Expiration Date: January 29, 2021 PTI No: MI-PTI-B4243-2016

3. For each emission unit that emits noncarcinogenic particulate air contaminants pursuant to Rule 290(a)(iii), the permittee shall perform a monthly visible emission observation of each stack or vent during routine operating conditions. This observation need not be performed using Method 9. The permittee shall keep a written record of the results of each observation. (R 336.1213(3))

See Appendix 4

VII. REPORTING

- 1. Prompt reporting of deviations pursuant to General Conditions 21 and 22 of Part A. (R 336.1213(3)(c)(ii))
- Semiannual reporting of monitoring and deviations pursuant to General Condition 23 of Part A. The report shall be postmarked or received by the appropriate AQD District Office by March 15 for reporting period July 1 to December 31 and September 15 for reporting period January 1 to June 30. (R 336.1213(3)(c)(i))
- 3. Annual certification of compliance pursuant to General Conditions 19 and 20 of Part A. The report shall be postmarked or received by the appropriate AQD District Office by March 15 for the previous calendar year. (R 336.1213(4)(c))

See Appendix 8

VIII. STACK/VENT RESTRICTION(S)

NA

IX. OTHER REQUIREMENT(S)

NA

ROP No: MI-ROP-B4243-2016 Expiration Date: January 29, 2021 PTI No: MI-PTI-B4243-2016

FGRICEMACT FLEXIBLE GROUP CONDITIONS

DESCRIPTION

Each existing or each new non-emergency, stationary, reciprocating internal combustion engine (RICE) equal to or less than 300 hp as identified within 40 CFR Part 63 Subpart ZZZZ, 63.6590(a)(1)(ii) or 63.6590(a)(2)(ii) at a major source, that is exempt from the requirements of Rule 201 pursuant to Rule 285(g).

Emission Units: EURICECRUSHER, EUFEEDERSTACKERGEN, EUFEEDERMAGSEPARATORGEN, EUSLAGCONVEYORGEN1, EUSLAGCONVEYORGEN2, EUSLAGSTACKERGEN, EUSLAGSCREENGEN EULIGHTGENS

POLLUTION CONTROL EQUIPMENT

<u>NA</u>

I. EMISSION LIMIT(S)

- New stationary CI ICE model years 2007 and later with a displacement of less than 30 liters per cylinder must comply with emission standards for new CI engines per 40 CFR 60.4201. (40 CFR 60.4204(b))
- 2. New stationary CLICE, model years 2007 and later, engines with maximum engine power less than or equal to 2,237 kilowatt (3,000 hp) and a displacement of less than 10 liters per cylinder must comply with emission standards for new non-road Cl engines. (40 CFR 60.4201(a))
- The permittee shall not emit more than 120 parts per million by volume SO2 at 50% excess air. This applies individually to each emission unit of FGRICEMACT. (R 336.1401(1), Michigan State Implementation Plan)

II. MATERIAL LIMIT(S)

Owners and operators of new stationary CI ICE subject to this subpart with a displacement of less than 30 liters
per cylinder that use diesel fuel must use diesel fuel that meets the requirements of 40 CFR 80.510(b) for
nonroad diesel fuel, except that any existing diesel fuel purchased (or otherwise obtained) prior to October 1,
2010, may be used until depleted. (40 CFR 60.4207(b))

III. PROCESS/OPERATIONAL RESTRICTION(S)

- For new stationary RICE, the permittee must meet the requirements of 40 CFR Part 63 Subpart ZZZZ by
 meeting the requirements of 40 CFR Part 60, Subpart IIII, for compression ignition engines. (40 CFR
 63.6590(c)
- For new stationary RICE, the permittee must operate and maintain the stationary CI ICE and control device
 according to the manufacturer's emission-related written instructions, change only those emission-related
 settings that are permitted by the manufacturer; and meet the requirements of 40 CFR parts 89, 94 and/or
 1068, as applicable. (40 CFR 60.4211)
- 3. For existing stationary RICE, the permittee must operate and maintain any affected source, including associated air pollution control equipment and monitoring equipment, in a manner consistent with safety and good air pollution control practices for minimizing emissions. (40 CFR 63.6605(b))
- 4. For existing stationary RICE, the permittee must operate and maintain the existing stationary RICE according to the manufacturer's emission-related operation and maintenance instructions; or develop and follow maintenance plan for existing stationary RICE which must provide to the extent practicable for the

Edw.C. Levy Co. Plant 6

ROP No: MI-ROP-B4243-2016 Expiration Date: January 29, 2021 PTI No: MI-PTI-B4243-2016

maintenance and operation of the engine in a manner consistent with good air pollution control practice for minimizing emissions. (40 CFR 63.6625(e)(4), 40 CFR 63 Subpart ZZZZ Table 6, Item 9).

- 5. For operation of an existing stationary RICE, comply with the requirements in 40 CFR 63.6603 and Table 2c:
 - a. Change oil and filter every 1,000 hours of operation or annually, whichever comes first;1
 - Inspect air cleaner every 1,000 hours of operation or annually, whichever comes first, and replace as necessary;
 - c. Inspect all hoses and belts every 500 hours of operation or annually, whichever comes first, and replace as necessary.
 - d. During periods of startup, minimize the engine's time spent at idle and minimize the engine's startup time at startup to a period needed for appropriate and safe loading of the engine, not to exceed 30 minutes, after which time the non-startup emission limitations apply. (40 CFR 63.6625(h))

IV. DESIGN/EQUIPMENT PARAMETER(S)

<u>NA</u>

V. TESTING/SAMPLING

Records shall be maintained on file for a period of five years. (R 336.1213(3)(b)(ii))

NA

See Appendix 5

VI. MONITORING/RECORDKEEPING

Records shall be maintained on file for a period of five years. (R 336.1213(3)(b)(ii))

- The permittee shall keep records for existing stationary RICE as required per 40 CFR 63.6655 (except 63.6655(c) and (f)). (40 CFR 63.6655)
- The permittee shall maintain, at a minimum, the following records for existing stationary RICE by the applicable compliance date:
 - a. A copy of each notification and report that is submitted to comply with 40 CFR Part 63, Subpart ZZZZ and the documentation supporting each notification and report. (40 CFR 63.6655(a)(1))
 - <u>b. Records of the occurrence and duration of each malfunction of operation (i.e., process equipment) or the air pollution control and monitoring equipment.</u> (40 CFR 63.6655(a)(2))
 - <u>c. Records of all required maintenance performed on the air pollution control and monitoring equipment.</u>
 (40 CFR 63.6655(a)(4))
 - d. Records of actions taken during periods of malfunction to minimize emissions in accordance with 40
 CFR 63.6605(b), including corrective actions to restore malfunctioning process and air pollution control and monitoring equipment to its normal or usual manner of operation. (40 CFR 63.6655(a)(5))
- 3. The permittee shall keep records for existing stationary RICE as required to show continuous compliance with each emission or operating limit that applies. (40 CFR 63 6655(d))
- each emission or operating limit that applies. (40 CFR 63.6655(d))

 4. The permittee shall keep records for existing stationary RICE of the maintenance conducted on the existing stationary RICE in order to demonstrate that the permittee operated and maintained the stationary RICE and after-treatment control device (if any) according to the permittee's maintenance plan. (40 CFR 63.6655(e))

VII. REPORTING

- 1. For existing stationary RICE, report each instance an operating limitation was not met per Table 2c. These instances are deviations from the emission and operating limitations and must be reported according to the requirements in §63.6650. (40 CFR 63.6640(b))
- 2. Prompt reporting of deviations pursuant to General Conditions 21 and 22 of Part A. (R 336.1213(3)(c)(ii))

Edw.C. Levy Co. Plant 6

ROP No: MI-ROP-B4243-2016 Expiration Date: January 29, 2021 PTI No: MI-PTI-B4243-2016

- 3. Semiannual reporting of monitoring and deviations pursuant to General Condition 23 of Part A. The report shall be postmarked or received by the appropriate AQD District Office by March 15 for reporting period July 1 to December 31 and September 15 for reporting period January 1 to June 30. (R 336.1213(3)(c)(i))
- 4. Annual certification of compliance pursuant to General Conditions 19 and 20 of Part A. The report shall be postmarked or received by the appropriate AQD District Office by March 15 for the previous calendar year. (R 336.1213(4)(c))

See Appendix 8

VIII. STACK/VENT RESTRICTION(S)

The exhaust gases from the stacks listed in the table below shall be discharged unobstructed vertically upwards to the ambient air unless otherwise noted:

Stack & Vent ID	Maximum Exhaust Dimensions (inches)	Minimum Height Above Ground (feet)	<u>Underlying Applicable</u> <u>Requirements</u>
<u>NA</u>	NA	<u>NA</u>	<u>NA</u>

IX. OTHER REQUIREMENT(S)

NA

Footnotes:

¹This condition is state only enforceable and was established pursuant to Rule 201(1)(b).

²This condition is federally enforceable and was established pursuant to Rule 201(1)(a).

Edw.C. Levy Co. Plant 6 ROP No: MI-ROP-B4243-2016 Expiration Date: January 29, 2021 PTI No: MI-PTI-B4243-2016 Edw.C. Levy Co. Plant 6 ROP No: MI-ROP-B4243-2016 Expiration Date: January 29, 2021 PTI No: MI-PTI-B4243-2016

E. NON-APPLICABLE REQUIREMENTS

At the time of the ROP issuance, the AQD has determined that no non-applicable requirements have been identified for incorporation into the permit shield provision set forth in the General Conditions in Part A pursuant to Rule 213(6)(a)(ii).

ROP No: MI-ROP-B4243-2016 Expiration Date: January 29, 2021 PTI No: MI-PTI-B4243-2016

APPENDICES

Appendix 1. Abbreviations and Acronyms

	Common Acronyms		Pollutant / Measurement Abbreviations
AQD	Air Quality Division	acfm	Actual cubic feet per minute
BACT	Best Available Control Technology	BTU	British Thermal Unit
CAA	Clean Air Act	°C	Degrees Celsius
CAM	Compliance Assurance Monitoring	CO	Carbon Monoxide
CEM	Continuous Emission Monitoring	CO ₂ e	Carbon Dioxide Equivalent
CFR	Code of Federal Regulations	dscf	Dry standard cubic foot
COM	Continuous Opacity Monitoring	dscm	Dry standard cubic meter
Department/ department	Michigan Department of Environmental Quality	°F gr	Degrees Fahrenheit Grains
EU	Emission Unit	HAP	Hazardous Air Pollutant
FG	Flexible Group	Hg	Mercury
GACS	Gallons of Applied Coating Solids	hr	Hour
GC	General Condition	HP	Horsepower
GHGs	Greenhouse Gases	H ₂ S	Hydrogen Sulfide
HVLP	High Volume Low Pressure*	kW	Kilowatt
ID	Identification	lb	Pound
IRSL	Initial Risk Screening Level	m	Meter
ITSL	Initial Threshold Screening Level	mg	Milligram
LAER	Lowest Achievable Emission Rate	mm	Millimeter
MACT	Maximum Achievable Control Technology	MM	Million
MAERS	Michigan Air Emissions Reporting System	MW	Megawatts
MAP	Malfunction Abatement Plan	NMOC	Non-methane Organic Compounds
MDEQ	Michigan Department of Environmental Quality	NOx	Oxides of Nitrogen
MSDS	Material Safety Data Sheet	ng PM	Nanogram Particulate Matter
NA	Not Applicable	PM10	Particulate Matter equal to or less than 10
NAAQS	National Ambient Air Quality Standards		microns in diameter
NESHAP	National Emission Standard for Hazardous Air Pollutants	PM2.5	Particulate Matter equal to or less than 2.5 microns in diameter
NSPS	New Source Performance Standards	pph	Pounds per hour
NSR	New Source Review	ppm	Parts per million
PS	Performance Specification	ppmv	Parts per million by volume
PSD	Prevention of Significant Deterioration	ppmw	Parts per million by weight
PTE	Permanent Total Enclosure	psia	Pounds per square inch absolute
PTI	Permit to Install	psig	Pounds per square inch gauge
RACT	Reasonable Available Control Technology	scf	Standard cubic feet
ROP	Renewable Operating Permit	sec	Seconds
SC	Special Condition	SO ₂	Sulfur Dioxide
SCR	Selective Catalytic Reduction	TAC	Toxic Air Contaminant
SNCR	Selective Non-Catalytic Reduction	Temp	Temperature
SRN	State Registration Number	THC	Total Hydrocarbons
TEQ	Toxicity Equivalence Quotient	tpy	Tons per year
USEPA/EPA	United States Environmental Protection	μg	Microgram
	Agency	μm	Micrometer or Micron
VE	Visible Emissions	VOC	Volatile Organic Compounds
*FIN/IDI		yr	Year

^{*}For HVLP applicators, the pressure measured at the gun air cap shall not exceed 10 pounds per square inch gauge (psig).

Edw.C. Levy Co. Plant 6

ROP No: MI-ROP-B4243-2016 Expiration Date: January 29, 2021 PTI No: MI-PTI-B4243-2016

Appendix 2. Schedule of Compliance

The permittee certified in the ROP application that this stationary source is in compliance with all applicable requirements and the permittee shall continue to comply with all terms and conditions of this ROP. A Schedule of Compliance is not required. (R 336.1213(4)(a), R 336.1119(a)(ii))

Appendix 3. Monitoring Requirements

Specific monitoring requirement procedures, methods or specifications are detailed in Part A or the appropriate Source-Wide, Emission Unit and/or Flexible Group Special Conditions. Therefore, this appendix is not applicable.

Appendix 4. Recordkeeping

The permittee shall use the following approved formats and procedures for the recordkeeping requirements referenced in Part B / Source-Wide Conditions. Alternative formats must be approved by the AQD District Supervisor.

4.1 Required Records for Fugitive Dust Sources

- A. Unpaved Roads / Lots
 - Date of Treatment
 - 2. Control Measure Used
 - 3. Responsible Person's Initial
 - 4. Name of Product Applied
 - 5. Amount of Solution / Water Applied
 - 6. Dilution Ratio
 - 7. Road Segment / Lot Identification
- B. Paved Roads / Lots
 - 1. Date of Treatment
 - 2. Control Measure Used
 - Responsible Person's Initial
 - 4. Road Segment / Lot Identification
- C. Storage Piles / Material Handling
 - Date of Treatment
 - 2. Control Measure Used
 - 3. Responsible Person's Initial
 - 4. Dilution Ratio
 - 5. Amount of Dust Suppressant / Water Applied
 - 6. Identification of Pile / Material Handling Operation Treated
 - 7. Equipment Used
- D. Optional Records
 - 1. Precipitation
 - 2. Temperature
 - Wind Direction and Velocity

Appendix 5. Testing Procedures

There are no specific testing requirement plans or procedures for this ROP. Therefore, this appendix is not applicable.

Edw.C. Levy Co. Plant 6

ROP No: MI-ROP-B4243-2016 Expiration Date: January 29, 2021 PTI No: MI-PTI-B4243-2016

Appendix 6. Permits to Install

Source-Wide PTI No MI-PTI-B4243-2009 is being reissued as Source-Wide PTI No. MI-PTI-B4243-2016.

Appendix 7. Emission Calculations

There are no specific emission calculations to be used for this ROP. Therefore, this appendix is not applicable.

Appendix 8. Reporting

A. Annual, Semiannual, and Deviation Certification Reporting

The permittee shall use the MDEQ, AQD, Report Certification form (EQP 5736) and MDEQ, AQD, Deviation Report form (EQP 5737) for the annual, semiannual and deviation certification reporting referenced in the Reporting Section of the Source-Wide, Emission Unit and/or Flexible Group Special Conditions. Alternative formats must meet the provisions of Rule 213(4)(c) and Rule 213(3)(c)(i), respectively, and be approved by the AQD District Supervisor.

B. Other Reporting

Specific reporting requirement formats and procedures are detailed in Part A or the appropriate Source-Wide, Emission Unit and/or Flexible Group Special Conditions. Therefore, Part B of this appendix is not applicable.



RENEWABLE OPERATING PERMIT RENEWAL APPLICATION FORM

This information is required by Article II, Chapter 1, Part 55 (Air Pollution Control) of P.A. 451 of 1994, as amended, and the Federal Clean Air Act of 1990. Failure to obtain a permit required by Part 55 may result in penalties and/or imprisonment. Refer to instructions for additional information to complete the Renewable Operating Permit Renewal Application Form.

GENERAL INSTRUCTIONS

This application form should be submitted as part of an administratively complete application package for renewal of a Renewable Operating Permit (ROP). This application form consists of nine parts. Parts A – H must be completed for all applications and must also be completed for each section of a sectioned ROP. Answer all questions in all parts of the form unless directed otherwise. Detailed instructions for this application form can be found at http://michigan.gov/air (select the Permits Tab, "Renewable Operating Permits (ROP)/Title V", then "ROP Forms & Templates").

PART A: GENERAL INFORMATION

Enter information about the source, owner, contact person and the responsible official.

SRN SRN	SIC Code	NAICS Code	Existing ROP Numb		Section Number (if applicable)
B4243	3295	327992	MI-ROP-B4243-2016		
Source Name					
Edw. C. Levy	Co. Plant 6				
Street Address					
13800 Mellon	Street				
City		State	ZIP Code	County	
Detroit		MI	48209	Wayne	
Section/Town/Rai	nge (if address not a	available)			
Source Description	on				
					I screening and conveying
				II, known as Plant	6. All of the plant's operations are
entirely depen	dent on the coll	ocated steel mill for	their raw material.		
				appears in the exis	sting ROP. Identify any changes
on the mai	rked-up copy of	your existing ROP.			
OWNER INFO	RMATION				
Owner Name					Section Number (if applicable)
Edw. C. Levy	Co.				
Mailing address (check if same as	source address)			•
8800 Dix Ave.					
City		State	ZIP Code	County	Country
Detroit		MI	48209	Wayne	USA
		•	•	•	·
— Check h	ere if any inform	nation in this ROP r	enewal application i	s confidential. Cor	nfidential information should be
	•	al Information (Al-0		2 22	

For Assistance 1 of 22 www/michigan.gov/egle Contact: 800-662-9278

SRN: B4243	Section Number (if applicable):
------------	---------------------------------

PART A: GENERAL INFORMATION (continued)
At least one contact and responsible official must be identified. Additional contacts and responsible officials may be included if necessary.

CONTACT INFORMATION						
Contact 1 Name			Title			
Matt Perko			Environmental Engir	neer		
Company Name & Mailing address (8800 Dix Ave.	check if same as s	source address	s)			
City	State	ZIP Code	County	(Country	
Detroit	MI	48209	Wayne	l	JSA	
Phone number 313-820-4057		E-mail add	dress @edwclevy.net			
Contact 2 Name (optional)			Title			
Company Name & Mailing address (check if same as s	source address	5)			
City	State	ZIP Code	e County		Country	
Phone number	E-mail ad	E-mail address				
RESPONSIBLE OFFICIAL INF	ORMATION	1				
Responsible Official 1 Name J. Keith Walker II			Title General Operations	s Manager		
Company Name & Mailing address (\square 8800 Dix Ave.	check if same as s	source address	5)			
City	State	ZIP Code	e County		Country	
Detroit	MI	48209	Wayne		USA	
Phone number 260-417-6331	•	E-mail ackwalke	ddress r@edwclevy.net			
Responsible Official 2 Name (optional) Russell Burke			Title Director Steel Mill S	Services		
Company Name & Mailing address (☐ 8800 Dix Ave.	check if same as s	source address	5)			
City	State	ZIP Code	e County		Country	
Detroit	MI	48209	Wayne		USA	
Phone number 313-429-2601		E-mail ad rburke(ddress @edwclevy.net			
☐ Check here if an Al-001 Fo	orm is attached	I to provide	more information for	Part A. Enter A	Al-001 Form ID:	

SRN: B4243	Section Number (if applicable):
------------	---------------------------------

PART B: APPLICATION SUBMITTAL and CERTIFICATION by Responsible Official

Identify the items that are included as part of your administratively complete application in the checklist below. For your application to be complete, it must include information necessary to evaluate the source and to determine all applicable requirements. Answer the compliance statements as they pertain to all the applicable requirements to which the source is subject. The source's Responsible Official must sign and date this form.

Listi	Listing of ROP Application Contents. Check the box for the items included with your application.			
\boxtimes	Completed ROP Renewal Application Form (and any Al-001 Forms) (required)		Compliance Plan/Schedule of Compliance	
	Mark-up copy of existing ROP using official version from the AQD website (required)		Stack information	
	Copies of all Permit(s) to Install (PTIs) that have not been incorporated into existing ROP (required)		Acid Rain Permit Initial/Renewal Application	
\boxtimes	Criteria Pollutant/Hazardous Air Pollutant (HAP) Potential to Emit Calculations (COMBUSTION)		Cross-State Air Pollution Rule (CSAPR) Information	
\boxtimes	MAERS Forms (to report emissions not previously submitted)		Confidential Information	
	Copies of all Consent Order/Consent Judgments that have not been incorporated into existing ROP	\boxtimes	Paper copy of all documentation provided (required)	
	Compliance Assurance Monitoring (CAM) Plan	\boxtimes	Electronic documents provided (optional)	
\boxtimes	Other Plans (e.g., Malfunction Abatement, Fugitive Dust, Operation and Maintenance, etc.)		Other, explain:	
Com	pliance Statement			
existi	This source is in compliance with <u>all</u> of its applicable requirements, including those contained in the existing ROP, Permits to Install that have not yet been incorporated into that ROP, and other Yes No applicable requirements not currently contained in the existing ROP.			
conta	This source will continue to be in compliance with all of its applicable requirements, including those contained in the existing ROP, Permits to Install that have not yet been incorporated into that ROP, and other applicable requirements not currently contained in the existing ROP.			
	This source will meet in a timely manner applicable requirements that become effective during the permit term.			
existi	The method(s) used to determine compliance for each applicable requirement is/are the method(s) specified in the existing ROP, Permits to Install that have not yet been incorporated into that ROP, and all other applicable requirements not currently contained in the existing ROP.			
numb	If any of the above are checked No, identify the emission unit(s) or flexible group(s) affected and the specific condition number(s) or applicable requirement for which the source is or will be out of compliance at the time of issuance of the ROP renewal on an AI-001 Form. Provide a compliance plan and schedule of compliance on an AI-001 Form.			
Name and Title of the Responsible Official (Print or Type)				
J. Ke	ith Walker II, General Operations Manager			
	s a Responsible Official, I certify that, based on in e statements and information in this application a			
_	James Keith Walker	Œ	1/8/2020	
S	ignature of Responsible Official		Date	

For Assistance Contact: 800-662-9278

SRN: B4243	Section Number (if applicable):
------------	---------------------------------

PART C: SOURCE REQUIREMENT INFORMATION

Answer the questions below for specific requirements or programs to which the source may be subject.

C1.	Actual emissions and associated data from <u>all</u> emission units with applicable requirements (including those identified in the existing ROP, Permits to Install and other equipment that have not yet been incorporated into the ROP) are required to be reported in MAERS. Are there any emissions and associated data that have <u>not</u> been reported in MAERS for the most recent emissions reporting year? If <u>Yes</u> , identify the emission unit(s) that was/were not reported in MAERS on an Al-001 Form. Applicable MAERS form(s) for unreported emission units must be included with this application.	⊠ Yes	□ No
C2.	Is this source subject to the federal regulations on ozone-depleting substances? (40 CFR Part 82)	⊠ Yes	□No
C3.	Is this source subject to the federal Chemical Accident Prevention Provisions? (Section 112(r) of the Clean Air Act Amendments, 40 CFR Part 68)	☐ Yes	⊠ No
	If <u>Yes</u> , a Risk Management Plan (RMP) and periodic updates must be submitted to the USEPA. Has an updated RMP been submitted to the USEPA?	☐ Yes	□No
C4.	Has this stationary source <u>added or modified</u> equipment since the last ROP renewal that changes the potential to emit (PTE) for criteria pollutant (CO, NOx, PM10, PM2.5, SO ₂ , VOC, lead) emissions?	⊠ Yes	□No
	If <u>Yes</u> , include potential emission calculations (or the PTI and/or ROP revision application numbers, or other references for the PTE demonstration) for the added or modified equipment on an Al-001 Form. If <u>No</u> , criteria pollutant potential emission calculations do not need to be included.		
C5.	Has this stationary source <u>added or modified</u> equipment since the last ROP renewal that changes the PTE for hazardous air pollutants (HAPs) regulated by Section 112 of the federal Clean Air Act?	☐ Yes	⊠ No
	If <u>Yes</u> , include potential emission calculations (or the PTI and/or ROP revision application numbers or other references for the PTE demonstration) for the added or modified equipment on an Al-001 Form. Fugitive emissions <u>must</u> be included in HAP emission calculations. If <u>No</u> , HAP potential emission calculations do not need to be included.		
C6.	Are any emission units subject to the Cross-State Air Pollution Rule (CSAPR)? If <u>Yes</u> , identify the specific emission unit(s) subject to CSAPR on an Al-001 Form.	☐ Yes	⊠ No
C7.	Are any emission units subject to the federal Acid Rain Program? If <u>Yes</u> , identify the specific emission unit(s) subject to the federal Acid Rain Program on an Al-001 Form.	☐ Yes	⊠ No
	Is an Acid Rain Permit Renewal Application included with this application?	☐ Yes	⊠ No
C8.	Are any emission units identified in the existing ROP subject to compliance assurance monitoring (CAM)? If <u>Yes</u> , identify the specific emission unit(s) subject to CAM on an AI-001 Form. If a CAM plan has not been previously submitted to the MDEQ, one must be included with the ROP renewal application on an AI-001 Form. If the CAM Plan has been updated, include an updated copy.	☐ Yes	⊠ No
	Is a CAM plan included with this application?	☐ Yes	⊠ No
	If a CAM Plan is included, check the type of proposed monitoring included in the Plan: 1. Monitoring proposed by the source based on performance of the control device, or 2. Presumptively Acceptable Monitoring, if eligible		
C9.	Does the source have any plans such as a malfunction abatement plan, fugitive dust plan, operation/maintenance plan, or any other monitoring plan that is referenced in an existing ROP, Permit to Install requirement, or any other applicable requirement?	⊠ Yes	□No
	If <u>Yes</u> , then a copy must be submitted as part of the ROP renewal application.		
C10.	Are there any specific requirements that the source proposes to be identified in the ROP as non-applicable?	☐ Yes	⊠ No
	If <u>Yes</u> , then a description of the requirement and justification must be submitted as part of the ROP renewal application on an AI-001 Form.		
	Check here if an Al-001 Form is attached to provide more information for Part C. Enter Al-001 For	m ID: Al	-FDP, AI

SRN: B4243	Section Number (if applicable):
------------	---------------------------------

PART D: PERMIT TO INSTALL (PTI) EXEMPT EMISSION UNIT INFORMATION Review all emission units at the source and answer the question below.

required to be list	have any emission units that do not appear in ed in the ROP application under R 336.1212(4 ution Control Rules? If <u>Yes</u> , identify the emiss	4) (Rule 212(4)) of the	^{/.} □ Yes ⊠ No
If <u>No</u> , go to Part E	<u>.</u>		
	that are subject to process specific emission li either Part G or H of this application form. Ider as).		
Emission Unit ID	Emission Unit Description	Rule 212(4) Citation [e.g. Rule 212(4)(c)]	Rule 201 Exemption Rule Citation [e.g. Rule 282(2)(b)(i)]
Comments:		<u>'</u>	
☐ Check here if an	Al-001 Form is attached to provide more info	rmation for Part D. Enter A	NI-001 Form ID: AI-

5 of 22

SRN: B4243	Section Number (if applicable):
------------	---------------------------------

PART E: EXISTING ROP INFORMATION

Review all emission units and applicable requirements (including any source wide requirements) in the <u>existing</u> ROP and answer the questions below as they pertain to <u>all</u> emission units and <u>all</u> applicable requirements in the existing ROP.

E1.	Does the source propose to make any additions, changes or deletions to terms, conditions and underlying applicable requirements as they appear in the existing ROP?	⊠ Yes □ No
	If <u>Yes</u> , identify changes and additions on Part F, Part G and/or Part H.	
E2.	For each emission unit(s) identified in the existing ROP, <u>all</u> stacks with applicable requirements are to be reported in MAERS. Are there any stacks with applicable requirements for emission unit(s) identified in the existing ROP that were <u>not</u> reported in the most recent MAERS reporting year? If <u>Yes</u> , identity the stack(s) that was/were not reported on applicable MAERS form(s).	☐ Yes No
E3.	Have any emission units identified in the existing ROP been modified or reconstructed that required a PTI?	⊠ Yes □ No
	If <u>Yes</u> , complete Part F with the appropriate information.	
E4.	Have any emission units identified in the existing ROP been dismantled? If <u>Yes</u> , identify the emission unit(s) and the dismantle date in the comment area below or on an Al-001 Form.	☐ Yes ⊠ No
Coı	mments:	
em Red .Ex Exi EU	cility fugitive emissions are regulated under the source-wide conditions listed in B. of the ROP and i issions from stockpiles, loading and unloading of material, and paved and unpaved roadways and a quirements are also captured in the Fugitive Dust Control plan (Consent Order SIP 18-1993 (Revihibit A) included in AI FDP. Sting emission units EULEVYPLANT 6 and EUDEISTERSCREEN have or will be been modified. C LEVYPLANT6 and EUDEISTERSCREEN are included in AI EULEVYPLANT6 and AI EUDEISTER nmary of requested updates to the ROP are included in AI SUMMARY.	areas. sed 9/9/94), hanges to
\boxtimes	Check here if an Al-001 Form is attached to provide more information for Part E. Enter Al-001 For Al-SUMMARY, Al-LEVYPLANT6, and Al-DEISTERSCREEN	orm ID: AI-FDP,
İ	7 ii Commin ii Ci , 7 ii EL v II E/ ii 10, unu / ii DEIO I ENOONEEN	

SRN: B4243	Section Number (if applicable):
------------	---------------------------------

PART F: PERMIT TO INSTALL (PTI) INFORMATION
Review all emission units and applicable requirements at the source and answer the following questions as they pertain to <u>all</u> emission units with PTIs. Any PTI(s) identified below must be attached to the application.

F1. Has the source been incorpora If <u>No</u> , go to Pa	⊠ Yes □ No		
Permit to Install Number	Emission Units/Flexible Group ID(s)	Description (Include Process Equipment, Control Devices and Monitoring Devices)	Date Emission Unit was Installed/ Modified/ Reconstructed
5-19	EULEVYPLANT6	Processing equipment associated with Levy Plant 6, including a feeder, up to ten conveyors including the bridge conveyor, up to two screens, and a crusher. It does not include equipment associated with EUCONVEYORSYSTEM and EUDEISTERSCREEN.	March 12, 2019
45-20	EUDEISTERSCREEN	A 350 Ton Per Hour Deister Screen designed to separate slag and related materials into various finished product sizes. This emission unit includes nine conveyors and three knuckle conveyors. All but two conveyors are located downstream of the screen. Equipped with water spray system and adjustable stacker height mechanism for air pollution control.	May 29, 2020
emission unit affected in the	s in the existing ROP?	ge, add, or delete terms/conditions to established If <u>Yes</u> , identify the emission unit(s) or flexible group(s) or on an AI-001 Form and identify all changes, additions, ting ROP.	⊠ Yes □ No
the ROP? If Y	<u>es,</u> submit the PTIs as	fy new emission units that need to be incorporated into part of the ROP renewal application on an Al-001 Form, or flexible group(s) in the mark-up of the existing ROP.	☐ Yes ⊠ No
listed above th	at were <u>not</u> reported in	equirements for emission unit(s) identified in the PTIs MAERS for the most recent emissions reporting year? If t reported on the applicable MAERS form(s).	☐ Yes ⊠ No
or control devi		,	⊠ Yes □ No
in AI EUDEISTER	SCREEN. Also noted in	ntified in AI EULEVYPLANT6. Changes to EUDEISTERSC AI-SUMMARY. tive emissions. Additional information is included in AI FDF	
	es to EULEVYPLANT6 a DEISTERSCREEN.	are identified in AI EULEVYPLANT6. Changes to EUDEIS	ΓERSCREEN are

Check here if an Al-001 Form is attached to provide more information for Part F. Enter Al-001 Form ID: Al-FDP, Al-SUMMARY, Al-EUDEISTERSCREEN, and Al-EULEVYPLANT6

SRN: B4243	Section Number (if applicable):
------------	---------------------------------

PART G: EMISSION UNITS MEETING THE CRITERIA OF RULES 281(2)(h), 285(2)(r)(iv), 287(2)(c), OR 290

Review all emission units and applicable requirements at the source and answer the following questions.

G1. Does the source have any new and/or existing emission units which do <u>not</u> already appear in the existing ROP and which meet the criteria of Rules 281(2)(h), 285(2)(r)(iv), 287(2)(c), or 290.						
If Yes, identify the emiss	☐ Yes	⊠ No				
	n units were installed under the same rule above, provide a description on/modification/reconstruction date for each.					
Origin of Applicable Requirements	Emission Unit Description – Provide Emission Unit ID and a description of Process Equipment, Control Devices and Monitoring Devices	Date Emis Unit was I Modified/ Reconstru	nstalled/			
Rule 281(2)(h) or 285(2)(r)(iv) cleaning operation						
Rule 287(2)(c) surface coating line						
Rule 290 process with limited emissions						
Comments:						
Check here if an Al-001	Form is attached to provide more information for Part G. Enter Al-001 I	Form ID: A	\ I -			

SRN: B4243	Section Number (if applicable):
------------	---------------------------------

PART H: REQUIREMENTS FOR ADDITION OR CHANGE

Complete this part of the application form for all proposed additions, changes or deletions to the existing ROP. This includes state or federal regulations that the source is subject to and that must be incorporated into the ROP or other proposed changes to the existing ROP. **Do not include additions or changes that have already been identified in Parts F or G of this application form.** If additional space is needed copy and complete an additional Part H.

Complete a separate Part H for each emission unit with proposed additions and/or changes.

H1. Are there changes that need to be incorporated into the ROP that have not been identified in Parts F and G? If <u>Yes</u> , answer the questions below.	⊠ Yes □ N	0
H2. Are there any proposed administrative changes to any of the existing emission unit names, descriptions or control devices in the ROP? If <u>Yes</u> , describe the changes in questions H8 – H16 below and in the affected Emission Unit Table(s) in the mark-up of the ROP.	⊠ Yes □ N	0
H3. Does the source propose to add a new emission unit or flexible group to the ROP not previously identified in Parts F or G? If <u>Yes</u> , identify and describe the emission unit name, process description, control device(s), monitoring device(s) and applicable requirements in questions H8 – H16 below and in a new Emission Unit Table in the mark-up of the ROP. See instructions on how to incorporate a new emission unit/flexible group into the ROP.	⊠ Yes □ N	0
See Al-COMBUSTION for addition of PTI exempt equipment.		
H4. Does the source propose to add new state or federal regulations to the existing ROP?	⊠ Yes □ N	0
If <u>Yes</u> , on an Al-001 Form, identify each emission unit/flexible group that the new regulation applies to and identify <u>each</u> state or federal regulation that should be added. Also, describe the new requirements in questions H8 – H16 below and add the specific requirements to existing emission units/flexible groups in the mark-up of the ROP, create a new Emission Unit/Flexible Group Table, or add an AQD template table for the specific state or federal requirement.		
H5. Has a Consent Order/Consent Judgment (CO/CJ) been issued where the requirements were not incorporated into the existing ROP? If <u>Yes</u> , list the CO/CJ number(s) below and add or change the conditions and underlying applicable requirements in the appropriate Emission Unit/Flexible Group Tables in the mark-up of the ROP.	⊠ Yes □ N	0
The Consent Order, Attachment A (FDP) is included in the current ROP. However, Levy is reques the FDP as indicated in AI-FDP.	ting updates t	O
H6. Does the source propose to add, change and/or delete source-wide requirements? If <u>Yes</u> , identify the addition/change/deletion in a mark-up of the corresponding section of the ROP and provide a justification below.	⊠ Yes □ N	0
See Al SUMMARY of the requested changes to the existing ROP and Al-FDP that includes the exproposed FDP. The requested changes also reflect modification to description of Process control Wide III.A.1., fugitive dust controls in B Source Wide III A.3, clarification for watering Stockpile at Activities in B. Source-Wide Conditions III.B.1., and updates to watering of Unpaved Roads both	ols in B Source reas and	
H7. Are you proposing to streamline any requirements? If <u>Yes</u> , identify the streamlined and subsumed requirements and the EU ID, and provide a justification for streamlining the applicable requirement below.	☐ Yes ⊠ N	0

10 of 22

SRN: B4243	Section Number (if applicable):
------------	---------------------------------

PART H: REQUIREMENTS FOR ADDITION OR CHANGE – (continued)

H8. Does the source propose to add, change and/or delete emission limit requirements? If <u>Yes</u> , identify the addition/change/deletion in a mark-up of the corresponding section of the ROP and provide a justification below.	☐ Yes	⊠ No
H9. Does the source propose to add, change and/or delete material limit requirements? If <u>Yes</u> , identify the addition/change/deletion in a mark-up of the corresponding section of the ROP and provide a justification below.	☐ Yes	⊠ No
H10. Does the source propose to add, change and/or delete process/operational restriction requirements? If <u>Yes</u> , identify the addition/change/deletion in a mark-up of the corresponding section of the ROP and provide a justification below. See AI SUMMARY of the requested changes to the existing ROP and the ROP mark-up.	⊠ Yes	□No
See Al Summart of the requested changes to the existing ROF and the ROF mark-up.		
H11.Does the source propose to add, change and/or delete design/equipment parameter requirements? If <u>Yes</u> , identify the addition/change/deletion in a mark-up of the corresponding section of the ROP and provide a justification below.	Yes	⊠ No
H12.Does the source propose to add, change and/or delete testing/sampling requirements? If <u>Yes</u> , identify the addition/change/deletion in a mark-up of the corresponding section of the ROP and provide a justification below.	Yes	⊠ No
H13.Does the source propose to add, change and/or delete monitoring/recordkeeping requirements? If <u>Yes</u> , identify the addition/change/deletion in a mark-up of the corresponding section of the ROP and provide a justification below.	☐ Yes	⊠ No
H14.Does the source propose to add, change and/or delete reporting requirements? If <u>Yes</u> , identify the addition/change/deletion in a mark-up of the corresponding section of the ROP and provide a justification below.	☐ Yes	⊠ No

	SRN: B4243	Section Number (i	f applicable	e):
PART H: REQUIREMENTS FOR ADDITION OR CHANGE	– (continued)			
H15.Does the source propose to add, change and/or delete stack/ the addition/change/deletion in a mark-up of the corresponding justification below.			Yes	No
H16.Does the source propose to add, change and/or delete any ot the addition/change/deletion in a mark-up of the corresponding justification below.			☐ Yes	⊠ No
H17.Does the source propose to add terms and conditions for an a intra-facility trading of emissions? If <u>Yes</u> , identify the proposed corresponding section of the ROP and provide a justification be	d conditions in a m		Yes	⊠ No
Check here if an Al-001 Form is attached to provide more info	ormation for Part H	. Enter Al-001 For	m ID:	

For Assistance 12 of 22 www/michigan.gov/egle Contact: 800-662-9278

EGLE

RENEWABLE OPERATING PERMIT APPLICATION **AI-001: ADDITIONAL INFORMATION**

This information is required by Article II, Chapter 1, part 55 (Air Pollution Control) of P.A. 451 of 1994, as amended, and the Federal Clean Air Act of 1990. Failure to obtain a permit required by Part 55 may result in penalties and/or imprisonment. Please type or print clearly. Refer to instructions for additional information to complete this form.

	,, , , , , , , , , , , , , , , , , , ,	<u> </u>
	SRN: B4243	Section Number (if applicable):
Additional Information ID AI-SUMMARY		
Additional Information		
2. Is This Information Confidential?		☐ Yes ⊠ No
Attached is a summary of the proposed changes that copy of the ROP.	at Levy is requesting in the	eir current ROP, followed by a marked up
		Page 1 of 10

For Assistance 13 of 22 www/michigan.gov/egle Contact: 800-662-9278



Al-Summary Plant 6 – 13800 Mellon, Detroit, Michigan (C.1, C.4, C.9)

Emission Unit ID	Emission Unit Description	Installation/ Modificatio n Date	Flexible Group ID	C.1 Actual Emissions not submitted to MAERS	C.4 Added or Modified Equipment	C.9 Plan required to be Submitted
SOURCE-WIDE CONDITIONS	Update B. III. A. 1 Description of Process equipment.	1/1/1971	NA	NA	NA	Yes - see Al FDP
EULEVYPLANT6	Processing equipment associated with Levy Plant 6, including a feeder, up to ten conveyors and stackers including the bridge conveyor, up to two screens and a crusher. It does not include equipment associated with EUCONVEYORSYSTEM and EUDEISTERSCREEN.	1/1/1971 9/19/2006	NA	NA	Yes- See AI EULEVYPLANT 6	NA
EUEUCONVEYORSYSTEM	Five conveyors, located downstream of the Deister Screen (EUDEISTERSCREEN), designed to transfer slag and related materials to finished product stockpiles. Additional conveyors located downstream of the Deister Screen are not part of this emission unit.	5/9/1997 9/19/2006	NA	NA	NA	NA
EUDEISTERSCREEN	A 350 Ton Per Hour Deister Screen designed to separate slag and related materials into various finished product sizes. This emission unit includes nine conveyors and three knuckle conveyors. All but two conveyors are located downstream of the screen	4/17/1995	NA	NA	NA	NA

Page 2 of 10
4 Plant 6 AI SUMMARY 7 9 2020

Emission Unit ID	Emission Unit Description	Installation/ Modificatio n Date	Flexible Group ID	C.1 Actual Emissions not submitted to MAERS	C.4 Added or Modified Equipment	C.9 Plan required to be Submitted
EUBOFSLAGPIT	Basic Oxygen Furnace (BOF) slag pits equipped with water spray systems for air pollution control.	4/17/1995	NA	NA	NA	Yes – See Al FDP
EUCOLDCLEANERS	Cold cleaners that meet the applicable requirements of R336.1281(h)	After 7/1/1979	FGCOLDCLEANER S	NA	NA	NA
EUPROCESS#2	1-100 tons per hour hopper and 1-100 tons per hour conveyor used for recycling slag materials back into the screening portion of the existing slag processing plant.	5/11/2004	FGRULE290	NA	NA	NA
EUMATRANSCONVEY	1-200 tons per hour hopper and one conveyor (Pot Slagger)	1985	FGRULE290	NA	NA	NA
EUDROPBALLCRANE	This process consists of dropping a large steel ball from a crane onto scrap steel to break it into small pieces to be reused the adjacent steel mill.	4/17/1995	FGRULE290	NA	NA	NA
EURICECRUSHER	300 hp diesel-fired generator that provides support power to portable crusher. Exempt per Rule 285 (g) with RICE MACT applicability.	2019	FGRICEMACT	NA	Yes – See Al COMBUSTION	NA
EUFEEDERSTACKERGEN	100 hp portable diesel-fired engine that provides support power to facility processes. Exempt per Rule 285 (g) with RICE MACT applicability.	2019	FGRICEMACT	Yes- See Al MAERS	Yes – See Al COMBUSTION	NA

Emission Unit ID	Emission Unit Description	Installation/ Modificatio n Date	Flexible Group ID	C.1 Actual Emissions not submitted to MAERS	C.4 Added or Modified Equipment	C.9 Plan required to be Submitted
EUFEEDERMAGSEPARATO R GEN	150 hp portable diesel-fired engine that provides support power to facility processes. Exempt per Rule 285 (g) with RICE MACT applicability.	2019	FGRICEMACT	Yes- See Al MAERS	Yes – See Al COMBUSTION	NA
EUSLAGCONVEYORGEN1	74 hp portable diesel-fired engine that provides support power to facility processes. Exempt per Rule 285 (g) with RICE MACT applicability.	2019	FGRICEMACT	Yes- See Al MAERS	Yes – See Al COMBUSTION	NA
EUSLAGCONVEYORGEN2	74 hp portable diesel-fired engine that provides support power to facility processes. Exempt per Rule 285 (g) with RICE MACT applicability.	2019	FGRICEMACT	Yes- See Al MAERS	Yes – See Al COMBUSTION	NA
EUSLAGSTACKERGEN	100 hp portable diesel-fired engine that provides support power to facility processes. Exempt per Rule 285 (g) with RICE MACT applicability.	2019	FGRICEMACT	Yes- See Al MAERS	Yes – See Al COMBUSTION	NA
EUSLAGSCREENGEN	111 hp portable diesel-fired engine that provides support power to facility processes. Exempt per Rule 285 (g) with RICE MACT applicability.	2019	FGRICEMACT	Yes- See Al MAERS	Yes – See Al COMBUSTION	NA
EULIGHTGENS	7 - 27 hp portable diesel-fired engines that provides support portable light towers. Exempt per Rule 285 (g) with RICE MACT applicability.	2019	FGRICEMACT	Yes- See Al MAERS	Yes – See Al COMBUSTION	NA

Al-Summary Plant 6 – 13800 Mellon, Detroit, Michigan (E.1, E.3, F.1, F.2, F.5)

Emission Unit ID	E.1 Additions, changes or deletions to terms, conditions, & underlying applicable requirements	E.3 Existing emission units modified or reconstructed that required a PTI	F.1 PTIs where the applicable requirements have not been incorporated into existing ROP	F.2 PTIs add, or delete terms/conditions to established emission units in the existing ROP	F.5 proposed administrative changes to any emission unit names, descriptions or control devices in the PTIs
SOURCE-WIDE CONDITIONS	Yes – see Part H	NA	NA	NA	NA
EULEVYPLANT6	NA	Yes – see Al EULEVYPLANT6	Yes – see EULEVYPLANT6 in marked up ROP for proposed changes	Yes – see EULEVYPLANT6 in marked up ROP for proposed changes	Yes – see EULEVYPLANT6 in marked up ROP for proposed changes
EUEUCONVEYORSYSTEM	NA	NA	NA	NA	NA
EUDEISTERSCREEN	NA	Yes – see Al EUDEISTERSCREEN	Yes – see EUDEISTERSCREEN in marked up ROP for proposed changes	Yes – see EUDEISTERSCREEN in marked up ROP for proposed changes	Yes – see EUDEISTERSCREEN in marked up ROP for proposed changes
EUBOFSLAGPIT	NA	NA	NA	NA	NA
EUCOLDCLEANERS	NA	NA	NA	NA	NA
EUPROCESS#2	NA	NA	NA	NA	NA
EUMATRANSCONVEY	NA	NA	NA	NA	NA
EUDROPBALLCRANE	NA	NA	NA	NA	NA

Emission Unit ID	E.1 Additions, changes or deletions to terms, conditions, & underlying applicable requirements	E.3 Existing emission units modified or reconstructed that required a PTI	F.1 PTIs where the applicable requirements have not been incorporated into existing ROP	F.2 PTIs add, or delete terms/conditions to established emission units in the existing ROP	F.5 proposed administrative changes to any emission unit names, descriptions or control devices in the PTIs
EURICECRUSHER	NA	NA	NA	NA	NA
EUFEEDERSTACKERGEN	NA	NA	NA	NA	NA
EUFEEDERMAGSEPARATOR GEN	NA	NA	NA	NA	NA
EUSLAGCONVEYORGEN1	NA	NA	NA	NA	NA
EUSLAGCONVEYORGEN2	NA	NA	NA	NA	NA
EUSLAGSTACKERGEN	NA	NA	NA	NA	NA
EUSLAGSCREENGEN	NA	NA	NA	NA	NA
EULIGHTGENS	NA	NA	NA	NA	NA

Al-Summary Plant 6 – 13800 Mellon, Detroit, Michigan (H.1, H.2, H.3, H.4)

Emission Unit ID	H.1 Changes to Incorporate not included in Sections F or G	H.2 Administrative Changes to EU Names, descriptions, or control devices	H.3 New Emission Unit of Flex Group not included in Section F or G	H.4 Add Federal Regulations to ROP
SOURCE-WIDE CONDITIONS	Yes- See AI FDP for proposed updates to the Consent Order FDP	Update B. III. A. 1 description to match nomenclature of equipment in process.	NA	NA
EULEVYPLANT6	Yes – See AI FDP and marked up ROP	NA	NA	NA
EUEUCONVEYORSYSTEM	NA	NA	NA	NA
EUDEISTERSCREEN	NA	NA	NA	NA
EUBOFSLAGPIT	NA	NA	NA	NA
EUCOLDCLEANERS	NA	NA	NA	`NA
EUPROCESS#2	NA	NA	NA	NA
EUMATRANSCONVEY	NA	NA	NA	NA
EUDROPBALLCRANE	NA	NA	NA	NA

Emission Unit ID	H.1 Changes to Incorporate not included in Sections F or G	H.2 Administrative Changes to EU Names, descriptions, or control devices	H.3 New Emission Unit of Flex Group not included in Section F or G	H.4 Add Federal Regulations to ROP
EURICECRUSHER	Yes – See AI COMBUSTION	NA	Yes- See AI COMBUSTION for addition of a RICE unit and FGRICEMACT	Yes- See AI COMBUSTION for addition of a RICE unit and FGRICEMACT
EUFEEDERSTACKERGEN	Yes – See AI COMBUSTION	NA	Yes- See AI COMBUSTION for addition of a RICE unit and FGRICEMACT	Yes- See AI COMBUSTION for addition of a RICE unit and FGRICEMACT
EUFEEDERMAGSEPARATOR GEN	Yes – See AI COMBUSTION	NA	Yes- See AI COMBUSTION for addition of a RICE unit and FGRICEMACT	Yes- See AI COMBUSTION for addition of a RICE unit and FGRICEMACT
EUSLAGCONVEYORGEN1	Yes – See AI COMBUSTION	NA	Yes- See AI COMBUSTION for addition of a RICE unit and FGRICEMACT	Yes- See AI COMBUSTION for addition of a RICE unit and FGRICEMACT
EUSLAGCONVEYORGEN2	Yes – See AI COMBUSTION	NA	Yes- See AI COMBUSTION for addition of a RICE unit and FGRICEMACT	Yes- See AI COMBUSTION for addition of a RICE unit and FGRICEMACT
EUSLAGSTACKERGEN	Yes – See AI COMBUSTION	NA	Yes- See AI COMBUSTION for addition of a RICE unit and FGRICEMACT	Yes- See AI COMBUSTION for addition of a RICE unit and FGRICEMACT
EUSLAGSCREENGEN	Yes – See AI COMBUSTION	NA	Yes- See AI COMBUSTION for addition of a RICE unit and FGRICEMACT	Yes- See AI COMBUSTION for addition of a RICE unit and FGRICEMACT

Emission Unit ID	H.1 Changes to Incorporate not included in Sections F or G	H.2 Administrative Changes to EU Names, descriptions, or control devices	H.3 New Emission Unit of Flex Group not included in Section F or G	H.4 Add Federal Regulations to ROP
EULIGHTGENS	Yes – See AI COMBUSTION	NA	Yes- See AI COMBUSTION for addition of a RICE unit and FGRICEMACT	Yes- See AI COMBUSTION for addition of a RICE unit and FGRICEMACT

Al-Summary Plant 6 – 13800 Mellon, Detroit, Michigan (H.5, H.6, H.10)

Emission Unit ID	H.5 Consent Order where requirements not included in the ROP	H.6 Add, change, and/or delete source-wide requirements	H.10 Add, Change, or delete process or operational requirements
SOURCE-WIDE CONDITIONS	Yes – See Al FDP	Update B.III. A.3, C.1 & C.2a to reflect requested changes to chemical suppressant type and application frequency.	Update B.III. A.3, C.1 & C.2a to reflect requested changes to chemical suppressant type and application frequency.
EULEVYPLANT6	NA	NA	NA
EUEUCONVEYORSYSTEM	NA	NA	NA
EUDEISTERSCREEN	NA	NA	NA
EUBOFSLAGPIT	NA	NA	NA
EUCOLDCLEANERS	`NA	NA	NA

Emission Unit ID	H.5 Consent Order where requirements not included in the ROP	H.6 Add, change, and/or delete source-wide requirements	H.10 Add, Change, or delete process or operational requirements
EUPROCESS#2	NA	NA	NA
EUMATRANSCONVEY	NA	NA	NA
EUDROPBALLCRANE	NA	NA	NA
EURICECRUSHER	NA	NA	NA
EUFEEDERSTACKERGEN	NA	NA	NA
EUFEEDERMAGSEPARATOR GEN	NA	NA	NA
EUSLAGCONVEYORGEN1	NA	NA	NA
EUSLAGCONVEYORGEN2	NA	NA	NA
EUSLAGSTACKERGEN	NA	NA	NA
EUSLAGSCREENGEN	NA	NA	NA
EULIGHTGENS	NA	NA	NA

EGLE

RENEWABLE OPERATING PERMIT APPLICATION AI-001: ADDITIONAL INFORMATION

This information is required by Article II, Chapter 1, part 55 (Air Pollution Control) of P.A. 451 of 1994, as amended, and the Federal Clean Air Act of 1990. Failure to obtain a permit required by Part 55 may result in penalties and/or imprisonment. Please type or print clearly. Refer to instructions for additional information to complete this form.

Additional Information 2. Is This Information Confidential?		,, , , , , , , , , , , , , , , , , , ,	'	
Additional Information 2. Is This Information Confidential?		SRN: B4243	Section Number (if applicable):	
2. Is This Information Confidential?	Additional Information ID AI-FDP			
3. Narrative Attached here is the facility's Fugitive Dust Control Plan (FDP), Consent Order SIP 18-1993 (Revised 9/9/94), Exhibit A and the proposed, updated FDP submitted to EGLE for review and approval.	Additional Information			
Attached here is the facility's Fugitive Dust Control Plan (FDP), Consent Order SIP 18-1993 (Revised 9/9/94), Exhibit A and the proposed, updated FDP submitted to EGLE for review and approval.	2. Is This Information Confidential?		☐ Yes ⊠ No	
and the proposed, updated FDP submitted to EGLE for review and approval.	3. Narrative			
	Attached here is the facility's Fugitive Dust Contra and the proposed, updated FDP submitted to EG	of Plan (FDP), Consent Orde	r SIP 18-1993 (Revised 9/9/94), Exhibit	A
Page 1 of 1			De ve 4	

Michigan Department of Environment, Great Lakes, and Energy - Air Quality Division

EGLE



July 9, 2020

Ms. Katie Koster EGLE Detroit - AQD Detroit Field Office, Cadillac Place 3058 W. Grand Blvd., Suite 2-300 Detroit, MI 48202-6058

Subject: Edw. C. Levy Co. Plant 6

Consent Order SIP 18-1993 (Revised 1994), Exhibit A

Fugitive Dust Control Plan Update Request

SRN4243

MI-ROP-B4243-2016

Dear Ms. Koster:

The Edw. C. Levy Co. (Levy) operates a slag processing plant (Plant 6) located at 13800 Mellon Ave., Detroit, MI 48217. The facility operates under both an ROP (MI-ROP-B4243-2016) and a Fugitive Dust Plan (Consent Order SIP 18-1993 (Revised 1994), Exhibit A — Fugitive Dust Control Plan) for the minimization of criteria pollutant emissions. The Fugitive Dust Control Plan (FDP) is referenced in the ROP under Section B. SOURCE-WIDE CONDITIONS.

While in general the same, both the operations at Plant 6 and the fugitive dust controls have been updated over the past twenty years. As permitted in Section B.IX of the ROP and Section 13.B of the Consent Order 18-1993 (Consent Order), Levy requests approval from EGLE to update the FDP.

As discussed in the Consent Order and referenced in ROP B4243, Levy may revise the FDP provided that the following conditions are met:

- The provisions of the Control Programs continue to apply to the subject operation or process.
- Levy demonstrates in writing, that the proposed revision does not result in an increase in the level of fugitive dust or particulate emissions and submits the demonstration to the EGLE for approval.

Per the Consent Order, EGLE shall approve or disapprove the proposed change, in writing, within 45 days from receiving proposed changes. If EGLE disapproves the proposed change, the disapproval must describe the specific reasons for the decision and must be forwarded to Levy. Upon approval of a change, EGLE shall notify U.S.EPA, in writing, of the revised provisions which are enforceable for the facility.

Enclosed please find (1) the proposed, updated FDP, (2) the existing Consent Order including the Exhibit A — Fugitive Dust Control Plan, and (3) the demonstration that the updated FDP will provide consistent control of particulates and not contribute to an increase in the level of fugitive dust or particulate matter emissions. The updated FDP also includes the Addendum for recordkeeping and updated figures consistent with the current FDP. The updated FDP would replace Exhibit A, the Addendum for recordkeeping, and the figures in Consent Order SIP 18-1993 (Revised 1994), Exhibit A.



If you have any questions regarding this submittal or need additional information, please contact me at 313-690-0139 or tgreen@edwclevy.net or Matt Perko, Environmental Engineer, at 313-820-4057 or mperko@edwclevy.net.

Sincerely,

Tom Green

Edw. C. Levy Co. Director, EHS

Mobile: 313-690-0139 tgreen@edwclevy.net

Thomas CDr

EXHIBIT A FUGITIVE DUST CONTROL PLAN EDW. C. LEVY CO. – PLANT #6

July 2020

1. Facility Name and Address

Edw. C. Levy Co. Plant #6 13800 Mellon Detroit, Michigan 48127

2. Name and Address of Responsible Person

<RESPONSIBLE OFFICIAL> Edw. C. Levy Co. 8800 Dix Avenue Detroit, Michigan 48209

3. Facility Process Summary and Controls

A. Source Process Description

Edw. C. Levy Co. (Levy) operates a slag processing facility located at 13800 Mellon, Detroit, Michigan, known as Plant #6. The Plant #6 operation processes the steel furnace slag and other iron and steel making co-products generated by the collocated steel mill's Basic Oxygen Furnace (BOF).

Plant #6 operations consist of the BOF slag pits, slag processing operations (known as Levy Plant #6) located on the steel mill property adjacent to the Rouge River, and additional processing operations on the opposite side of the Rouge River (known as the Detroit Side) on Levy property. The operations on opposite sides of the Rouge River are connected by a bridge conveyor system. Key operations on the Detroit Side include the Deister Screen and Conveyor System. The attached Figures illustrate the general layout of Levy Plant #6.

<u>Levy Plant #6</u> - Pot carriers transport molten steel furnace slag from the steel mill to the BOF slag dump station at Levy Plant #6. At the dump station, the molten slag is dumped, and then quenched by water sprays. The quenched slag is removed from the pits by front end loaders and stockpiled prior to processing. This stockpiled slag is the primary raw feed for the slag processing plant. Caster and runway slags are brought to Levy Plant #6 in haul trucks or on pallet box carriers. These slags are watered in the trucks or pallet boxes prior to dumping at the BOF slag pits. Front end loaders transfer slag from the raw feed stockpile to the plant feeder, the first processing step of the slag plant. The slag plant operates at a maximum rate of 400 tph.

Skulls, the steel/slag crust that forms inside a slag pot, are removed from the slag pots at the slag pot knock station. The slag pot knock station is equipped with a partial enclosure that was designed to control particulate emissions. After cooling, the skulls are transferred to the drop

ball crane area to separate the large pieces of steel from the slag. The steel is recycled by the steel mill and the slag is further processed.

Processing equipment associated with the slag plant includes a feeder, up to two screens, a crusher, and up to ten conveyors and stackers. The processing plant extracts the metals from the slag, which are returned to the steel mill for reuse. The slag is crushed and screened to produce different sizes of finished product. The slag plant also includes a bridge conveyor that transports the material to the Detroit side for additional processing at the Deister Screen and Conveyor System processes. Raw or processed slag products may also be directly loaded into trucks from the steel mill side of the operation for off-site transport instead of being sent across the bridge conveyor to the Detroit side.

<u>Deister Screen and Conveyor System Processes</u> - Non-metallic slag is screened to produce various finished construction products. Finished products are loaded by front end loaders and transported by customer-owned or operated trucks. Processing equipment associated with the Deister Screen operation includes thirteen conveyors/knuckle conveyors, and the screen. Processing equipment associated with the Conveyor System includes five additional conveyors.

B. Fugitive Dust Control Measures

Fugitive dust control measures are implemented to minimize emissions from both primary process activities and supporting activities. Control measures include the following:

I. <u>Levy Plant #6, Deister Screen, and Conveyor System Processes:</u>

Fugitive emissions are minimized during processing of steel furnace slag by the following control measures:

- Raw slag is watered in the slag pits prior to excavation and delivery to the slag plant for screening and crushing activities.
- A partial enclosure is maintained at the pot knocking station to reduce fugitive emissions.
- Water sprays are located at the slag raw feed stockpile, and prior to all screens and crushers on the slag plant. These water sprays are used as necessary to minimize fugitive emissions.
- Conveyors are equipped to minimize fugitive emissions by using methods such as conveyor covers, water sprays, side shields, etc., as necessary.
- Water sprays are installed on finished product stackers for use as needed to minimize fugitive emissions.
- Opacity observations are completed every two weeks on the slag plant dumping or digging, pot knocking, slag plant components (within EUSLAGPLANT), Deister Screen, Conveyor System, and on slag truck loading to confirm visible emissions are below opacity limitations.

II. Material Stockpiling and Transport:

Materials are stockpiled at various stages of processing and as finished products. Fugitive emissions are minimized for materials during stockpiling, storage, loading and transport by performing the following:

- Material spilled beneath conveyors is managed on an ongoing basis.
- All trucks transporting finished products that have the potential to emit fugitive emissions are tarped before leaving the property.
- Drop heights of the front-end loader bucket are no more than two feet above the sideboard of the trucks.
- Additional water is added to the finished product stockpiles, if emissions from load-out exceed 5% opacity.

III. Roadway and Vehicle Movement Areas:

The attached Figures show the unpaved and paved road areas that are maintained as detailed below.

Paved:

- Paved roads are inspected and cleaned as necessary during operating hours, weather permitting with a power flush truck or wet/vacuum truck.
- Track out on paved roads is cleaned daily as it occurs.
- The paved road speed limit is limited to 15 miles per hour.

Unpaved:

- Fugitive emissions on unpaved areas are controlled by applying a solution of chemical suppressant (lignosulfonate, calcium chloride, or equivalent), or water, monthly.
 Chemical suppressant will be applied during the months of March through October.
- A water truck is used, as necessary and weather permitting, between water, chemical suppressant, or equivalent treatments.
- The unpaved road speed limit is restricted to 5 miles per hour.
- Fugitive emissions generated by vehicle traffic in unpaved areas around the stockpiles
 are controlled by applying a solution of chemical suppressant, water, or equivalent,
 monthly. Chemical suppressant will be applied during the months of March through
 October.

General:

- Material spilled on roadways is removed daily.
- Truck operators are notified promptly if they spill material on a roadway to prevent future incidences.

4. EGLE Required Recordkeeping Requirements - Fugitive Dust Sources


- A. Unpaved Roads/Lots
 - Date of Treatment
 - Control Measure Used
 - Name of Employee
 - Name of product Applied
 - Amount of Solution/Water Applied
 - Dilution Ratio (if applicable)
 - Road Segment/Lot Identification
- B. Paved Roads/Lots
 - Date of Treatment
 - Control Measure Used
 - Name of Employee
 - Road Segment/Lot Identification
- C. Storage Piles/ Material Handling
 - Date of Treatment
 - Control Measure Used
 - Name of Employee
 - Dilution Ratio (if applicable)
 - Amount of Dust Suppressant/Water Applied
 - Identification of Pile/Material Handling Operation Treated
 - Equipment Used



LEVY PLANT 6 FUGITIVE DUST PLAN – 2020 UPDATE

> BLAST FURNACE ROADWAYS AREA 1 OF 4










PAVED ROADS -- UNPAVED ROADS

LEVY PLANT 6 FUGITIVE DUST PLAN – 2020 UPDATE

> **DETROIT SIDE ROADWAYS** AREA 2 OF 4







-- UNPAVED ROADS

LEVY PLANT 6 FUGITIVE DUST PLAN – 2020 UPDATE

BASIC OXYGEN FURNACE (BOF) ROADWAYS SOUTH END OF BOF AREA 3 OF 4



FIGURE





LEVY PLANT 6 FUGITIVE DUST PLAN – 2020 UPDATE

AK STEEL SIDE ROADWAYS STEEL MILL SIDE AREA 4 OF 4



Levy Plant 6 - Demonstration of Fugitive Dust and Particulate Emission Equivalent Controls

This demonstration shows that the updated Fugitive Dust Control Plan (FDP) for Levy Plant 6 will not result in an increase in fugitive dust or particulate emissions from the existing FDP that is included in the facility's Consent Order SIP 18-1993 (Revised 1994), Exhibit A. The updated FDP includes controls that are in general the same and are as protective of the environment as the controls detailed in the existing FDP. The differences are mostly in organization of the information and in some cases allowing flexibility in application of controls. The assumptions for calculating potential and actual emissions are consistent. The proposed changes will not increase production or change equipment or material handling processes. Levy will continue to keep records of fugitive dust controls implemented. Each section of the existing FDP is shown below with the relevant information from the proposed FDP.

Summary of Facility Processes

In general, the processes operated at Levy Plant 6 and described in the FDP are consistent between the existing FDP and the updated version. The facility operates the following basic processes: the BOF slag pits, slag processing operations (known as Levy Plant #6) located on steel mill property adjacent to the Rouge River, and additional slag processing operations on the opposite side of the Rouge River (known as the Detroit Side) on Levy property. The operations on opposite sides of the Rouge River are connected by a bridge conveyor system. Key operations on the Detroit Side include the Deister Screen and Conveyor System. The updated FDP describes the processes with more detail and consistent with the renewable operating permit (ROP B4243).

It should be noted that the existing FDP provides an incomplete list of specific points in the plants with a numbering system that is not consistent with current operations. Conveyors, stackers and other points within the processes are not numbered or identified in this way. In addition, the Controls on Equipment List (Section 3.A. of existing FDP) is not useful because the identified points within the list are almost all points without control. The Controls on Equipment list in the existing FDP does not provide value and Levy requests it be removed.

The control points in the Controls on Equipment list that do identify dust controls have been specifically correlated in the updated FDP to show that these controls are still in place and what part of the process is being controlled. These references are included in the material processing section.

Materials Processing

Following the process description, the existing FDP provides general controls or actions utilized during material processing. Levy will continue to perform these actions which include:

- Watering and quenching materials as required prior to processing included in section B.I of Updated FDP
- A partial enclosure is maintained at the pot knocking station included in section B.I of updated FDP.

- Water sprays are located at the slag raw feed stockpile, and prior to all screens and crushers on the slag plant – included in section B.I of updated FDP.
- Conveyors are equipped with conveyor covers, water sprays, side shields, etc., as necessary included in section B.I of updated FDP.
- Water sprays are installed on finished product stackers for use as needed included in section B.I of updated FDP.
- Tarping trucks transporting finished product included in section B.II of updated FDP
- Limiting drop heights to two feet above sideboard of the trucks included in section B.II of updated FDP
- Washing wheels (weather permitting) of trucks transporting finished product or waste materials – included in section B.II of updated FDP
- Watering finished product stockpiles, if emissions from load-out exceed 5% opacity – included in section B.II of updated FDP

Stockpile Areas and Activities

The existing FDP provides general controls or actions utilized for control of stockpiling of raw materials and finished products. Levy will continue to perform these actions which include:

- Quenching and watering of raw materials as required prior to processing included in section B.I of updated FDP
- Watering of slag products included in section B.II of updated FDP
- Load out of finished products included in section B.II of updated FDP.

Watering and the use of chemical wetting agents are the principal means for control of aggregate storage pile emissions. The quantity of dust emissions from aggregate storage operations varies with the volume of aggregate passing through the storage cycle. Emissions also depend on the age of the pile, moisture content, and proportion of aggregate fines. As the material piles at Plant 6 have not changed in material throughput, moisture content nor percent of fines, no emission increases will occur due to the proposed changes to the FDP.

Paved and Unpaved Roads

The existing FDP provides general controls or actions utilized for control on paved roads. Levy will continue to perform these actions as included in section B. III of updated FDP. In general, the quantity of particulate emissions from resuspension of loose material on the road surface is based on the vehicle miles traveled, precipitation or watering of the roads, the road surface silt loading, average weight (tons) of the vehicles traveling the road, and vehicle speed (unpaved). Controls for paved roads include vacuum sweeping, water flushing, and broom sweeping and flushing. In order to limit emissions from unpaved roads, Levy will continue to limit the speed, weight and number of vehicles and to continue surface treatment, such as watering or chemical dust suppressants (lignosulfonate, calcium chloride, or equivalent). Levy proposes to add calcium chloride as a possible chemical suppressant as it is widely available and known in the industry to be highly effective for this purpose. Levy also proposes to apply chemical suppressant on a monthly basis during the months of March through October.

The proposed changes to the FDP will not impact the vehicle miles traveled or the weight of the vehicles. The road surface silt loading and the annual precipitation will remain the same. Levy proposes to continue to inspect and clean paved roads and limit the vehicle speed to 15 miles per hour. Levy proposes to continue to treat unpaved roads and limit the vehicle speed to 5 miles per hour.

STATE OF MICHIGAN DEPARTMENT OF NATURAL RESOURCES OFFICE OF THE DIRECTOR

In the matter of administrative proceedings) involving the EDWARD C. LEVY CO., PLANT #6,) a corporation organized under the laws of the State of Michigan and doing business) at 13800 Mellon in the City of Detroit, County of Wayne, State of Michigan.

SIP No. 18-1993 Revised: 9/9/94

STIPULATION FOR ENTRY OF FINAL ORDER RY CONSENT

)

This proceeding results from provisions of the Federal Clean Air Act ("CAA"), 42 U.S.C. Section 7401 et seq., as amended by the Clean Air Act Amendments of 1990, P.L. No. 101-549, 104 Stat. 2399 (Nov. 15, 1990), that designate a portion of Wayne County as non-attainment for PM-10 (particulate matter less than 10 micrometers) and require a State Implementation Plan ("SIP"), based on legally enforceable control measures, that provides for a demonstration of attainment and maintenance of the primary National Ambient Air Quality Standard ("NAAQS") for PM-10 in Wayne County. Further, pursuant to Section 15 of the Michigan Air Pollution Act, 1965 PA 348, as amended ("Act 348"), companies in the standard industrial classifications listed in 15(1), and which are located in areas listed in Table 36 of R 336.1371 of the Michigan administrative code, are required to develop and implement an approved fugitive dust control operating program and to have the program embodied in a legally enforceable order or as part of an approved permit to install or operate.

The Edward C. Levy Co. ("Company") owns and operates Levy Plant #6 ("Plant"), which is a slag processing facility, located at 13800 Mellon, City of Detroit, County of Wayne, State of Michigan. The Michigan Department of Natural Resources ("MDNR") alleges that the Plant is a significant source of fugitive dust emissions which contribute to the non-attainment problem. Further, the requirements for the control of fugitive dust, set forth in Section 15 of Act 348, apply to the Plant.

The Company and the MDNR stipulate as follows:

- 1. The Air Pollution Act, 1965 PA 348, as amended, ("Act 348"), MCL 336.11

 et seg; MSA 14.58(1) et seg is an act to control air pollution in this state.
- 2. The Director of the MDNR ("Director") is authorized pursuant to Section 5 of Act 348 to administer and enforce all provisions of Act 348.
- 3. The Director has delegated authority to the Air Quality Division ("AQD Chief") to enter into the Consent Order.
- 4. The resolution of this matter by a Consent Order pursuant to Section 16c of Act 348 is proper and acceptable.
- 5. This Consent Order becomes effective on the date of execution ("effective date of this Consent Order") by the AQD Chief.
- 6. The emissions of fugitive dust from the Plant are subject to the opacity limitations and prohibitions contained in Sections 15 and 15a of Act 348. The particulate matter and fugitive dust emissions from the Plant must not cause or contribute to a violation of the PM-10 NAAQS. Further, the CAA and Act 348 require the application of all reasonably available control measures ("RACM") for the control of PM-10 emissions.

7. This Consent Order is designed to ensure attainment and maintenance of the PM-10 NAAQS, compliance with Sections 15 and 15a of Act 348, and compliance with the RACM requirements of the CAA and Act 348.

COMPLIANCE PROGRAM

8. On and after the effective date of this Consent Order, the Company shall fully comply with the provisions and requirements of the fugitive dust control operating program and Recordkeeping for Fugitive Dust Sources Addendum, which is attached as Exhibit A, incorporated by reference, and made an enforceable part of this Consent Order.

RECORDKEEPING AND REPORTING

- 9. On and after the effective date of this Consent Order, the Company shall keep records as specified in Exhibit A.
- 10. On and after the effective date of this Consent Order, the records required pursuant to this Consent Order shall be kept on file at the Company for a period of at least two (2) years, and shall be made available to MDNR upon written or verbal request.
- 11. Beginning with the calendar quarter starting after the effective date of this Consent Order, and quarterly thereafter, the Company shall submit to MDNR a report identifying each day in which any emission limit, operational requirement, or recordkeeping requirement, as specified in Exhibit A, was not met. This report shall, for each instance, explain the reason that the emission limit, operational requirement, or recordkeeping requirement was not met, the duration of the event, the remedial action taken, and a description of the steps which were taken to prevent a recurrence. The reports shall be submitted within

30 days following the end of the calendar quarter in which the data were collected.

GENERAL PROVISIONS

- 12. Upon entry, this Consent Order, along with other supporting documentation required by the United States Environmental Protection Agency ("U.S.EPA"), shall be submitted to the U.S.EPA for approval as a revision to the Michigan SIP in accordance with Part D, Section 171 et seq., of the Federal Clean Air Act, as amended by Section 105 of the Clean Air Act Amendments of 1990. This Consent Order shall become effective immediately upon entry, except that this Consent Order shall have no effect on the federally-approved SIP unless and until the submitted SIP revision request is formally approved by the U.S.EPA.
- 13. Upon entry of this Consent Order, the Company may change it's processes, modify the fugitive dust control program contained in Exhibit A, or modify the particulate emission control program contained in Exhibit B ("Control Programs"), in accordance with the following:

A. Process Change

- (1) The Company may change it's operations or processes which are sources of particulate and fugitive dust provided all of the following conditions are met:
 - (a) The provisions of the Control Programs continue to apply to the subject operation or process;
 - (b) The change does not result in an increase in the level of fugitive dust or particulate emissions;
 - (c) The change is approved.

- (2) The Company shall submit to MDNR a written description of the proposed change and how it meets the requirements of 13(A)(1).
- (3) The MDNR shall approve or disapprove the proposed change, in writing, within 45 days from receiving a proposed change which meets the requirements of 13(A)(1).
- (4) Should the MDNR disapprove the proposed change, the disapproval must describe the specific reasons for the decision and must be forwarded to the Company.

B. Control Program Revision

- (1) The Company may revise the Control Programs provided both of the following conditions are met:
 - (a) The Company demonstrates*, in writing, that the proposed revision does not result in an increase in the level of fugitive dust or particulate emissions and submits the demonstration to the MDNR for approval.
 - (b) The revision is approved.
- (2) The MDNR shall approve or disapprove the proposed revision, in writing, within 45 days from receiving a proposed revision using an applicable U.S.EPA approved method to demonstrate the proposed revision meets the requirements of 13(B)(1).
- (3) Should the MDNR disapprove the proposed revision, the disapproval must describe the specific reasons for the decision and must be forwarded to the Company.

C. U.S.EPA Notification

Upon approval of a change pursuant to subsection A above, or a substitution of a control measure pursuant to subsection B above, MDNR shall notify U.S.EPA, in writing, of the revised provisions which are enforceable for the facility.

D. Minor Modification

Upon adoption by the MDNR, and upon approval by U.S.EPA, of operating permit rules to implement the Permit Modification provisions recited at 40 CFR 70.7 (e), the Company may modify a fugitive dust or particulate emission source referred to in this Consent Order according to the terms and conditions contained in the operating permit rules.

E. Minor Modification Approval

Upon MDNR approval of a minor modification pursuant to subsection D above, the MDNR shall submit the approved minor modification to U.S.EPA as a proposed revision to the Michigan SIP.

F. Other Applicable Requirements

Any process change, control program revision, or minor modification made pursuant to this Paragraph does not affect the company's obligation to obtain a permit to install or operate required by Federal law or regulation, or contained in Part 2 of the Air Pollution Control ("APC") Rules and any other applicable requirement contained in the APC Rules or Act 348.

- * Demonstrations made pursuant to 13(B)(1)(a) involving chemical dust suppressant applications on unpaved roads shall be made using only petroleum resins, asphalt emulsions, or acrylic cements unless otherwise explicitly provided for by the applicable U.S.EPA approved SIP or U.S.EPA approved method.
- 14. This abatement program is not a variance subject to the 12 month limitation specified in Section 22 of the Air Pollution Act, being MCLA 336.32.
- 15. The provisions of this Consent Order shall be binding on the parties to this action, their officers, servants, employees, and attorneys, and on those persons in active concert or participation with them who receive actual notice of this Consent Order. In the event the Edward C. Levy Co. sells or transfers Plant #6, it shall advise any purchaser or transferee of the existence of this Consent Order in connection with such sale or transfer. Within 30 calendar days, the Edward C. Levy Co. shall also notify MDNR Staff, in writing of such sale or transfer, the identity and address of any purchaser or transferee, and confirm the fact that notice of this Consent Order has been given to the purchaser or transferee. The purchaser must provide written agreement, to the Company, to assume the compliance responsibilities of the Consent Order and provide a copy of the agreement to the MDNR Staff.
- 16. Pursuant to the requirements of Section 5h of Act 348, the public was notified of a 30-day public comment period on this Consent Order which began on March 1, 1993 and a public hearing on this Consent Order which was held on March 30, 1993.
- 17. Section 16e of Act 348 may serve as a source of authority but not a limitation under which this Consent Order may be enforced. Further, the Michigan

Environmental Protection Act ("MEPA"), 1970 PA 127, MCLA 691.1201 et seq; MSA 14.528(201) et seq; and all other applicable laws may be used to enforce this Consent Order.

I, the undersigned, who is signing this Stipulation and Order for the Company, certify that I am fully authorized by the Company to enter into this Consent Order and to execute and legally bind the Company to it.

Approved as to Form and Content:

EDW. C. LRYY CO. PLANTG

EDWARD C. KEVY CO., PLANT #6

Rv:

Dated:

The above signatory subscribed and sworn to before me this 23. day of <u>leftman</u>, 1994.

Notary Public

NANCY ANN HUGHES NOTARY PUBLIC STATE OF MICHIGAN WAYNE COUNTY MY COMMISSION EXP. SEPT 3,19% Approved as to Content:

Dennis M. Drake, Acting Chief

AIR QUALITY DIVISION

DEPARTMENT OF NATURAL RESOURCES

Datad.

Approved as to Form:

A. Michael Leffler

Assistant Attorney General, In Charge DEPARTMENT OF ATTORNEY GENERAL

NATURAL RESOURCES DIVISION

Dated:

FINAL ORDER

The Chief of the Air Quality Division having had opportunity to review the Consent Order and having been delegated authority to enter into Consent Orders by the Director of the Michigan Department of Natural Resources pursuant to the provisions of the Air Pollution Control Act;

IT IS ORDERED that this Consent Order is approved and shall be entered in the record of the MDNR as a Final Order.

MICHIGAN DEPARTMENT OF NATURAL RESOURCES

Ву:

Dennis M. Drake, Acting Chief

Air Quality Division

corres

Dated:

EXHIBIT A FUGITIVE DUST CONTROL PLAN EDWARD C. LEVY CO. - PLANT #6

1. Facility Name and Address:

Edward C. Levy Co. Plant #6 13800 Mellon Detroit, Michigan 48127

2. Name and Address of Responsible Person:

Gail Reninger Edward C. Levy Co. 8800 Dix Avenue Detroit, Michigan 48209

3. Summary of Source Descriptions and Control Measures:

A. Process Description

The Edward C. Levy Co. (Levy) operates a slag processing facility located at 13800 Mellon, Detroit, MI, known as Plant 6. The facility operates at a maximum 400 tph. Pot carriers transport molten slag from three separate locations; from the Rouge Steel caster operations, the BOF, and the electric arc furnace. The pots are all dumped at the same pot dump station. The slag is cooled by water sprays before digging. Front endloaders dig the slag and stockpile it at the material handling stockpile, adjacent to the process plant, where additional water is added. Front endloaders are used to transfer the material from the material handling stockpile to the grizzly that feeds the process plant.

Skulls are moved from the pot dump area to the skull breaking area to be broken by a drop ball crane into small enough pieces to be reused by the steel mill.

The process plant extracts the metals from the slag and the metals are returned to the steel mill for reuse. The slag is crushed and screened to produce three sizes of finished product.

Product Name	Moisture Content %	Passing 200 Mesh %
1/2" Down	6.3	14.50
3X	1-3.5	0.20
25X	2.5	1.30

The plant consists of a grizzly/feeder, 8 conveyors, 1 crusher, 3 screens, and 3 stackers. Water sprays are located at the crusher/screen tower north of the Rouge River, at the first transfer point south of the river, and on the 1/2" Down stacker.

Moisture content of raw feed material ranges from 2 to 5 percent. Moisture content of slag aggregate ranges from 1 to 6.3 percent. Fugitive emission control is necessary only on the 1/2" Down material where the particle size

passing a 200 mesh sieve is greater than 1.5%. Control of the material is accomplished by water sprays at the end of stacker #1.

Controls on Process Equipment

Grizzly/Feeder Material Watered Before Feeding Conveyor #1 Uncovered, Material Still Wet Crusher/Screen Tower Water Sprays Conveyor #9 Uncovered Uncovered Conveyor #10 Conveyor #2 Uncovered Uncovered Conveyor #3 Bridge Conveyor (BC) Side Shields Conveyor #4 Water Spray, 180 Degree Covers Conveyor #5 Uncovered Stacker #1 Covered, Water Spray, Scope Stacker #2 Covered Stacker #3 Uncovered

The finished product is loaded by front endloaders and transported by customer owned and hired trucks. To minimize the fugitive emissions from the loading of trucks and the transporting of material off-site, the following operating practices will be adhered to:

- 1. All trucks transporting finished product will be tarped before leaving the property.
- 2. Drop heights of the front endloader bucket will be no more than two (2) feet above sideboard of the trucks.

Control of emissions due to vehicle movement about the stockpiles is accomplished by applying lignosulfonate to the travelled areas among the piles. Application rate of 5 gal/100 sq. ft. will be used. The diluted ratio is 3:1, and the application frequency is once per month. The actual square footage to be controlled will be dependent upon the amount of material in storage.

Spilled material under conveyors will be attended to on an ongoing basis. Spillage on roadways will be removed daily. A truck operator who has spilled material onto the road will be notified so that appropriate action can be taken to prevent future incidences.

B. Stockpile Areas and Activities

Edward C. Levy Co. Plant 6 stockpiles both raw slag and finished slag products on the property.

Raw Slag - the raw slag, after being quenched, is dug from the pot dump area and stockpiled in the material handling stockpile adjacent to the process plant. The material is watered, and then transferred by front endloader to the grizzly/feeder at the beginning of the process plant.

Finished Slag Products - the raw slag is crushed and screened to produce three sizes of finished products. Water is added to the material at a rate of 4.0 gallons per ton of slag processed (a table of the finished products with moisture contents and % passing 200 mesh sieve can be found in the Process Description). The material is stockpiled by three stackers; two of the stackers are covered, one of which has water sprays and a scope.

Load-out of finished product is by front endloader. Load-out emissions are controlled by limiting drop height of the bucket to a maximum of two (2) feet above the sideboard of the truck. All trucks transporting finished product will be tarped before leaving the property.

C. Roadways and Parking Lots

Edward C. Levy Co. Plant 6 has both paved and unpaved roads.

Paved - the paved roads will be cleaned daily, during operating hours, weather permitting, with a power flush or wet/vacuum truck. Track-out will be cleaned up daily when it occurs. Speed limit on paved roads is 15 MPH.

Unpaved - the unpaved roads will be treated with a lignosulfonate dust suppressant at a rate of 0.45 gallons of solution per square yard. The dilution ratio is 3:1. Additionally, speed limits on unpaved roads are restricted to 5 MPH.

D. Process Emissions (Crushing, Screening, Conveying, and Transfer)

Crushing/Screening Operations - water sprays.

Conveying and Transferring - covered conveyors, water sprays, side shields, scope.

Load-Out - limited drop height, trucks are tarped.

(Note: See attached DNR required Recordkeeping for Fugitive Dust Sources Addendum for additional information.)

ADDENDUM

RECORDKEEPING FOR FUGITIVE DUST SOURCES

REQUIRED RECORDS

UNPAVED	ROADS	/LOTS
---------	-------	-------

- 1. DATE OF TREATMENT
- 2. CONTROL MEASURE USED
- 3. RESPONSIBLE PERSON'S INITIALS
- 4. NAME OF PRODUCT APPLIED
- 5. AMOUNT OF SOLUTION/WATER APPLIED
- 6. DILUTION RATIO
- 7. ROAD SEGMENT/LOT IDENTIFICATION

PAVED ROADS/LOTS

- 1. DATE OF TREATMENT
- 2. CONTROL MEASURE USED
- 3. RESPONSIBLE PERSON'S INITIALS
- 4. ROAD SEGMENT/LOT IDENTIFICATION

STORAGE PILES/MATERIAL HANDLING

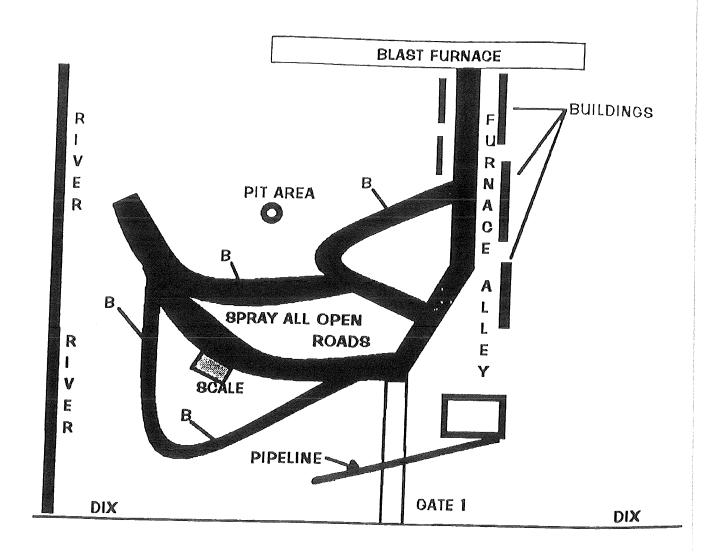
- 1. DATE OF TREATMENT
- 2. CONTROL MEASURE USED3. RESPONSIBLE PERSON'S INITIALS
- 4. DILUTION RATIO (IF APPLICABLE)
- 5. AMOUNT OF DUST SUPPRESSANT/WATER APPLIED
- 6. IDENTIFICATION OF PILE/MATERIAL HANDLING OPERATION TREATED
- 7. EQUIPMENT USED

OPTIONAL RECORDS

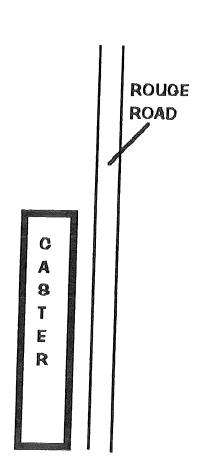
WEATHER CONDITIONS

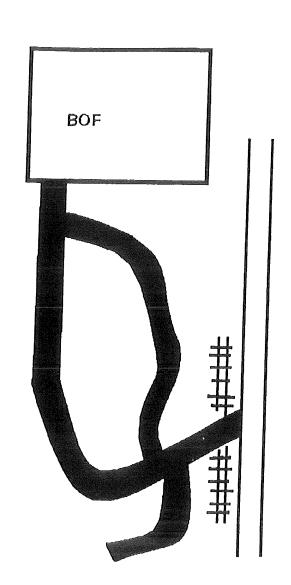
- 1. PRECIPITATION
- 2. TEMPERATURE
- 3. WIND DIRECTION AND VELOCITY

LEVY-PLANT #6 BLAST FURNACE

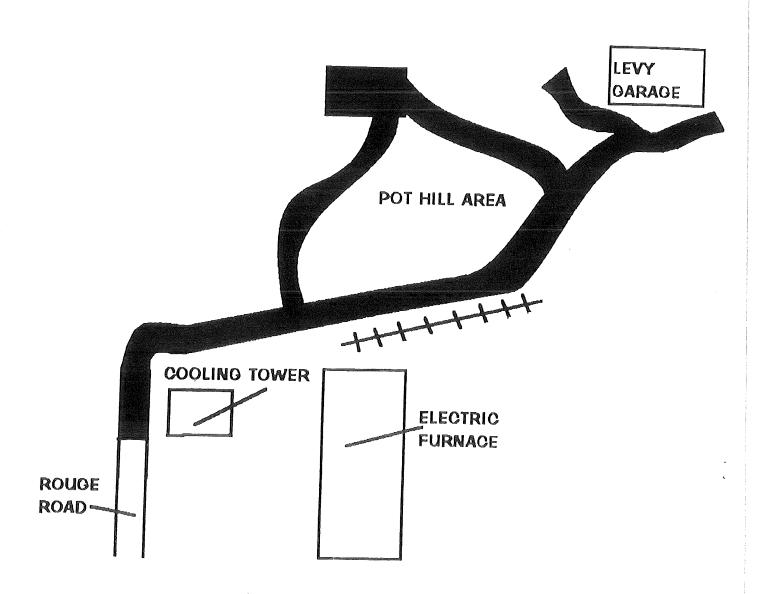


LEVY-BOF

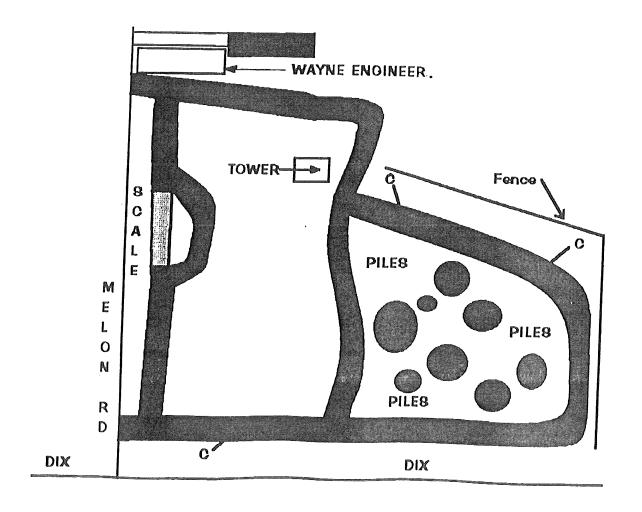




LEVY-PLANT #6



LEVY-PLANT #6 DETROIT SIDE



RENEWABLE OPERATING PERMIT APPLICATION AI-001: ADDITIONAL INFORMATION

This information is required by Article II, Chapter 1, part 55 (Air Pollution Control) of P.A. 451 of 1994, as amended, and the Federal Clean Air Act of 1990. Failure to obtain a permit required by Part 55 may result in penalties and/or imprisonment. Please type or print clearly. Refer to instructions for additional information to complete this form.

	SRN: B4243	Section Number (if applicable):	
Additional Information ID AI-LEVYPLANT6			
Additional Information			
2. Is This Information Confidential?		☐ Yes ⊠ No	
Attached is PTI 5-19 issued 3-12-2019 that is promark-up copy of the ROP.	ned is PTI 5-19 issued 3-12-2019 that is proposed for inclusion in the ROP. Requested changes are included in the		
main up copy of and item.			
		Page 1 of 13	

Michigan Department of Environment, Great Lakes, and Energy - Air Quality Division

EGLE

MICHIGAN DEPARTMENT OF ENVIRONMENTAL QUALITY AIR QUALITY DIVISION

March 12, 2019

PERMIT TO INSTALL 5-19

ISSUED TO Edw. C. Levy Co.

LOCATED AT 13800 Mellon Street Detroit, Michigan

IN THE COUNTY OF Wayne

STATE REGISTRATION NUMBER B4243

The Air Quality Division has approved this Permit to Install, pursuant to the delegation of authority from the Michigan Department of Environmental Quality. This permit is hereby issued in accordance with and subject to Section 5505(1) of Article II, Chapter I, Part 55, Air Pollution Control, of the Natural Resources and Environmental Protection Act, 1994 PA 451, as amended. Pursuant to Air Pollution Control Rule 336.1201(1), this permit constitutes the permittee's authority to install the identified emission unit(s) in accordance with all administrative rules of the Department and the attached conditions. Operation of the emission unit(s) identified in this Permit to Install is allowed pursuant to Rule 336.1201(6).

March 5, 2019	QUIRED BY RULE 203:
March 12, 2019	SIGNATURE:
DATE PERMIT VOIDED:	SIGNATURE:
DATE PERMIT REVOKED:	SIGNATURE:

PERMIT TO INSTALL

Table of Contents

COMMON ACRONYMS	2
POLLUTANT / MEASUREMENT ABBREVIATIONS	3
GENERAL CONDITIONS	4
EMISSION UNIT SPECIAL CONDITIONS	6
EMISSION UNIT SUMMARY TABLE	6
EULEVYPLANT6	7
APPENDIX A	

COMMON ACRONYMS

AQD Air Quality Division

BACT Best Available Control Technology

CAA Clean Air Act

CAM Compliance Assurance Monitoring
CEMS Continuous Emission Monitoring System

CFR Code of Federal Regulations

COMS Continuous Opacity Monitoring System

Department/department Michigan Department of Environmental Quality

EU Emission Unit FG Flexible Group

GACS Gallons of Applied Coating Solids

GC General Condition
GHGs Greenhouse Gases

HVLP High Volume Low Pressure*

ID Identification

IRSLInitial Risk Screening LevelITSLInitial Threshold Screening LevelLAERLowest Achievable Emission RateMACTMaximum Achievable Control TechnologyMAERSMichigan Air Emissions Reporting System

MAP Malfunction Abatement Plan

MDEQ Michigan Department of Environmental Quality

MSDS Material Safety Data Sheet

NA Not Applicable

NAAQS National Ambient Air Quality Standards

NESHAP National Emission Standard for Hazardous Air Pollutants

NSPS New Source Performance Standards

NSR New Source Review PS Performance Specification

PSD Prevention of Significant Deterioration

PTE Permanent Total Enclosure

PTI Permit to Install

RACT Reasonable Available Control Technology

ROP Renewable Operating Permit

SC Special Condition

SCR Selective Catalytic Reduction
SNCR Selective Non-Catalytic Reduction
SRN State Registration Number

TBD To Be Determined

TEQ Toxicity Equivalence Quotient

USEPA/EPA United States Environmental Protection Agency

VE Visible Emissions

^{*}For HVLP applicators, the pressure measured at the gun air cap shall not exceed 10 psig

POLLUTANT / MEASUREMENT ABBREVIATIONS

acfm Actual cubic feet per minute

BTU **British Thermal Unit** °C **Degrees Celsius** CO Carbon Monoxide

CO₂e Carbon Dioxide Equivalent dscf Dry standard cubic foot dscm Dry standard cubic meter °F Degrees Fahrenheit

Grains gr

HAP Hazardous Air Pollutant

Hg Mercury hr Hour

ΗP Horsepower H_2S Hydrogen Sulfide

kW Kilowatt lb Pound Meter m Milligram mg Millimeter mm MM Million MW Megawatts

NMOC Non-Methane Organic Compounds

Oxides of Nitrogen NO_x

Nanogram ng

PMParticulate Matter

Particulate Matter equal to or less than 10 microns in diameter PM10 Particulate Matter equal to or less than 2.5 microns in diameter PM2.5

Pounds per hour pph Parts per million ppm

Parts per million by volume ppmv ppmw Parts per million by weight

psia Pounds per square inch absolute Pounds per square inch gauge psig

Standard cubic feet scf

Seconds sec Sulfur Dioxide SO_2

TAC **Toxic Air Contaminant**

Temp Temperature

THC Total Hydrocarbons Tons per year tpy Microgram μg

μm Micrometer or Micron VOC Volatile Organic Compounds

Year yr

Edw. C. Levy Co. (B4243)

Permit No. 5-19

March 12, 2019

Page 4 of 11

GENERAL CONDITIONS

- 1. The process or process equipment covered by this permit shall not be reconstructed, relocated, or modified, unless a Permit to Install authorizing such action is issued by the Department, except to the extent such action is exempt from the Permit to Install requirements by any applicable rule. (R 336.1201(1))
- 2. If the installation, construction, reconstruction, relocation, or modification of the equipment for which this permit has been approved has not commenced within 18 months, or has been interrupted for 18 months, this permit shall become void unless otherwise authorized by the Department. Furthermore, the permittee or the designated authorized agent shall notify the Department via the Supervisor, Permit Section, Air Quality Division, Michigan Department of Environmental Quality, P.O. Box 30260, Lansing, Michigan 48909-7760, if it is decided not to pursue the installation, construction, reconstruction, relocation, or modification of the equipment allowed by this Permit to Install. (R 336.1201(4))
- 3. If this Permit to Install is issued for a process or process equipment located at a stationary source that is not subject to the Renewable Operating Permit program requirements pursuant to Rule 210 (R 336.1210), operation of the process or process equipment is allowed by this permit if the equipment performs in accordance with the terms and conditions of this Permit to Install. (R 336.1201(6)(b))
- 4. The Department may, after notice and opportunity for a hearing, revoke this Permit to Install if evidence indicates the process or process equipment is not performing in accordance with the terms and conditions of this permit or is violating the Department's rules or the Clean Air Act. (R 336.1201(8), Section 5510 of Act 451, PA 1994)
- 5. The terms and conditions of this Permit to Install shall apply to any person or legal entity that now or hereafter owns or operates the process or process equipment at the location authorized by this Permit to Install. If the new owner or operator submits a written request to the Department pursuant to Rule 219 and the Department approves the request, this permit will be amended to reflect the change of ownership or operational control. The request must include all of the information required by subrules (1)(a), (b), and (c) of Rule 219 and shall be sent to the District Supervisor, Air Quality Division, Michigan Department of Environmental Quality. (R 336.1219)
- 6. Operation of this equipment shall not result in the emission of an air contaminant which causes injurious effects to human health or safety, animal life, plant life of significant economic value, or property, or which causes unreasonable interference with the comfortable enjoyment of life and property. (R 336.1901)
- 7. The permittee shall provide notice of an abnormal condition, start-up, shutdown, or malfunction that results in emissions of a hazardous or toxic air pollutant which continue for more than one hour in excess of any applicable standard or limitation, or emissions of any air contaminant continuing for more than two hours in excess of an applicable standard or limitation, as required in Rule 912, to the Department. The notice shall be provided not later than two business days after start-up, shutdown, or discovery of the abnormal condition or malfunction. Written reports, if required, must be filed with the Department within 10 days after the start-up or shutdown occurred, within 10 days after the abnormal conditions or malfunction has been corrected, or within 30 days of discovery of the abnormal condition or malfunction, whichever is first. The written reports shall include all of the information required in Rule 912(5). (R 336.1912)
- 8. Approval of this permit does not exempt the permittee from complying with any future applicable requirements which may be promulgated under Part 55 of 1994 PA 451, as amended or the Federal Clean Air Act.
- Approval of this permit does not obviate the necessity of obtaining such permits or approvals from other units of government as required by law.
- 10. Operation of this equipment may be subject to other requirements of Part 55 of 1994 PA 451, as amended and the rules promulgated thereunder.

Edw. C. Levy Co. (B4243) Permit No. 5-19 March 12, 2019 Page 5 of 11

- 11. Except as provided in subrules (2) and (3) or unless the special conditions of the Permit to Install include an alternate opacity limit established pursuant to subrule (4) of Rule 301, the permittee shall not cause or permit to be discharged into the outer air from a process or process equipment a visible emission of density greater than the most stringent of the following. The grading of visible emissions shall be determined in accordance with Rule 303 (R 336.1303). (R 336.1301)
 - a) A six-minute average of 20 percent opacity, except for one six-minute average per hour of not more than 27 percent opacity.
 - b) A visible emission limit specified by an applicable federal new source performance standard.
 - c) A visible emission limit specified as a condition of this Permit to Install.
- 12. Collected air contaminants shall be removed as necessary to maintain the equipment at the required operating efficiency. The collection and disposal of air contaminants shall be performed in a manner so as to minimize the introduction of contaminants to the outer air. Transport of collected air contaminants in Priority I and II areas requires the use of material handling methods specified in Rule 370(2). (R 336.1370)
- 13. The Department may require the permittee to conduct acceptable performance tests, at the permittee's expense, in accordance with Rule 1001 and Rule 1003, under any of the conditions listed in Rule 1001. (R 336.2001)

EMISSION UNIT SPECIAL CONDITIONS

EMISSION UNIT SUMMARY TABLE

The descriptions provided below are for informational purposes and do not constitute enforceable conditions.

Emission Unit ID	Emission Unit Description (Including Process Equipment & Control Device(s))	Installation Date / Modification Date	Flexible Group ID
EULEVYPLANT6	Processing equipment associated with Levy Plant 6, including a plant feeder/magnetic separator, twelve conveyors including the bridge conveyor, a screen, and a crusher. Equipped with water spray system for air pollution control. It does not include equipment associated with EUCONVEYORSYSTEM and EUDEISTERSCREEN.	01/01/1971 9/19/2006 TBD	

Changes to the equipment described in this table are subject to the requirements of R 336.1201, except as allowed by R 336.1278 to R 336.1291.

EULEVYPLANT6 EMISSION UNIT CONDITIONS

DESCRIPTION

Processing equipment associated with Levy Plant 6, including a plant feeder/magnetic separator, twelve conveyors including the bridge conveyor, a screen and a crusher. It does not include equipment associated with EUCONVEYORSYSTEM and EUDEISTERSCREEN.

Flexible Group ID: NA

POLLUTION CONTROL EQUIPMENT

Water spray system

I. EMISSION LIMIT(S)

		Time Period /		Monitoring /	Underlying Applicable
Pollutant	Limit	Operating Scenario	Equipment	Testing Method	Requirements
1. PM10	0.73 pounds	Calendar day	EULEVYPLANT6	SC VI.1,2&4	40 CFR
	per hour	average			52.21(c)&(d)
2. PM10	0.64 tons per	Based on a 12	EULEVYPLANT6	SC VI.3&5	40 CFR
	year	month rolling time			52.21(c)&(d)
		period as determined			
		at the end of each			
		calendar month			
Particulate	2.03 pounds	Calendar day	EULEVYPLANT6	SC VI.1,2&4	40 CFR
Matter	per hour	average			52.21(c)&(d)
Particulate	1.79 tons per	Based on a 12	EULEVYPLANT6	SC VI.3&5	40 CFR
Matter	year	month rolling time			52.21(c)&(d)
		period as determined			
		at the end of each			
		calendar month			
5. Visible	10% opacity	6-Minute Average	Slag screening	SC VI.7,9&10	R 336.1301(1)(c)
Emissions			operations, conveyors		
			or transfer points on		
			conveyors		
6. Fugitive dust	5% opacity	3-Minute Average	Roadways, parking lots,	SC VI.8,9&10	Act 451, Section
			or storage piles,		5524, Paragraph (2)
			including any material		and Section 5525,
			handling activity at a		Paragraph (j)
			storage pile		

II. MATERIAL LIMIT(S)

Material	Limit	Time Period / Operating Scenario	Equipment	Monitoring / Testing Method	Underlying Applicable Requirements
 Slag processing 	400 tons per	Calendar day average	EULEVYPLANT6	SC VI.1&2	40 CFR
plant raw material	hour	_			52.21(c)&(d)
throughput					

Edw. C. Levy Co. (B4243)

Permit No. 5-19

March 12, 2019

Page 8 of 11

Limit	Time Period / Operating Scenario	Equipment	Monitoring / Testing Method	Underlying Applicable Requirements
704,000 tons	Based on a 12 month	EULEVYPLANT6	SC VI.3	40 CFR
per year	rolling time period as			52.21(c)&(d)
	determined at the end of			
	each calendar month			
Not more	Average of all samples	EULEVYPLANT6	SC V.1	R 336.1225
than 11	taken, not to exceed			
ppmw	three samples per			
	montha			
	704,000 tons per year Not more than 11	Limit Operating Scenario 704,000 tons per year Sased on a 12 month rolling time period as determined at the end of each calendar month Not more than 11 ppmw Average of all samples taken, not to exceed three samples per	Limit Operating Scenario Equipment 704,000 tons per year rolling time period as determined at the end of each calendar month Not more than 11 ppmw three samples per EQUIPMENT EULEVYPLANT6 EULEVYPLANT6	Limit Operating Scenario Equipment Testing Method 704,000 tons per year Political Pol

a. The permittee is not required to sample more than one time, as required by SC V.1. However, in the event the permittee takes more than one sample, only three samples may be taken in any month.

III. PROCESS/OPERATIONAL RESTRICTION(S)

- 1. The permittee shall maintain a minimum moisture content of 1.5 percent by weight in the raw materials less than three quarters of an inch in diameter and finished product less than three quarters of an inch in diameter. (40 CFR 52.21(c)&(d))
- 2. The permittee shall not operate the slag processing plant unless the adjustable stacker height mechanisms and water spray systems are installed, operated, and maintained to minimize fugitive dust emissions on crushers, screen, conveyors, and at all exit points in order to meet the visible emission and fugitive dust limits in SC.1. (40 CFR 52.21(c)&(d))
- 3. The permittee shall not crush and screen asbestos tailings or asbestos containing materials, as defined by the National Emission Standards for Hazardous Air Pollutants (40 CFR, 61.143) regulations, in the crushing plant. (40 CFR 52.21(c)&(d))
- 4. The permittee shall not operate the slag processing plant unless the program for continuous fugitive dust emissions control for the plant has been implemented and maintained. (40 CFR 52.21(c)&(d), R 336.1372, R 336.1901, Consent Order SIP 18-1993 (Revised 9/9/94))

IV. DESIGN/EQUIPMENT PARAMETER(S)

NA

V. TESTING/SAMPLING

Records shall be maintained on file for a period of five years. (R 336.1201(3))

 Within 60 days after permit issuance, the permittee shall verify the hexavalent chromium content of the raw materials (slag) used in EULEVYPLANT6 using method SW-846 7199 or another method acceptable to the AQD District Supervisor that is capable of accurately determining the hexavalent chromium content of the material being tested. The permittee must submit the test results to the AQD District Supervisor within 45 days of sample collection. (R 336.1225)

VI. MONITORING/RECORDKEEPING

Records shall be maintained on file for a period of five years. (R 336.1201(3))

- 1. The permittee shall monitor and record the daily tonnage of material throughput. The permittee shall keep all records on file at the facility and make them available to the Department upon request. (40 CFR 52.21(c)&((d))
- The permittee shall monitor and record the daily hours of operation of the slag processing plant. The permittee shall keep all records on file at the facility and make them available to the Department upon request. (40 CFR 52.21(c)&(d), R 336.1901)

Edw. C. Levy Co. (B4243)

Permit No. 5-19

March 12, 2019

Page 9 of 11

3. The permittee shall monitor and record the total material throughput of the slag processing plant on a monthly and 12-month rolling time period, as determined at the end of each calendar month. (40 CFR 52.21(c)&(d))

- 4. The permittee shall calculate and maintain records of the PM and PM10 hourly emissions based on the daily operating hours and daily throughput and appropriate AP-42 emission factors or other factors agreed upon by the AQD District Supervisor. The permittee shall keep all records on file at the facility and make them available to the Department upon request. (40 CFR 52.21(c)&(d))
- 5. The permittee shall keep, in a satisfactory manner, calculations determining the monthly and 12-month rolling time period mass emissions of PM and PM₁₀ as determined at the end of each calendar month. The permittee shall keep all records on file at the facility and make them available to the Department upon request. **(40 CFR 52.21(c)&(d))**
- 6. The permittee shall keep records as specified in the fugitive dust control program and as required under Consent Order SIP 18-1993, (Revised 9/9/94), Exhibit A, Addendum and Appendix A of this permit. The permittee shall keep all records on file at the facility and make them available to the Department upon request. (40 CFR 52.21(c)&(d))
- 7. The permittee shall perform a Method 9 certified visible emission observation of the plant feeder/magnetic separator, screen, crusher, or of the conveyor system at least once every two calendar weeks for a minimum of 15 minutes during representative operations. The permittee shall initiate corrective action upon observation of visible emissions in excess of the applicable visible emission limitation and shall keep a written or electronic record of each required observation and corrective action taken. The permittee shall keep all records on file at the facility and make them available to the Department upon request. (40 CFR 52.21(c)&(d))
- 8. The permittee shall perform a Method 9D certified visible emission observation of loading activities from a finished product storage pile into a truck at least once every two calendar weeks for a minimum of 15 minutes when the loading process is operating. The permittee shall initiate corrective action upon observation of visible emissions in excess of the applicable fugitive dust emission limitation and shall keep a written or electronic record of each required observation and corrective action taken. The permittee shall keep all records on file at the facility and make them available to the Department upon request. (40 CFR 52.21(c)&(d))
- 9. The permittee shall conduct periodic inspections for the purpose of determining the operational condition of the adjustable stacker height mechanisms, water spray systems, crushers, screen, conveyors and the bridge conveyor side shields (from both sides of the river), and if necessary, identify the reasons for malfunction or failure. These inspections shall be conducted immediately after observing visible emissions in excess of the visible emission limit, but not less frequently than at least once a month and the permittee shall keep a written or electronic record of each inspection and corrective action taken if any. The permittee shall keep all records on file at the facility and make them available to the Department upon request. (40 CFR 52.21(c)&(d))
- 10. Permittee shall sample each finished product storage pile to determine the minimum moisture content by weight on a weekly basis. The sampling procedure, averaging period for determining the moisture content of each finished product, and corrective actions that will be taken if the moisture content is below the required minimum, shall be submitted to the AQD District Supervisor for review and approval. Records of minimum moisture content sampling and corrective actions taken, if applicable, shall be maintained. After six weekly samples, the permittee may petition to the Department to reduce the sampling frequency to monthly. This petition must be submitted in writing and approved by the AQD District Supervisor. (40 CFR 52.21(c)&(d))
- 11. The permittee shall keep, in a satisfactory manner, records of the hexavalent chromium content of each raw material sample used in EULEVYPLANT6. The permittee shall keep all records on file at the facility and make them available to the Department upon request. (R 336.1225)

Edw. C. Levy Co. (B4243) Permit No. 5-19

VII. REPORTING

1. Within 30 days after completion of the installation, construction, reconstruction, relocation, or modification authorized by this Permit to Install, the permittee or the authorized agent pursuant to Rule 204, shall notify the AQD District Supervisor, in writing, of the completion of the activity. Completion of the installation, construction, reconstruction, relocation, or modification is considered to occur not later than commencement of trial operation of the crusher. (R 336.1201(7)(a))

VIII. STACK/VENT RESTRICTION(S)

NA

IX. OTHER REQUIREMENT(S)

- 1. Within 30 days of issuance of this permit, the permittee shall label the EULEVYPLANT6 equipment according to a method acceptable to the AQD District Supervisor. Within seven days of completing the labeling, the permittee shall notify the AQD District Supervisor, in writing, as to the date the labeling was completed. (R 336.1201)
- 2. This permit shall be terminated on and after March 12, 2021. (R 336.1201(3))

Footnotes:

¹ This condition is state only enforceable and was established pursuant to Rule 201(1)(b).

APPENDIX A

The permittee shall use the following approved formats and procedures for the recordkeeping requirements referenced in Special Condition VI.6. Alternative formats must be approved by the AQD District Supervisor.

4.1 Required Records for Fugitive Dust Sources

- A. Unpaved Roads / Lots
 - 1. Date of Treatment
 - 2. Control Measure Used
 - 3. Responsible Person's Initial
 - 4. Name of Product Applied
 - 5. Amount of Solution / Water Applied
 - 6. Dilution Ratio
 - 7. Road Segment / Lot Identification
- B. Paved Roads / Lots
 - 1. Date of Treatment
 - 2. Control Measure Used
 - 3. Responsible Person's Initial
 - 4. Road Segment / Lot Identification
- C. Storage Piles / Material Handling
 - 1. Date of Treatment
 - 2. Control Measure Used
 - 3. Responsible Person's Initial
 - 4. Dilution Ratio
 - 5. Amount of Dust Suppressant / Water Applied
 - 6. Identification of Pile / Material Handling Operation Treated
 - 7. Equipment Used
- D. Optional Records
 - 1. Precipitation
 - 2. Temperature
 - 3. Wind Direction and Velocity

This information is required by Article II, Chapter 1, part 55 (Air Pollution Control) of P.A. 451 of 1994, as amended, and the Federal Clean Air Act of 1990. Failure to obtain a permit required by Part 55 may result in penalties and/or imprisonment. Please type or print clearly. Refer to instructions for additional information to complete this form.

	SRN: B4243	Section Number (if app	olicable):
Additional Information ID AI-DEISTERSCREEN			
Additional Information			
2. Is This Information Confidential?		☐ Yes ⊠ No	
Attached is PTI 45-20 issued 5-29-2020 that is prop the mark-up copy of the ROP.	osed for inclusion in t	he ROP. Requested changes	are included in
			Page 1 of 9

Michigan Department of Environment, Great Lakes, and Energy - Air Quality Division

EGLE

PERMIT TO INSTALL

Table of Contents

COMMON ACRONYMS	2
POLLUTANT / MEASUREMENT ABBREVIATIONS	3
GENERAL CONDITIONS	
EMISSION UNIT SPECIAL CONDITIONS	
EMISSION UNIT SUMMARY TABLE	
EUDEISTERSCREEN	

COMMON ACRONYMS

AQD Air Quality Division

BACT Best Available Control Technology

CAA Clean Air Act

CAM Compliance Assurance Monitoring
CEMS Continuous Emission Monitoring System

CFR Code of Federal Regulations

COMS Continuous Opacity Monitoring System

Department/department/EGLE Michigan Department of Environment, Great Lakes, and Energy

EU Emission Unit FG Flexible Group

GACS Gallons of Applied Coating Solids

GC General Condition
GHGs Greenhouse Gases

HVLP High Volume Low Pressure*

ID Identification

IRSL Initial Risk Screening Level
ITSL Initial Threshold Screening Level
LAER Lowest Achievable Emission Rate
MACT Maximum Achievable Control Technology
MAERS Michigan Air Emissions Reporting System

MAP Malfunction Abatement Plan MSDS Material Safety Data Sheet

NA Not Applicable

NAAQS National Ambient Air Quality Standards

NESHAP National Emission Standard for Hazardous Air Pollutants

NSPS New Source Performance Standards

NSR New Source Review
PS Performance Specification

PSD Prevention of Significant Deterioration

PTE Permanent Total Enclosure

PTI Permit to Install

RACT Reasonable Available Control Technology

ROP Renewable Operating Permit

SC Special Condition

SCRSelective Catalytic ReductionSNCRSelective Non-Catalytic ReductionSRNState Registration Number

TBD To Be Determined

TEQ Toxicity Equivalence Quotient

USEPA/EPA United States Environmental Protection Agency

VE Visible Emissions

^{*}For HVLP applicators, the pressure measured at the gun air cap shall not exceed 10 psig

POLLUTANT / MEASUREMENT ABBREVIATIONS

acfm Actual cubic feet per minute

BTU British Thermal Unit
°C Degrees Celsius
CO Carbon Monoxide

CO2e Carbon Dioxide Equivalent dscf Dry standard cubic foot dscm Dry standard cubic meter Pegrees Fahrenheit

gr Grains

HAP Hazardous Air Pollutant

Hg Mercury hr Hour

HP Horsepower Hydrogen Sulfide

kW Kilowatt

lb Pound

m Meter

mg Milligram

mm Millimeter

MM Million

MW Megawatts

NMOC Non-Methane Organic Compounds

NO_x Oxides of Nitrogen

ng Nanogram

PM Particulate Matter

PM10 Particulate Matter equal to or less than 10 microns in diameter PM2.5 Particulate Matter equal to or less than 2.5 microns in diameter

pph Pounds per hour ppm Parts per million

ppmv Parts per million by volume
ppmw Parts per million by weight
psia Pounds per square inch absolute
psig Pounds per square inch gauge

scf Standard cubic feet

sec Seconds SUlfur Dioxide

TAC Toxic Air Contaminant

Temp Temperature
THC Total Hydrocarbons
tpy Tons per year
µg Microgram

μm Micrometer or Micron

VOC Volatile Organic Compounds

yr Year

GENERAL CONDITIONS

- 1. The process or process equipment covered by this permit shall not be reconstructed, relocated, or modified, unless a Permit to Install authorizing such action is issued by the Department, except to the extent such action is exempt from the Permit to Install requirements by any applicable rule. (R 336.1201(1))
- 2. If the installation, construction, reconstruction, relocation, or modification of the equipment for which this permit has been approved has not commenced within 18 months, or has been interrupted for 18 months, this permit shall become void unless otherwise authorized by the Department. Furthermore, the permittee or the designated authorized agent shall notify the Department via the Supervisor, Permit Section, Air Quality Division, Michigan Department of Environment, Great Lakes, and Energy, P.O. Box 30260, Lansing, Michigan 48909-7760, if it is decided not to pursue the installation, construction, reconstruction, relocation, or modification of the equipment allowed by this Permit to Install. (R 336.1201(4))
- 3. If this Permit to Install is issued for a process or process equipment located at a stationary source that is not subject to the Renewable Operating Permit program requirements pursuant to Rule 210 (R 336.1210), operation of the process or process equipment is allowed by this permit if the equipment performs in accordance with the terms and conditions of this Permit to Install. (R 336.1201(6)(b))
- 4. The Department may, after notice and opportunity for a hearing, revoke this Permit to Install if evidence indicates the process or process equipment is not performing in accordance with the terms and conditions of this permit or is violating the Department's rules or the Clean Air Act. (R 336.1201(8), Section 5510 of Act 451, PA 1994)
- 5. The terms and conditions of this Permit to Install shall apply to any person or legal entity that now or hereafter owns or operates the process or process equipment at the location authorized by this Permit to Install. If the new owner or operator submits a written request to the Department pursuant to Rule 219 and the Department approves the request, this permit will be amended to reflect the change of ownership or operational control. The request must include all of the information required by subrules (1)(a), (b), and (c) of Rule 219 and shall be sent to the District Supervisor, Air Quality Division, Michigan Department of Environment, Great Lakes, and Energy. (R 336.1219)
- 6. Operation of this equipment shall not result in the emission of an air contaminant which causes injurious effects to human health or safety, animal life, plant life of significant economic value, or property, or which causes unreasonable interference with the comfortable enjoyment of life and property. (R 336.1901)
- 7. The permittee shall provide notice of an abnormal condition, start-up, shutdown, or malfunction that results in emissions of a hazardous or toxic air pollutant which continue for more than one hour in excess of any applicable standard or limitation, or emissions of any air contaminant continuing for more than two hours in excess of an applicable standard or limitation, as required in Rule 912, to the Department. The notice shall be provided not later than two business days after start-up, shutdown, or discovery of the abnormal condition or malfunction. Written reports, if required, must be filed with the Department within 10 days after the start-up or shutdown occurred, within 10 days after the abnormal conditions or malfunction has been corrected, or within 30 days of discovery of the abnormal condition or malfunction, whichever is first. The written reports shall include all of the information required in Rule 912(5). (R 336.1912)
- 8. Approval of this permit does not exempt the permittee from complying with any future applicable requirements which may be promulgated under Part 55 of 1994 PA 451, as amended or the Federal Clean Air Act.
- 9. Approval of this permit does not obviate the necessity of obtaining such permits or approvals from other units of government as required by law.
- 10. Operation of this equipment may be subject to other requirements of Part 55 of 1994 PA 451, as amended and the rules promulgated thereunder.

- 11. Except as provided in subrules (2) and (3) or unless the special conditions of the Permit to Install include an alternate opacity limit established pursuant to subrule (4) of Rule 301, the permittee shall not cause or permit to be discharged into the outer air from a process or process equipment a visible emission of density greater than the most stringent of the following. The grading of visible emissions shall be determined in accordance with Rule 303 (R 336.1303). (R 336.1301)
 - a) A six-minute average of 20 percent opacity, except for one six-minute average per hour of not more than 27 percent opacity.
 - b) A visible emission limit specified by an applicable federal new source performance standard.
 - c) A visible emission limit specified as a condition of this Permit to Install.
- 12. Collected air contaminants shall be removed as necessary to maintain the equipment at the required operating efficiency. The collection and disposal of air contaminants shall be performed in a manner so as to minimize the introduction of contaminants to the outer air. Transport of collected air contaminants in Priority I and II areas requires the use of material handling methods specified in Rule 370(2). (R 336.1370)
- 13. The Department may require the permittee to conduct acceptable performance tests, at the permittee's expense, in accordance with Rule 1001 and Rule 1003, under any of the conditions listed in Rule 1001. (R 336.2001)

EMISSION UNIT SPECIAL CONDITIONS

EMISSION UNIT SUMMARY TABLE

The descriptions provided below are for informational purposes and do not constitute enforceable conditions.

Emission Unit ID	Emission Unit Description (Including Process Equipment & Control Device(s))	Installation Date / Modification Date	Flexible Group ID
EUDEISTERSCREEN	A 350 Ton Per Hour Deister Screen designed to separate slag and related materials into various finished product sizes. This emission unit includes nine conveyors and three knuckle conveyors. All but two conveyors are located downstream of the screen. Equipped with water spray system and adjustable stacker height mechanism for air pollution control.	04/17/1995 / 04/2020	NA

Changes to the equipment described in this table are subject to the requirements of R 336.1201, except as allowed by R 336.1278 to R 336.1291.

EUDEISTERSCREEN EMISSION UNIT CONDITIONS

DESCRIPTION

A 350 Ton Per Hour Deister Screen designed to separate slag and related materials into various finished product sizes. This emission unit includes nine conveyors and three knuckle conveyors. All but two conveyors are located downstream of the screen.

Flexible Group ID: NA

POLLUTION CONTROL EQUIPMENT

Equipped with water spray system and adjustable stacker height mechanism for air pollution control.

I. EMISSION LIMIT(S)

Pollutant	Limit	Time Period/ Operating Scenario	Equipment	Monitoring/ Testing Method	Underlying Applicable Requirements
Visible emissions	10% opacity	6-Minute Average	EUDEISTERSCREEN	SC VI.4, SC VI.5	R 336.1301(1)(c)

II. MATERIAL LIMIT(S)

Material	Limit	Time Period/ Operating Scenario	Equipment	Monitoring/ Testing Method	Underlying Applicable Requirements
Material throughput	350 tons per hour	Hourly	EUDEISTERSCREEN	SC VI.1, SC VI.2	R 336.1301
Material throughput	616,000 tons per year	12-month rolling time period as determined at the end of each calendar month	EUDEISTERSCREEN	SC VI.3	R 336.1205

III. PROCESS/OPERATIONAL RESTRICTION(S)

1. Materials shall be wetted with water sprays to minimize the fugitive emissions prior to entering the screening operations of EUDEISTERSCREEN. (R 336.1301(1)(c)

IV. DESIGN/EQUIPMENT PARAMETER(S)

1. The permittee shall equip and maintain EUDEISTERSCREEN with water sprays for fugitive dust control. (R 336.1205, R 336.1301(1)(c))

V. TESTING/SAMPLING

Records shall be maintained on file for a period of five years. (R 336.1201(3))

NA

VI. MONITORING/RECORDKEEPING

Records shall be maintained on file for a period of five years. (R 336.1201(3))

- 1. The permittee shall monitor and record the hourly tonnage of material throughput for EUDEISTERSCREEN. (R 336.1205, R 336.1301)
- 2. The permittee shall monitor and record the daily hours of operation of EUDEISTERSCREEN. (R 336.1205, R 336.1301)
- 3. The permittee shall monitor and record the total material throughput of EUDEISTERSCREEN on a monthly and 12-month rolling time period as determined at the end of each calendar month. (R 336.1205)
- 4. The permittee shall perform a Method 9 certified visible emission observation of a representative operating conveyor of EUDEISTERSCREEN at least once every two calendar weeks for a minimum of 15 minutes during screening operation. The permittee shall initiate corrective action upon observation of visible emissions in excess of the visible emission limitation in SC I.1 and shall keep a written or electronic record of each required observation and corrective action taken. (R 336.1205, R 336.1301)
- 5. The permittee shall activate the water sprays if visible emissions are observed during the regular non-certified visible emissions observations that are required to occur at least 5 days per week during representative operations, excluding non-operating days, during March through October. The permittee shall keep a record of corrective actions taken, if other than water sprays. (R 336.1205, R 336.1301)

VII. REPORTING

NA

VIII. STACK/VENT RESTRICTION(S)

NA

IX. OTHER REQUIREMENT(S)

NA

This information is required by Article II, Chapter 1, part 55 (Air Pollution Control) of P.A. 451 of 1994, as amended, and the Federal Clean Air Act of 1990. Failure to obtain a permit required by Part 55 may result in penalties and/or imprisonment. Please type or print clearly. Refer to instructions for additional information to complete this form.

	SRN: B4243	Section Number (if applicable):
Additional Information ID AI-COMBUSTION		

Additional Information	
2. Is This Information Confidential?	☐ Yes ⊠ No

The facility has the following small non-emergency, portable compression ignition engines at the facility that are exempt from permitting per Rule 285 (g), but units have RICE MACT applicability. The facility proposes that all units be included in a flex group called FGRICEMACT. A description of each unit with its Potential to Emit (PTE) is summarized in Table 1 - 5 below. All units have PTE based on 8,760 hrs per year and usage of ultra-low sulfur diesel fuel. Units installed in 2019.

Table 1. Engine Description

UNIT NAME	DESCRIPTION
EURICECRUSHER	300 hp diesel-fired tier 3 generator that provides support power to portable crusher. Exempt per Rule 285 (g) with RICE MACT applicability. Exempt per Rule 285 (g) with RICE MACT applicability. Installed in 2019 and reported to MAERS.
EUFEEDERSTACKERGEN	100 hp portable diesel-fired tier 4 engine that provides support power to facility processes (Detroit side feeder-stacker). Exempt per Rule 285 (g) with RICE MACT applicability.
EUFEEDERMAGSEPARATORGEN	150 hp portable diesel-fired tier 3 engine that provides support power to facility processes (Levy Plant 6). Exempt per Rule 285 (g) with RICE MACT applicability.
EUSLAGCONVEYORGEN1	74 hp portable diesel-fired tier 4 engine that provides support power to facility processes (Slag plant side conveyor). Exempt per Rule 285 (g) with RICE MACT applicability.
EUSLAGCONVEYORGEN2	74 hp portable diesel-fired tier 4 engine that provides support power to facility processes (Slag plant side conveyor). Exempt per Rule 285 (g) with RICE MACT applicability.
EULIGHTGENS	7 - 27 hp portable diesel-fired engines that provides support portable light towers. Exempt per Rule 285 (g) with RICE MACT applicability.
EUSLAGSTACKERGEN	100 hp portable diesel-fired tier 4 engine that provides support power to facility processes (Slag plant side stacker). Exempt per Rule 285 (g) with RICE MACT applicability.
EUSLAGSCREENGEN	111 hp portable diesel-fired tier 4 engine that provides support power to facility processes (Slag plant side screen). Exempt per Rule 285 (g) with RICE MACT



This information is required by Article II, Chapter 1, part 55 (Air Pollution Control) of P.A. 451 of 1994, as amended, and the Federal Clean Air Act of 1990. Failure to obtain a permit required by Part 55 may result in penalties and/or imprisonment. Please type or print clearly. Refer to instructions for additional information to complete this form.

		SRN: B4243	Section Number (if applicable):
Additional Information ID AI-COMBUSTION			
Additional Information			
2. Is This Information Confidential)		☐ Yes ⊠ No
UNIT NAME	DESCRIPTION		

Table 2. Engine Size and Tier

	Engine Details			
ROP Name	Location	Levy Name	Size (hp)	Tier
EUFEEDERSTACKERGEN	Detroit Side	Edge FTS65	100	4
EUFEEDERMAGSEPARATOR	Debris Processing		450	
GEN	(Slag Plant)	CEC Feeder	150	3
EULIGHTGENS	Light Stands	Light Rigs (7 units)	189 total	4
EURICECRUSHER	Slag Plant	Metso Crusher	300	3
EUSLAGCONVEYGEN1	Slag Plant	McCloskey ST100	74	4
EUSLAGSCREENGEN	Slag Plant	Finlay Screen 684	111	4
EUSLAGSTACKERGEN	Slag Plant	Edge FTS Stacker	100	4
EUSLAGCONVEYGEN2	Slag Plant	McCloskey ST100	74	4



This information is required by Article II, Chapter 1, part 55 (Air Pollution Control) of P.A. 451 of 1994, as amended, and the Federal Clean Air Act of 1990. Failure to obtain a permit required by Part 55 may result in penalties and/or imprisonment. Please type or print clearly. Refer to instructions for additional information to complete this form.

			SR	N: B4243	Section	n Number (i	f applicable	e):
Additional Information Al-COMBUSTION	ID		I		I			
Additional Information	on							
2. Is This Information	Confidential?					Yes ⊠ No		
Table 3. Emission Fac	tor Summary							
	ENGINES			E	mission Fac	tors (g/KW-	hr) ¹	
ROP Name	Location	Levy Name	NOx	CO	PM10	PM2.5	SO2	VOC
EUFEEDERSTACKERGEN	Detroit Side	Edge FTS65	0.40	3.50	0.02	0.02	0.007	0.19
	Dobris					1	1	

4.00

0.40

4.00

0.40

0.40

0.40

0.40

5.00

3.50

5.00

3.50

3.50

3.50

3.50

0.30

0.02

0.30

0.02

0.02

0.02

0.02

0.007

0.007

0.007

0.007

0.007

0.007

0.007

1.50

0.19

1.50

0.19

0.19

0.19

0.19

0.30

0.02

0.30

0.02

0.02

0.02

0.02



EUFEEDERMAG

SEPARATORGEN

EULIGHTGENS

EURICECRUSHER

EUSLAGCONVEYGEN1

EUSLAGSCREENGEN

EUSLAGSTACKERGEN

EUSLAGCONVEYGEN2

Processing

(Slag Plant)

Light Stands

Slag Plant

Slag Plant

Slag Plant

Slag Plant

Slag Plant

CEC Feeder

Light Rigs (7 units)

Metso Crusher

McCloskey ST100

Finlay Screen 684

Edge FTS Stacker

McCloskey ST100

This information is required by Article II, Chapter 1, part 55 (Air Pollution Control) of P.A. 451 of 1994, as amended, and the Federal Clean Air Act of 1990. Failure to obtain a permit required by Part 55 may result in penalties and/or imprisonment. Please type or print clearly. Refer to instructions for additional information to complete this form.

			SRN: B4243			Section Number (if applicable):			
Additional Information AI-COMBUSTION	ID								
Additional Informatio	 on								
2. Is This Information	Confidential?					☐ Yes ⊠	No		
able 4. Potential to E	mit Summary								
	ENGINES			Annua	l Potent	ial To Emit (To	ns/Year)		
ROP Name	Location	Levy Name	NOx	CO	PM10	0 PM2.5	SO2	VOC	
EUFEEDERSTACKERGEN	Detroit Side	Edge FTS65	0.3	2.5	0.01	0.01	0.01	0.1	
EUFEEDERMAG SEPARATORGEN	Debris Processing (Slag Plant)	CEC Feeder	4.3	5.4	0.3	0.3	0.01	1.6	
EULIGHTGENS	Light Stands	Light Rigs (7 units – 27 hp each)	0.5	4.7	0.027	7 0.027	0.010	0.26	
EURICECRUSHER	Slag Plant	Metso Crusher	8.6	10.8	0.6	0.6	0.016	3.2	
EUSLAGCONVEYGEN1	Slag Plant	McCloskey ST100	0.2	1.9	0.01	0.01	0.004	0.1	
EUSLAGSCREENGEN	Slag Plant	Finlay Screen 684	0.3	2.8	0.02	0.02	0.01	0.2	
EUSLAGSTACKERGEN	Slag Plant	Edge FTS Stacker	0.3	2.5	0.01	0.01	0.01	0.1	
EUSLAGCONVEYGEN2	Slag Plant	McCloskey ST100	0.2	1.9	0.01	0.01	0.00	0.1	
1. All engines assume ope	eration up to 8,76	50 hours per year.							



This information is required by Article II, Chapter 1, part 55 (Air Pollution Control) of P.A. 451 of 1994, as amended, and the Federal Clean Air Act of 1990. Failure to obtain a permit required by Part 55 may result in penalties and/or imprisonment. Please type or print clearly. Refer to instructions for additional information to complete this form.

	SRN: B4243	Section Number (if applicable):	
Additional Information ID AI-COMBUSTION	1		
Additional Information			

Additional Information	
2. Is This Information Confidential?	☐ Yes ⊠ No

Table 5. Hazardous Air Pollutants Potential to Emit Summary

Ei	NGINES		Annual HAP Potential To Emit (Tons/Year)				Year)	
ROP Name	Location	Size (hp)	Benzene	Toluene	Xylene	Formaldehyde	Acetalde hyde	Total PAH
EUFEEDERSTACKERGEN	Detroit Side	100	6.53E-04	2.86E-04	2.00E-04	8.26E-04	5.37E-04	5.37E- 04
EUFEEDERMAG SEPARATORGEN	Debris Processing (Slag Plant)	150	9.80E-04	4.29E-04	2.99E-04	1.24E-03	8.05E-04	8.05E- 04
EULIGHTGENS	Light Stands (7)	189	1.23E-03	5.41E-04	3.77E-04	1.56E-03	1.01E-03	1.01E- 03
EURICECRUSHER	Slag Plant	300	1.96E-03	8.59E-04	5.99E-04	2.48E-03	1.61E-03	1.61E- 03
EUSLAGCONVEYGEN1	Slag Plant	74	4.83E-04	2.12E-04	1.48E-04	6.11E-04	3.97E-04	3.97E- 04
EUSLAGSCREENGEN	Slag Plant	111	7.25E-04	3.18E-04	2.21E-04	9.17E-04	5.96E-04	5.96E- 04
EUSLAGSTACKERGEN	Slag Plant	100	6.53E-04	2.86E-04	2.00E-04	8.26E-04	5.37E-04	5.37E- 04
EUSLAGCONVEYGEN2	Slag Plant	74	4.83E-04	2.12E-04	1.48E-04	6.11E-04	3.97E-04	3.97E- 04
Total		1098	0.007	0.003	0.002	0.009	0.006	0.006

^{1.} All engines assume operation up to 8,760 hrs per yr.

^{2.} Assume 7,000 BTU/hp-hr.

Hazardous Air	Emission Factor ¹			
Pollutants	(lb/ MMBTU)			
Benzene	0.000933			
Toluene	0.000409			
Xylene	0.000285			
Formaldehyde	0.00118			
Acetaldehyde	0.000767			
Total PAH	0.000168			

^{1.} Emission factors from AP-42 Table 3.3.2 for diesel-fired (SCC 2-02-001-02) source.

EGLE

EUSLAGCONVEYGEN2

RENEWABLE OPERATING PERMIT APPLICATION AI-001: ADDITIONAL INFORMATION

This information is required by Article II, Chapter 1, part 55 (Air Pollution Control) of P.A. 451 of 1994, as amended, and the Federal Clean Air Act of 1990. Failure to obtain a permit required by Part 55 may result in penalties and/or imprisonment. Please type or print clearly. Refer to instructions for additional information to complete this form.

	SRN: B4243	Section Number (if applicable):
Additional Information ID AI-MAERS	1	
Additional Information		
2. Is This Information Confidential?		☐ Yes ⊠ No
3. Narrative Emissions for 2019 were not submitted to MAERS f following exempt engines: EUFEEDERSTACKERG EUFEEDERMAGSEPARATORGEN, EULIGHTGEN EUSLAGSCREENGEN, EUSLAGSTACKERGEN, E Emissions were not required to be reported because Rule 285 (g) and are less than 300 hp. Emissions f these PTI and MAERS exempt engines on MAERS	EN, NS, EUSLAGCONVEYGE EUSLAGCONVEYGEN2 the units are exempt perform 2019 are included for	ΞN1, er
Attached are the following MAERS documents: - MAERS Report for RY 2019 - Hard copy MAERS emissions forms for: - EUFEEDERSTACKERGEN - EUFEEDERMAGSEPARATORGEN - EULIGHTGENS - EUSLAGCONVEYGEN1 - EUSLAGSCREENGEN - FUSI AGSTACKERGEN		



2019 Source Form

Form Type	Source		AQD Source	ID (SRN)	B4243
SOURCE IDE	NTIFICATION				
Source Name	EDW C L	EVY CO PLAN	Т 6		
NAICS Code	327992		Portable		No
Physical Addre	ess (Street Address 1)		L	13800 MELI	ON AVE
Physical Addre	ess (Street Address 2)				
County	WAYNE	City	DETROIT	Zip Code	48217-
Latitude	42.2912 Decimal D	egrees	Longitude		-83.158725 Decimal Degrees
Horizontal Coll	ection Method	001	l .		
Source Map So	cale Number		Horizontal A	ccuracy Measure	e 20 Meters
Horizontal Refe	erence Datum Code	03	Reference F	Point Code	102
Principal Prod	uct SLAG		<u> </u>	Number of E	imployees 50
Employer Fed	eral Identification Number	3812	253012		
OWNER INFO	PRMATION				
Owner Name	Edw. C.	Levy Co.			
Mailing Addres	ss (Street Address 1)		8800 Dix		
Mailing Addres	ss (Street Address 2)				
g :u. o.	(
City	Detroit		State/Pro vir	ice	MI
Country	USA		Zip or Postal	Code	48209-



FORM REFERENCE

Michigan Department of Environmental Quality - Air Quality Division Michigan Air Emissions Reporting System (MAERS)

2019 Contact Form

Form Type	Contact	AQD Source	ce ID (SRN)	B4243			
	ONT 4 OT (DD/44 5)	() INICODIA					
EMISSION INVENTORY CO	ONTACT (PRIMARY	() INFORMAT	ION				
Contact First Name, Middle Ir	nitial	Matt		Contact	Last Name	Perko	
Contact Title	Environmental E	Engineer					
Mailing Address (Street Address	ess 1)		13800 MEL	LON AVE			
Mailing Address (Street Address	ess 2)						
City Detroit	State/Province	MI	Country	USA	Zip Code	48217	
E-Mail Address (if available)	mpe	rko@edwcle	 vy.net				
Telephone Number	(313) 8204057 Telephone Extension						
Fax Number	0						
EMISSION INVENTORY C Contact First Name, Middle Ir	•	ARY) INFOR	MATION	Contact	Last Name	Green	
Contact Title	Director of EHS			•			
Mailing Address (Street Address	ess 1)		51445 W. 1	2 Mile Road	d		
Mailing Address (Street Address	ess 2)						
City Wixom	State/Province	MI	Country	USA	Zip Code	48393	
E-Mail Address (if available)	<u> </u>	en@edwclev	y.net				
Telephone Number	(313) 6900139		Telephone Extension				
relephone Number	(0.0) 0000.00		•				



Fax Number

Michigan Department of Environmental Quality - Air Quality Division Michigan Air Emissions Reporting System (MAERS)

2019 Contact Form

Authorized under 1994 P.A. 451, as amended. Completion of information is required. Civil and/or criminal penalties possible for providing false information.

FORM REFERENCE									
Form Type	Contact	AQD Source	ID (SRN)	B4243					
FEE INVOICE CONTACT INF	ORMATION (Fee S	ubject Facili	ties Only)						
Contact First Name, Middle Initia		Contact Last Name Green							
Contact Title	Director of EHS								
Mailing Address (Street Address	s 1)		51445 W. 12	Mile Road					
Mailing Address (Street Address	s 2)								
City Wixom	State/Province	MI	Country	USA	Zip Code	48393			
E-Mail Address (if available) aramsdell@edwclevy.net									
Telephone Number	(313) 6900139 Telephone Extension								

(248) 3499007



2019 Emission Unit Form

FORM REFERENCE					
Form Type Emission Unit		AQD Source	ID (SRN)	B4243	
EMISSION UNIT IDENTIFICATION					
AQD Emission Unit ID EU00	01	EU ID		EULEVYPL	ANT6
NAICS Code (if different from Source	Form)	327992			
Installation Date MM/DD/YYYY	07/01/19	997	Dismantle D	Pate MM/DD/YY	YY
Emission Unit Description - (Include P Control Devices)	rocess Equipme	nt and	including a a crusher. pollution co	grizzly feede Equipped wit ontrol. It does	ssociated with Levy Plant 6, r, seven conveyors, two screens and h water spray system for air s not include equipment associated TEM and EUDEISTERSCREEN.
Emission Unit Type			Other proce	ess equipmen	nt
Is this a combustion source?			N		
Is this combustion source used to gen	erate electricity?	•			
Design Capacity	Design	Design Capacity Numerator Design Capacity Denominator			
Maximum Nameplate Capacity	•				Megawatts
RULE 201 APPLICABILITY					
Grandfathered? N					
Exempt from Rule 201? N		If Yes, Rule	Number		
If Rule 201 Exempt, Is Throughput Be	low Reporting Th	nresholds?			
Permit? Y		If Yes, Enter	the Permit No	umber	MI-ROP-B4243-2009
Is This Emission Unit Required To Re	port Emissions T	o MAERS Fo	r This Reportin	ng Year?	Y
		CONTRO	L DEVICE/	'C\	
21. Control Device Code DU	JST SUP	CONTRO	L DEVICE((S)	
21. Control Device Code D	JOI 30P				
	E	MISSION I	JNIT STAC	K(S)	



2019 Emission Unit Form

Authorized under 1994 P.A. 451, as amended. Completion of information is required. Civil and/or criminal penalties possible for providing false information.

FORM REFERI	ENCE							
Form Type	Emissio	n Unit		AQD Sour	ce ID (SRN)	B4243		
			•					
EMISSION UNIT	IDENTIFICA	TION						
AQD Emission U	Jnit ID	EU0005		EU ID		EUCON	VEYORSYSTEM	
NAICS Code (if	different from	Source Form)						
Installation Date	MM/DD/YYY	Υ	09/19/20	006	Dismantle	Date MM/DD/	YYYY	
Emission Unit D Control Devices)	escription - (I	nclude Process	s Equipmer	nt and	(EUDEISTI materials to water spraconveyors	ERSCREEN to finished ny system fo	ed downstream of the Deister So)), designed to transfer slag and product stockpiles. Equipped w or air pollution control. Addition ownstream of the Deister Screen unit.	related ith al
Emission Unit Ty	ype				Conveyor			
Is this a combus	tion source?				N			
Is this combustion	on source use	ed to generate of	electricity?					
Design Capacity	1		Design (Capacity Nu	ımerator		Design Capacity Denominator	
Maximum Name	plate Capaci	ty					Megawatts	
RULE 201 AP	PLICABIL	ITY						
Grandfathered?		N						
Exempt from Ru	le 201?	N		If Yes, Ru	e Number			
If Rule 201 Exer	npt, Is Throu	ghput Below Re	eporting Th	resholds?				
Permit?	Υ			If Yes, Ent	er the Permit N	lumber	MI-ROP-B4243-2009	
Is This Emission	Unit Require	ed To Report Er	missions T	o MAERS F	or This Report	ing Year?	Υ	
				CONTO	OL DE\//05	·(O)		
				CONTR	OL DEVICE	(5)		
21. Control Device	ce Code	DUST S	SUP					

EMISSION UNIT STACK(S)



2019 Emission Unit Form

Authorized under 1994 P.A. 451, as amended. Completion of information is required. Civil and/or criminal penalties possible for providing false information.

FORM REFERENCE					
Form Type Emission Unit	AQD Source	ce ID (SRN) B4243			
	•				
EMISSION UNIT IDENTIFICATION					
AQD Emission Unit ID EU0006	EU ID	EUDEIST	ERSCREEN		
NAICS Code (if different from Source Form))				
Installation Date MM/DD/YYYY	04/17/1995	Dismantle Date MM/DD/Y	YYY		
Emission Unit Description - (Include Proces Control Devices)	s Equipment and	and related materials in This emission unit included knuckle conveyors all downstream of the screen	ster Screen designed to separate slag nto various finished product sizes. udes seven conveyors and four but one conveyor is located een. Equipped with water spray and ght mechanism for air pollution		
Emission Unit Type		Screen			
Is this a combustion source?		N			
Is this combustion source used to generate	electricity?				
Design Capacity	Design Capacity Nu	umerator	Design Capacity Denominator		
Maximum Nameplate Capacity			Megawatts		
RULE 201 APPLICABILITY					
Grandfathered?					
Exempt from Rule 201? N	If Yes, Rule Number				
If Rule 201 Exempt, Is Throughput Below R	eporting Thresholds?				
Permit? Y	If Yes, Ent	er the Permit Number	MI-ROP-B4243-2009		
Is This Emission Unit Required To Report E	missions To MAERS F	or This Reporting Year?	Υ		
24 Control Daviso Code BUST		OL DEVICE(S)			
21. Control Device Code DUST \$	5UP				

EMISSION UNIT STACK(S)



2019 Emission Unit Form

FORM REFERENCE					
Form Type Emi	ssion Unit	AQD Sourc	e ID (SRN)	B4243	
		•			
EMISSION UNIT IDENTI	FICATION				
AQD Emission Unit ID	EU0007	EU ID		EUBOFSL	AGPIT
NAICS Code (if different	from Source Form)	•			
Installation Date MM/DD)/YYYY	04/17/1995	Dismantle [Date MM/DD/YY	YYY
Emission Unit Description - (Include Process Equipment and Control Devices) Basic Oxygen Furnace (BOF) slag pits equipped with wate spray system for air pollution control.					
Emission Unit Type			Unclassifie	ed	
Is this a combustion sou	rce?		N		
Is this combustion source	e used to generate e	lectricity?			
Design Capacity		Design Capacity Nu	merator	Design Capacity Denominator	
Maximum Nameplate Ca	apacity				Megawatts
RULE 201 APPLICA	BILITY				
Grandfathered?	N				
Exempt from Rule 201?	N	If Yes, Rule	Number		
If Rule 201 Exempt, Is T	hroughput Below Rep	porting Thresholds?			
Permit? Y		If Yes, Ente	er the Permit N	lumber	MI-ROP-B4243-2009
Is This Emission Unit Re	equired To Report Em	issions To MAERS F	or This Reporti	ing Year?	Υ
		CONTRO	OL DEVICE	(S)	
21. Control Device Code	DUST SI	JP			
		EMISSION	UNIT STAC		
			CITIL STAC) ((U)	



2019 Emission Unit Form

FORM REFERE	NCE					
Form Type	Emission Unit		AQD Source	ID (SRN)	B4243	
EMISSION UNIT I	DENTIFICATION					
AQD Emission U	nit ID EU000	8	EU ID		EUCOLD	CLEANERS
NAICS Code (if o	lifferent from Source F	orm)				
Installation Date	MM/DD/YYYY	07/01/1	979	Dismantle [Date MM/DD/Y	YYY
Emission Unit De Control Devices)	scription - (Include Pr	ocess Equipme	ent and	Cold clean R336.1281		et the applicable requirements of
Emission Unit Ty	ре			Degreaser		
Is this a combust	ion source?			N		
Is this combustion	n source used to gene	rate electricity	?			
Design Capacity		Design	Design Capacity Numerator Design C		Design Capacity Denominator	
Maximum Namer	olate Capacity	<u>!</u>				Megawatts
RULE 201 API	PLICABILITY					
Grandfathered?	N					
Exempt from Rul	e 201? Y		If Yes, Rule	Number	Rule 281	(h)
If Rule 201 Exem	pt, Is Throughput Belo	w Reporting T	hresholds?		Υ	
Permit?	Υ		If Yes, Enter	the Permit N	umber	MI-ROP-B4243-2009
Is This Emission	Unit Required To Rep	ort Emissions	Γο MAERS Fo	This Reporti	ng Year?	Υ
			CONTRO	L DEVICE	(S)	
			EMISSION U	INIT CTAC	.K(6)	
I			こいいろろいしりし	JAII SIAL	MOI	



2019 Emission Unit Form

FORM REFEREN	CE						
Form Type	Emission Unit	AQD Source	e ID (SRN)	B4243			
		•					
EMISSION UNIT ID	ENTIFICATION						
AQD Emission Unit	EU0009	EU ID		EUDROPE	BALLCRANE		
NAICS Code (if diff	erent from Source Form)	•					
Installation Date MI	M/DD/YYYY	04/17/1995	Dismantle D	Date MM/DD/YY	YYY		
Emission Unit Description - (Include Process Equipment and Control Devices) This process consists of dropping a large steel ball from a crane onto scrap steel to break it into small pieces to be reused by adjacent steel mill, SeverStal NA.							
Emission Unit Type)		Other proc	ess equipme	nt		
Is this a combustion	Is this a combustion source?						
Is this combustion	source used to generate	electricity?					
Design Capacity		Design Capacity Numerator Design Capacity Denomi			Design Capacity Denominator		
Maximum Namepla	te Capacity	•			Megawatts		
RULE 201 APPL	ICABILITY.						
Grandfathered?	N						
Exempt from Rule 2	201? Y	If Yes, Rule	e Number	Rule 290			
If Rule 201 Exempt	, Is Throughput Below Re	eporting Thresholds?		Υ			
Permit?	Υ	If Yes, Ente	er the Permit N	umber	MI-ROP-B4243-2009		
Is This Emission Unit Required To Report Emissions To MAERS For This Reporting Year?							
	CONTROL DEVICE(S)						
		EMICCION	LINUT OT A C	N(C)			
		FINISSION	UNIT STAC	·N(5)			



2019 Emission Unit Form

FORM REFERENCE						
Form Type Emission Unit		AQD Source ID (SRN)	B4243		
EMISSION UNIT IDENTIFICATION						
AQD Emission Unit ID EU001	10	EU ID		EUPROCE	SS#2	
NAICS Code (if different from Source F	orm)					
Installation Date MM/DD/YYYY	05/11/20	04 Dis	smantle D	ate MM/DD/YY	YY	
Emission Unit Description - (Include Process Equipment and Control Devices) 1-100 tons per hour hopper and 1-100 tons per hour conveyor used for recycling slag materials back into the screening portion of the existing slag processing plant.						
Emission Unit Type Conveyor						
Is this a combustion source?		N				
Is this combustion source used to gene	erate electricity?					
Design Capacity	Design (Design Capacity Numerator Design Capacity Denominator				
Maximum Nameplate Capacity					Megawatts	
RULE 201 APPLICABILITY						
Grandfathered? N						
Exempt from Rule 201? Y		If Yes, Rule Num	nber	Rule 290		
If Rule 201 Exempt, Is Throughput Bel	ow Reporting Th	resholds?		Υ		
Permit? Y		If Yes, Enter the	Permit No	umber	MI-ROP-B4243-2009	
Is This Emission Unit Required To Report Emissions To MAERS For This Reporting Year?						
CONTROL DEVICE(S)						
	E	MISSION UNI	T STAC	K(S)		



2019 Emission Unit Form

FORM REFERENCE							
Form Type Emissio	n Unit	AQD Source	ce ID (SRN)	B4243			
		•					
EMISSION UNIT IDENTIFICA	TION						
AQD Emission Unit ID EU0011 EU ID EUUNPAVEDROADS							
NAICS Code (if different from	Source Form)	•					
Installation Date MM/DD/YYY	rallation Date MM/DD/YYYY 01/01/1971 Dismantle Date MM/DD/YYYY						
Emission Unit Description - (Include Process Equipment and Control Devices) Unpaved roadways							
Emission Unit Type			Other fugi	tive			
Is this a combustion source?	Is this a combustion source?						
Is this combustion source use	ed to generate ele	ctricity?					
Design Capacity	1	Design Capacity Numerator Design Capacity Denominator					
Maximum Nameplate Capaci	y				Megawatts		
RULE 201 APPLICABIL	ITY						
Grandfathered?	N						
Exempt from Rule 201?	N	If Yes, Rul	e Number				
If Rule 201 Exempt, Is Through	hput Below Repo	rting Thresholds?					
Permit? Y		If Yes, Enter the Permit Number MI-ROP-B4243-2016					
Is This Emission Unit Required To Report Emissions To MAERS For This Reporting Year?							
CONTROL DEVICE(S)							
21. Control Device Code	DUST SUF)					
		EMISSION	UNIT STA	JK(6)			
			JINII STA	SIN(S)			



2019 Emission Unit Form

FORM REFERENCE							
Form Type Emissio	n Unit	AQD Source ID (SRN)	B4243				
EMISSION UNIT IDENTIFICA	ATION						
AQD Emission Unit ID EU0012 EU ID EUSTOCKPILES							
NAICS Code (if different from	n Source Form)						
Installation Date MM/DD/YY	YY 01/01/1	971 Dismantle	Date MM/DD/YY	YY			
Emission Unit Description - (Control Devices)	Emission Unit Description - (Include Process Equipment and Control Devices) Slag Stockpiles						
Emission Unit Type		Open Sto	rage Pile				
Is this a combustion source?		N					
Is this combustion source used to generate electricity?							
Design Capacity	Design	Design Capacity Numerator Design Capacity Denominator					
Maximum Nameplate Capac	ity			Megawatts			
RULE 201 APPLICABIL	.ITY						
Grandfathered?	N						
Exempt from Rule 201?	N	If Yes, Rule Number					
If Rule 201 Exempt, Is Throu	ghput Below Reporting T	hresholds?					
Permit? Y	rmit? Y If Yes, Enter the Permit Number MI-ROP-B4243-2009						
Is This Emission Unit Require	ed To Report Emissions	Го MAERS For This Repo	rting Year?	Υ			
CONTROL DEVICE(S)							
CONTROL DEVICE(S)							
21. Control Device Code	21. Control Device Code DUST SUP						
	•		CK(C)				
		EMISSION UNIT STA	(S)				



2019 Emission Unit Form

FORM REFERENCE								
Form Type Em	ission Unit	AQD Source I	ID (SRN)	B4243				
		•						
EMISSION UNIT IDENT	IFICATION							
AQD Emission Unit ID	EU0013	EU ID		EUBULKLO	DADING			
NAICS Code (if differen	nt from Source Form)	•						
Installation Date MM/DI	Installation Date MM/DD/YYYY 01/01/1971 Dismantle Date MM/DD/YYYY							
Emission Unit Descripti Control Devices)	on - (Include Process Equ	ipment and	Slag bulk l	oading				
Emission Unit Type Other fugitive								
Is this a combustion so	Is this a combustion source?							
Is this combustion sour	ce used to generate electi	ricity?						
Design Capacity	De	Design Capacity Numerator Design Capacity Denominator						
Maximum Nameplate C	apacity				Megawatts			
RULE 201 APPLICA	ABILITY							
Grandfathered?	N							
Exempt from Rule 2013	N	If Yes, Rule N	Number					
If Rule 201 Exempt, Is	Throughput Below Reporti	ing Thresholds?						
Permit? Y	Y If Yes, Enter the Permit Number MI-ROP-B4243-2009							
Is This Emission Unit Required To Report Emissions To MAERS For This Reporting Year?								
		CONTROL	DEVICE	(C)				
		CONTROL	DEVICE	(3)				
21. Control Device Code	DUST SUP							
		EMICCION !!	INIT OTAC	N/(C)				
		EMISSION U	MII SIAC	√N(S)				



2019 Emission Unit Form

FORM REFERENCE						
Form Type Em	nission Unit	AQD Source	ID (SRN)	B4243		
EMISSION UNIT IDENT	TIFICATION					
AQD Emission Unit ID	EU0014	EU ID		EURICE-Cr	usher	
NAICS Code (if differen	nt from Source Form)	327992				
Installation Date MM/D	DD/YYYY 0	03/12/2019	Dismantle Da	ate MM/DD/YY\	ſΥ	
Emission Unit Description - (Include Process Equipment and Control Devices) RICE Engine for Portable Crusher						
Emission Unit Type			Reciprocati	ng IC Engine		
Is this a combustion so	ource?		Υ			
Is this combustion soul	rce used to generate ele	ectricity?	N			
Design Capacity 30	0	Design Capacity Nun	nerator	HP	Design Capacity Denominator	
Maximum Nameplate (Capacity				Megawatts	
RULE 201 APPLIC	ABILITY					
Grandfathered?	N					
Exempt from Rule 201	? Y	If Yes, Rule	Number	Rule 285(g))	
If Rule 201 Exempt, Is	Throughput Below Rep	orting Thresholds?		Υ		
Permit? N		If Yes, Ente	r the Permit Nu	mber		
Is This Emission Unit F	Required To Report Emi	ssions To MAERS Fo	r This Reportin	g Year?	Υ	
		CONTRO	L DEVICE(S	S)		
		EMISSION	UNIT STACI	K(S)		



2019 Emission Unit Form

EARL REFERENCE							
FORM REFERENCE							
Form Type Emissio	n Unit	AQD Source ID (SRN)	B4243				
EMISSION UNIT IDENTIFICA	TION						
AQD Emission Unit ID EU0015 EU ID EUPAVEDROADS							
NAICS Code (if different from	n Source Form)						
Installation Date MM/DD/YY	Installation Date MM/DD/YYYY 01/01/1971 Dismantle Date MM/DD/YYYY						
Emission Unit Description - (Control Devices)	Emission Unit Description - (Include Process Equipment and Control Devices) Paved roadways						
Emission Unit Type		Other fu	gitive				
Is this a combustion source?		N					
Is this combustion source used to generate electricity?							
Design Capacity	Design	Design Capacity Numerator Design Capacity Denominator					
Maximum Nameplate Capac	ity			Megawatts			
RULE 201 APPLICABIL	ITY						
Grandfathered?	N						
Exempt from Rule 201?	N	If Yes, Rule Number					
If Rule 201 Exempt, Is Throu	ghput Below Reporting	hresholds?					
Permit? Y	ermit? Y If Yes, Enter the Permit Number MI-ROP-B4243-2016						
Is This Emission Unit Required To Report Emissions To MAERS For This Reporting Year?							
		CONTROL DEVIC	E(C)				
		CONTROL DEVIC	E(3)				
21. Control Device Code	DUST SUP						
		EMISSION UNIT STA	VCK(8)				
			1011(0 <i>)</i>				



Authorized under 1994 P.A. 451, as amended. Completion of this form is optional.

FORM REFERENCE					
Form Type	Reporting Group	AQD Source ID (SRN)	B4243		

REPORTING GROUP IDENTIFICATION					
AQD Reporting Group ID	RG0002	Reporting Group ID	RGRULE290		
Reporting Group Description	New and existing emission units that meet R336.1290 exempt criteria.				

REPORTING GROUP EMISSION UNITS		
7. Emission Unit ID	EUDROPBALLCRANE	
7. Emission Unit ID	EUPROCESS#2	



2019 Reporting Group Form

Authorized under 1994 P.A. 451, as amended. Completion of this form is optional.

FORM REFEREN	ICE		
Form Type	Reporting Group	AQD Source ID (SRN)	B4243

REPORTING GROUP IDENTIFICATION								
AQD Reporting Group ID RG0004 Reporting Group ID RGFACILITY								
Reporting Group Description Facility emissions for roadways, bulk loading, slag pit and stockpiles.								

REPORTING GROUP EMISSION UNITS						
7. Emission Unit ID	EUBULKLOADING					
7. Emission Unit ID	EUBOFSLAGPIT					
7. Emission Unit ID	EUSTOCKPILES					
7. Emission Unit ID	EUUNPAVEDROADS					



Authorized under 1994 P.A. 451, as amended. Completion of information is required. Civil and/or criminal penalties possible for providing false information.

FORM REFE	RENCE								
Form Type	Activity	AQD Source	e ID (SRN)	B4243	EU ID		EULEVYPLANT6		
ACTIVITY INF	ORMATION								
Source Class	ification Code	e(SCC)	30502503						
SCC Comment Conveying									
SEASONAL MA	TERIAL USAG	SE SCHEDUL	E, IF THROUGHPUT	IS > 0, THEN S	EASONAL P	ERCENTA	GES MUST TOTAL 100%		
Winter (Jan,Fel	Winter (Jan,Feb, Dec) Spring (Mar-		-May) Summer (Jun-Aug)				Fall (Sep-Nov)		
18		29		20			33		
OPERATING SO	CHEDULE			•					
Hours per Day			Days per Week	ays per Week Days			er Year		
8			5						
MATERIAL INFO	ORMATION					•			
Material Code			Material Throughpo	ut		Unit Co	ode		
SAND & GRA	٧L		450704			TON			
Material Descri	ption		STEEL FURNACE	SLAG					
VOC Content (coatings or solvent) % by Weight					Density				
BTUs (fuel)					•				
Sulfur Content	(fuel)	% by Weig	ıht	Ash Content	(fuel)	% bv \	Veight		

ATTACHMENT:

Document Name: EULEVYPLANT6 EF Justification File Name: 2019 EF - EULEVYPLANT6.pdf



2019 Activity Form

Authorized under 1994 P.A. 451, as amended. Completion of information is required. Civil and/or criminal penalties possible for providing false information.

FORM REFEREN	ICE									
Form Type	Activity	AQD Source	e ID (SRN)	B4243	EU ID	EULEVYPLANT6				
					-					
ACTIVITY INFOR	MATION									
Source Classification Code(SCC) 30502511										
SCC Comment			Screening							
SEASONAL MATER	RIAL USAG	E SCHEDUL	E, IF THROUGHPUT	ΓIS > 0, THEN SE	ASONAL PE	RCENTA	GES MUST TOTAL 100%			
Winter (Jan,Feb, D	Winter (Jan,Feb, Dec) Spring (Mar-May)			Summer (Jun-	-Aug)		Fall (Sep-Nov)			
18		29		20		33				
OPERATING SCHE	DULE			•						
Hours per Day			Days per Week	er Week Days p			per Year			
8			5			220				
MATERIAL INFORM	MATION									
Material Code			Material Throughpo	ut		Unit Co	ode			
SAND & GRAVL			450704			TON				
Material Description	n		STEEL FURNACI	E SLAG						
VOC Content (coatings or solvent) % by Weight			% by Weight		Density					
BTUs (fuel)										
Sulfur Content (fuel) % by Weight Ash Content (fuel) % by Weight										

ATTACHMENT:

Document Name: EULEVYPLANT6 EF Justification File Name: 2019 EF - EULEVYPLANT6.pdf



2019 Activity Form

Authorized under 1994 P.A. 451, as amended. Completion of information is required. Civil and/or criminal penalties possible for providing false information.

FORM REFER	ENCE								
Form Type	Activity	AQD Sourc	e ID (SRN)	B4243	EU ID		EULEVYPLANT6		
ACTIVITY INFO	DRMATION								
Source Classification Code(SCC) 30502510									
SCC Comment			CRUSHING						
SEASONAL MAT	TERIAL USAG	E SCHEDUL	E, IF THROUGHPUT	IS > 0, THEN SE	ASONAL PE	RCENTA	GES MUST TOTAL 100%		
Winter (Jan,Feb, Dec) Spring (Mar			-May)	Summer (Jun-	-Aug)	Fall (Sep-Nov)			
18		29		20		33			
OPERATING SC	HEDULE								
Hours per Day			Days per Week	Days per Week D			Days per Year		
8			5 22			220			
MATERIAL INFO	RMATION								
Material Code			Material Throughpu	Material Throughput Ur			Unit Code		
SAND & GRAV	'L		450704			TON			
Material Descrip	otion		STEEL FURNACE	SLAG					
VOC Content (coatings or solvent) % b			% by Weight		Density				
BTUs (fuel)									
Sulfur Content (Sulfur Content (fuel) % by Weight Ash Content (fuel) % by Weight								

ATTACHMENT:

Document Name: EULEVYPLANT6 EF Justification File Name: 2019 EF - EULEVYPLANT6.pdf



2019 Activity Form

Authorized under 1994 P.A. 451, as amended. Completion of information is required. Civil and/or criminal penalties possible for providing false information.

FORM REFER	ENCE							
Form Type	Activity	AQD Sourc	e ID (SRN)	B4243	EU ID		EUCONVEYORSYSTEM	
ACTIVITY INFO	DRMATION							
Source Classif	fication Code	(SCC)	30502503					
SCC Comment		Conveyor System						
SEASONAL MAT	TERIAL USAG	E SCHEDUL	E, IF THROUGHPU	T IS > 0, THEN SE	ASONAL PE	RCENTA	GES MUST TOTAL 100%	
Winter (Jan,Feb, Dec) Spring (Ma			r-May) Summer (Jun-Aug)				Fall (Sep-Nov)	
18		29	20				33	
OPERATING SC	HEDULE							
Hours per Day			Days per Week	Days per Week Days			per Year	
8			5	5 220			20	
MATERIAL INFO	RMATION							
Material Code			Material Throughp	Material Throughput			Unit Code	
SAND & GRAV	'L		233038			TON		
Material Descrip	otion		STEEL FURNAC	E SLAG				
VOC Content (coatings or solvent) % by \			% by Weight		Density			
BTUs (fuel)					-			
Sulfur Content (Sulfur Content (fuel) % by Weight Ash Content (fuel) % by Weight							

ATTACHMENT:

Document Name: **EUCONVEYORSYS EF**

Justification

File Name: 2019 EF - EUCONVEYORSYS.pdf



2019 Activity Form

Authorized under 1994 P.A. 451, as amended. Completion of information is required. Civil and/or criminal penalties possible for providing false information.

FORM REFER	ENCE								
Form Type	Activity	AQD Sourc	e ID (SRN)	B4243	EU ID		EUDEISTERSCREEN		
ACTIVITY INFO	RMATION								
Source Classif	ication Code	(SCC)	30502511						
SCC Comment			Screen						
SEASONAL MAT	ERIAL USAG	SE SCHEDUL	E, IF THROUGHPUT	IS > 0, THEN SE	ASONAL PE	RCENTA	GES MUST TOTAL 100%		
Winter (Jan,Feb,	Winter (Jan,Feb, Dec) Spring (Mar-N			Summer (Jun-	·Aug)		Fall (Sep-Nov)		
18		29		20	20		33		
OPERATING SCI	HEDULE			•					
Hours per Day			Days per Week	Days r			er Year		
8			5	220					
MATERIAL INFO	RMATION								
Material Code			Material Throughput	t		Unit Code			
SAND & GRAV	L		233038						
Material Descrip	tion		STEEL FURNACE	SLAG					
VOC Content (coatings or solvent) % by V			% by Weight		Density				
BTUs (fuel)									
Sulfur Content (f	Sulfur Content (fuel) % by Weight Ash Content (fuel) % by Weight								

ATTACHMENT:

Document Name: **EUDEISTERSCREEN EF**

Justification

File Name: 2019 EF - EUDEISTERSCREEN.pdf



2019 Activity Form

Authorized under 1994 P.A. 451, as amended. Completion of information is required. Civil and/or criminal penalties possible for providing false information.

FORM REFERE	NCE									
Form Type	Activity	AQD Source	e ID (SRN)	B4243	EU ID	EUDEISTERSCREEN				
ACTIVITY INFO	RMATION									
Source Classification Code(SCC) 30502503										
SCC Comment			Conveying							
SEASONAL MATE	ERIAL USAG	E SCHEDUL	E, IF THROUGHPUT	IS > 0, THEN SE	ASONAL PE	RCENTA	GES MUST TOTAL 100%			
Winter (Jan,Feb,	Winter (Jan,Feb, Dec) Spring (Mar-May)			Summer (Jun-Aug)			Fall (Sep-Nov)			
18		29		20		33				
OPERATING SCH	EDULE									
Hours per Day			Days per Week	Days p			er Year			
8			5	220						
MATERIAL INFOR	RMATION					•				
Material Code			Material Throughput			Unit Code				
SAND & GRAVL	-		233038	TON						
Material Descripti	on		STEEL FURNACE	SLAG						
VOC Content (coatings or solvent) % by Weight			% by Weight		Density					
BTUs (fuel)										
Sulfur Content (fu	Sulfur Content (fuel) % by Weight Ash Content (fuel) % by Weight									

ATTACHMENT:

Document Name: **EUDEISTERSCREEN EF**

Justification

File Name: 2019 EF - EUDEISTERSCREEN.pdf



2019 Activity Form

FORM REFER	RENCE								
Form Type	Activity	AQD Sourc	e ID (SRN)	B4243	EU ID		EUCOLDCLEANERS		
ACTIVITY INFO	ORMATION								
Source Classi	fication Code	(SCC)	49099998						
SCC Comment			Parts Washing						
SEASONAL MA	TERIAL USAG	SE SCHEDUL	E, IF THROUGHPUT	IS > 0, THEN SE	ASONAL PE	RCENTA	GES MUST TOTAL 100%		
Winter (Jan,Feb, Dec) Spring (Ma		-May) Summer (Jun-Aug)			Fall (Sep-Nov)				
25		25		25			25		
OPERATING SC	HEDULE								
Hours per Day			Days per Week	Days p			er Year		
8			5	220					
MATERIAL INFO	ORMATION								
Material Code			Material Throughput			Unit Code			
SOLVENTS 140			140	140 GAL					
Material Descrip	otion		TRIMETHYL BENZ	ENE					
VOC Content (coatings or solvent) 3 % k			3 % by Weight		Density		1 LB/FT3		
BTUs (fuel)					•				
Sulfur Content (fuel)	% by Weig	jht	Ash Content (t	fuel)	% by V	Veight		



2019 Activity Form

Authorized under 1994 P.A. 451, as amended. Completion of information is required. Civil and/or criminal penalties possible for providing false information.

FORM REFER	ENCE								
Form Type	Activity	AQD Source	e ID (SRN)	B4243	EU ID RGRULE290				
ACTIVITY INFO	RMATION								
Source Classification Code(SCC) 30502503									
SCC Comment			EUPROCESS#2						
SEASONAL MAT	ERIAL USAG	E SCHEDUL	E, IF THROUGHPUT	IS > 0, THEN SE	ASONAL PER	RCENTA	GES MUST TOTAL 100%		
Winter (Jan,Feb, Dec) Spring (Mar			r-May)	Summer (Jun-	Aug)		Fall (Sep-Nov)		
18		29		20			33		
OPERATING SCI	HEDULE								
Hours per Day			Days per Week	Days			per Year		
8			5	220)		
MATERIAL INFO	RMATION					•			
Material Code			Material Throughput	Material Throughput U			Unit Code		
SAND & GRAV	L		6000						
Material Descrip	tion		STEEL FURNACE	SLAG					
VOC Content (coatings or solvent) % by V			% by Weight		Density				
BTUs (fuel)					-				
Sulfur Content (f	Sulfur Content (fuel) % by Weight Ash Content (fuel) % by Weight								

ATTACHMENT:

Document Name: EUPROCESS#2 EF Justification File Name: 2019 EF - EUPROCESSNo2.pdf



2019 Activity Form

Authorized under 1994 P.A. 451, as amended. Completion of information is required. Civil and/or criminal penalties possible for providing false information.

FORM REFERE	NCE									
Form Type	Activity	AQD Source	e ID (SRN)	B4243	EU ID		RGRULE290			
ACTIVITY INFO	RMATION									
Source Classification Code(SCC) 39999999										
SCC Comment			DROPBALL CRA	NE						
SEASONAL MATE	RIAL USAG	E SCHEDUL	E, IF THROUGHPUT	IS > 0, THEN SE	ASONAL PER	RCENTA	GES MUST TOTAL 100%			
Winter (Jan,Feb, I	Feb, Dec) Spring (Mar-May)			Summer (Jun-	·Aug)	Fall (Sep-Nov)				
28		22		21		29				
OPERATING SCH	EDULE			•						
Hours per Day			Days per Week	Days p			er Year			
8			5							
MATERIAL INFOR	MATION					•				
Material Code			Material Throughpu	ıt	Unit Co		ode			
MATERIAL			77754		том					
Material Description	on		Miscellaneous sc	rap and slag		•				
VOC Content (coatings or solvent) % by Weight					Density					
BTUs (fuel)										
Sulfur Content (fu	el)	% by Weig	ht	Ash Content (fuel)	% by V	Veight			

ATTACHMENT:

Document Name: **EUDROPBALLCRANE**

Justification

File Name: 2019 EF - EUDROPBALLCRANE.pdf



2019 Activity Form

Authorized under 1994 P.A. 451, as amended. Completion of information is required. Civil and/or criminal penalties possible for providing false information.

FORM REFER	ENCE								
Form Type	Activity	AQD Sourc	e ID (SRN)	B4243	EU ID		RGFACILITY		
ACTIVITY INFO	DRMATION								
Source Classif	ication Code	(SCC)	30502506						
SCC Comment		Truck loading and Slag Pit							
SEASONAL MAT	TERIAL USAG	SE SCHEDUL	E, IF THROUGHPU	JT IS > 0, THEN SE	ASONAL PER	RCENTA	GES MUST TOTAL 100%		
Winter (Jan,Feb, Dec) Spring (Ma		-May)	Summer (Jun-	Aug)		Fall (Sep-Nov)			
18		29		20		33			
OPERATING SC	HEDULE	•		•					
Hours per Day			Days per Week	Days per Week			Days per Year		
8			5			220			
MATERIAL INFO	RMATION								
Material Code			Material Through	put		Unit Code			
SAND & GRAV	L		456704	56704 TON			N		
Material Descrip	tion		STEEL FURNAC	E SLAG					
VOC Content (coatings or solvent) % by Weight				Density					
BTUs (fuel)					-				
Sulfur Content (f	fuel)	% by Weig	ht	Ash Content (f	Ash Content (fuel)		% by Weight		

ATTACHMENT:

Document Name: Bulk Loading Justification File Name: 2019 EF - Bulk Loading.pdf



2019 Activity Form

Authorized under 1994 P.A. 451, as amended. Completion of information is required. Civil and/or criminal penalties possible for providing false information.

FORM REFER	ENCE								
Form Type	Activity	AQD Source	e ID (SRN)	B4243	EU ID		RGFACILITY		
ACTIVITY INFO	RMATION								
Source Classif	ication Code	(SCC)	30502505						
SCC Comment		Slag Stockpiles							
SEASONAL MAT	ERIAL USAG	E SCHEDUL	E, IF THROUGHPUT	IS > 0, THEN SE	ASONAL PER	RCENTA	GES MUST TOTAL 100%		
Winter (Jan,Feb, Dec) Spring (Mar		r-May)	Summer (Jun-	·Aug)		Fall (Sep-Nov)			
18		29		20			33		
OPERATING SCI	HEDULE								
Hours per Day			Days per Week			Days per Year			
8			5			220			
MATERIAL INFO	RMATION					•			
Material Code			Material Throughput			Unit Code			
SAND & GRAV	L		495284	495284 TC			TON		
Material Descrip	tion		STEEL FURNACE	SLAG					
VOC Content (coatings or solvent) % by Weight			% by Weight		Density				
BTUs (fuel)									
Sulfur Content (f	uel)	% by Weig	jht	Ash Content (fuel)		% by Weight			

ATTACHMENT:

Document Name: Stockpile Justification File Name: 2019 EF - Stockpiles.pdf



2019 Activity Form

Authorized under 1994 P.A. 451, as amended. Completion of information is required. Civil and/or criminal penalties possible for providing false information.

FORM REFER	ENCE							
Form Type	Activity	AQD Source	e ID (SRN)	B4243	EU ID		RGFACILITY	
ACTIVITY INFO	RMATION							
Source Classif	ication Code	(SCC)	30502504					
SCC Comment		UNPAVED ROAD	OWAYS					
SEASONAL MAT	ERIAL USAG	E SCHEDUL	E, IF THROUGHPU	T IS > 0, THEN SE	ASONAL PE	RCENTA	GES MUST TOTAL 100%	
Winter (Jan,Feb, Dec) Spring (Ma		-May)	Summer (Jun-	·Aug)		Fall (Sep-Nov)		
18		29		20	20		33	
OPERATING SC	HEDULE							
Hours per Day			Days per Week			Days per Year		
8			5			220		
MATERIAL INFO	RMATION							
Material Code			Material Throughp	ut		Unit Co	ode	
DEVICE			1733			MILE		
Material Description STEEL FURNACE			E SLAG					
VOC Content (coatings or solvent) % by Weight				Density				
BTUs (fuel)								
Sulfur Content (f	uel)	% by Weig	ht	Ash Content (Ash Content (fuel) % by		Veight	

ATTACHMENT:

Document Name: Unpaved Roads Justification File Name: 2019 EF - Unpaved Roads.pdf



2019 Activity Form

Authorized under 1994 P.A. 451, as amended. Completion of information is required. Civil and/or criminal penalties possible for providing false information.

FORM REFER	PENCE								
Form Type	Activity	AQD Source	e ID (SRN)		B4243	EU ID		EURICE-Crusher	
ACTIVITY INFO	ORMATION								
Source Classi	fication Code	(SCC)	20300401						
SCC Comment			RICE Engine for Portable Crusher						
SEASONAL MA	TERIAL USAG	E SCHEDUL	E, IF THROUGH	PUT IS	S > 0, THEN SE	ASONAL PE	RCENTA	GES MUST TOTAL 100%	
Winter (Jan,Feb, Dec) Spring (Ma		-May)		Summer (Jun-	Aug)		Fall (Sep-Nov)		
0		50			50		0		
OPERATING SC	HEDULE			•					
Hours per Day			Days per Week			Days per Year			
8			5				20		
MATERIAL INFO	RMATION						•		
Material Code			Material Throug	ghput			Unit Code		
DESCRIBE Ma	terial		700	700			EACH-YR		
Material Descrip	otion		Gallons of die	sel fu	el		•		
VOC Content (coatings or solvent) % by Weight					Density				
BTUs (fuel)									
Sulfur Content (fuel)	% by Weig	ht		Ash Content (f	uel)	% by V	Veight	

ATTACHMENT:

Document Name: RICE MACT EF Justification File Name: 2019 EF - FGRICEMACT.pdf



2019 Activity Form

Authorized under 1994 P.A. 451, as amended. Completion of information is required. Civil and/or criminal penalties possible for providing false information.

FORM REFER	ENCE							
Form Type	Activity	AQD Source	e ID (SRN)	B4243	EU ID		EUPAVEDROADS	
ACTIVITY INFO	RMATION							
Source Classification Code(SCC)		30502504						
SCC Comment			HAULING ON PA	VED ROADS				
SEASONAL MAT	ERIAL USAG	SE SCHEDUL	E, IF THROUGHPUT	IS > 0, THEN SE	ASONAL PEI	RCENTA	GES MUST TOTAL 100%	
Winter (Jan,Feb, Dec) Spring (Ma		-May)	Summer (Jun-	·Aug)		Fall (Sep-Nov)		
18		29		20			33	
OPERATING SCI	HEDULE							
Hours per Day			Days per Week			Days per Year		
8			5			220		
MATERIAL INFO	RMATION							
Material Code			Material Throughpu	ıt		Unit Code		
DEVICE			3513	S513 MILE			_E	
Material Descrip	tion		STEEL FURNACE	SLAG				
VOC Content (coatings or solvent) % by Weight			% by Weight		Density			
BTUs (fuel)					-			
Sulfur Content (f	uel)	% by Weig	ht	Ash Content (fuel) % by V		Veight		

ATTACHMENT:

Document Name: Paved Roads Justification File Name: 2019 EF - Paved Roads.pdf



2019 Emissions Form

FORM REFERENCE								
Form Type	Emissions	AQD Source ID ((SRN)	B4243	EU ID	EULEVYPLANT6		
SCC	30502503		Material	Code	SAND & GR	AVL		

EMISSION INFORMATION				
Pollutant Code	PM10,FLTRBLE	Annual Emissions	105 LB	
Emission Basis	EPA EF	•		
List Emission Factor	4.60	Exponent	-5	
Emission Factor Unit Code	LB / TON	Control Efficiency	%	
Comment				



2019 Emissions Form

FORM REFERENCE								
Form Type	Emissions	AQD Source ID ((SRN)	B4243	EU ID	EULEVYPLANT6		
SCC	30502511		Material	Code	SAND & GR	AVL		

EMISSION INFORMATION								
Pollutant Code	PM10,FLTRBLE	Annual Emissions	317 LB					
Emission Basis	EPA EF							
List Emission Factor	7.40	Exponent	-4					
Emission Factor Unit Code	LB / TON	Control Efficiency	%					
Comment		•						



2019 Emissions Form

FORM REFERENCE								
Form Type	Emissions	AQD Source ID	(SRN)	B4243	EU ID	EULEVYPLANT6		
SCC	30502510		Material	Code	SAND & GR	AVL		

EMISSION INFORMATION							
Pollutant Code	PM10,FLTRBLE	Annual Emissions	152 LB				
Emission Basis	EPA EF	•					
List Emission Factor	5.40	Exponent	-4				
Emission Factor Unit Code	LB / TON	Control Efficiency	%				
Comment		•					



2019 Emissions Form

FORM REFERENCE									
Form Type	Emissions	AQD Source ID ((SRN)	B4243	EU ID	EUCONVEYORSYSTEM			
SCC	30502503		Material (Code	SAND & GRA	VL			

EMISSION INFORMATION								
Pollutant Code	PM10,FLTRBLE	Annual Emissions	34 LB					
Emission Basis	EPA EF	•						
List Emission Factor	4.60	Exponent	-5					
Emission Factor Unit Code	LB / TON	Control Efficiency	%					
Comment		•						



2019 Emissions Form

FORM REFERENCE										
Form Type	Emissions	AQD Source ID	(SRN)	B4243	EU ID	EUDEISTERSCREEN				
SCC	30502511		Material	Code	SAND & GR	AVL				

EMISSION INFORMATION								
Pollutant Code	PM10,FLTRBLE	Annual Emissions	49 LB					
Emission Basis	EPA EF	•						
List Emission Factor	7.40	Exponent	-4					
Emission Factor Unit Code	LB / TON	Control Efficiency	%					
Comment		•						



2019 Emissions Form

FORM REFER	FORM REFERENCE										
Form Type	Emissions	AQD Source ID ((SRN)	B4243	EU ID	EUDEISTERSCREEN					
SCC	30502503		Material	Code	SAND & GR	AVL					

EMISSION INFORMATION				
Pollutant Code	PM10,FLTRBLE	Annual Emissions	172 LB	
Emission Basis	EPA EF	•		
List Emission Factor	4.60	Exponent	-5	
Emission Factor Unit Code	LB / TON	Control Efficiency	%	
Comment		•		



2019 Emissions Form

FORM REFER	FORM REFERENCE										
Form Type	Emissions	AQD Source ID ((SRN)	B4243	EU ID	EUCOLDCLEANERS					
SCC	49099998		Material Co	de	SOLVENTS						

EMISSION INFORMATION					
Pollutant Code	VOC		Annual Emissions	28 LB	
Emission Basis		MAERS EF			
List Emission Factor	7.36		Exponent	0	
Emission Factor Unit Code		LB / GAL-V%	Control Efficiency	%	
Comment			•		



2019 Emissions Form

FORM REFERENCE										
Form Type	Emissions	AQD Source ID	(SRN)	B4243	EU ID	RGRULE290				
SCC	30502503		Material	Code	SAND & GR	AVL				

EMISSION INFORMATION								
Pollutant Code	PM10,FLTRBLE	Annual Emissions	1 LB					
Emission Basis	EPA EF							
List Emission Factor	4.60	Exponent	-5					
Emission Factor Unit Code	LB / TON	Control Efficiency	%					
Comment								



2019 Emissions Form

FORM REFERENCE										
Form Type	Emissions	AQD Source ID	(SRN)	B4243	EU ID	RGRULE290				
SCC	3999999		Material (Code	MATERIAL					

EMISSION INFORMATION				
Pollutant Code	PM10,FLTRBLE	Annual Emissions	7778	
Emission Basis	Other			
List Emission Factor	1.00	Exponent	-1	
Emission Factor Unit Code		Control Efficiency	%	
Comment		•		



2019 Emissions Form

FORM REFERENCE									
Form Type	Emissions	AQD Source ID	(SRN)	B4243	EU ID	RGFACILITY			
SCC	30502506		Material	Code	SAND & GR	AVL			

EMISSION INFORMATION								
Pollutant Code	PM10,FLTRBLE	Annual Emissions	913 LB					
Emission Basis	EPA EF	•						
List Emission Factor	2.40	Exponent	-3					
Emission Factor Unit Code	LB / TON	Control Efficiency	%					
Comment								



2019 Emissions Form

FORM REFERENCE							
Form Type	Emissions	AQD Source ID ((SRN)	B4243	EU ID	RGFACILITY	
SCC	30502505		Material	Code	SAND & GR	AVL	

EMISSION INFORMATION								
Pollutant Code	PM10,FLTRBLE	Annual Emissions	991 LB					
Emission Basis	EPA EF							
List Emission Factor	2.00	Exponent	-4					
Emission Factor Unit Code	LB / TON	Control Efficiency	%					
Comment		•						



2019 Emissions Form

FORM REFERENCE							
Form Type	Emissions	AQD Source ID ((SRN)	B4243	EU ID	RGFACILITY	
SCC	30502504		Material Co	ode	DEVICE		

EMISSION INFORMATION							
Pollutant Code	PM10,FLTRBLE	Annual Emissions	1006 LB				
Emission Basis	EPA EF	•					
List Emission Factor	2.90	Exponent	0				
Emission Factor Unit Code	LB/MILE	Control Efficiency	80 %				
Comment		•					



2019 Emissions Form

FORM REFERENCE							
Form Type	Emissions	AQD Source ID ((SRN)	B4243	EU ID	EURICE-Crusher	
SCC	20300401		Material	Code	DESCRIBE	Material	

EMISSION INFORMATION							
Pollutant Code	СО	Annual Emissions	242 LB				
Emission Basis	EPA EF	•					
List Emission Factor	3.50	Exponent	0				
Emission Factor Unit Code		Control Efficiency	%				
Comment							

EMISSION INFORMATION							
Pollutant Code	NOX	Annual Emissions	276 LB				
Emission Basis	EPA EF	•					
List Emission Factor	4.00	Exponent	0				
Emission Factor Unit Code		Control Efficiency	%				
Comment		•					

EMISSION INFORMATION	N			
Pollutant Code	PM10,FLTRBLE	Annual Emissions	14 LB	
Emission Basis	EPA EF	•		
List Emission Factor	0.20	Exponent	0	
Emission Factor Unit Code		Control Efficiency	%	
Comment		•		

EMISSION INFORMATION							
Pollutant Code	SO2		Annual Emissions	1 LB			
Emission Basis	E	PA EF					
List Emission Factor	0.01		Exponent	0			
Emission Factor Unit Code			Control Efficiency	%			
Comment							



2019 Emissions Form

FORM REFERENCE							
Form Type	Emissions	AQD Source ID ((SRN)	B4243	EU ID	EURICE-Crusher	
SCC	20300401		Material	Code	DESCRIBE	Material	

EMISSION INFORMATION							
Pollutant Code	VOC	Annual Emissions	90 LB				
Emission Basis	EPA EF	•					
List Emission Factor	1.30	Exponent	0				
Emission Factor Unit Code		Control Efficiency	%				
Comment		•					



2019 Emissions Form

FORM REFERENCE						
Form Type	Emissions	AQD Source ID ((SRN) B4	243	EU ID	EUPAVEDROADS
SCC	30502504		Material Code		DEVICE	

EMISSION INFORMATION					
Pollutant Code	PM10,FLTRBLE	Annual Emissions	694 LB		
Emission Basis	EPA EF				
List Emission Factor	1.23	Exponent	0		
Emission Factor Unit Code	LB / MILE	Control Efficiency	84 %		
Comment		•			



2019 Preparer Form

FORM REFERENCE						
Form Type	Preparer	AQD Source ID (SRN)	B4243			

Preparer's Firs	st Name, Middle Initial	Matthew		Preparer's Last Name	Perko
Preparer's Title	e Environr	nental Engineer		•	
Mailing Addres	ss (Street Address 1)		51445 W. Tw	velve Mile Road	
Mailing Addres	ss (Street Address 2)				
City	Wixom	State/Province	МІ		
Country	USA	Zip Code	48393		
E-Mail Addres	s (if available)	mperko@edwcle	evy.net		
Telephone Number (313) 8204057		Telephone Extension			
Fax Number	0				

PREPARER'S ID (only complete this area if you have more than one preparer)					
Preparer's Reporting Group or Emission Unit ID	EULEVYPLANT6				
Preparer's Reporting Group or Emission Unit ID	EUCONVEYORSYSTEM				
Preparer's Reporting Group or Emission Unit ID	EUDEISTERSCREEN				
Preparer's Reporting Group or Emission Unit ID	EUCOLDCLEANERS				
Preparer's Reporting Group or Emission Unit ID	RGRULE290				
Preparer's Reporting Group or Emission Unit ID	RGFACILITY				



FORM REFERENCE

Michigan Department of Environmental Quality - Air Quality Division Michigan Air Emissions Reporting System (MAERS)

2019 Submittal Form

(Required Form)

Authorized under 1994 P.A. 451, as amended. Completion of information is required. Civil and/or criminal penalties possible for providing false information.

Form Type	Submittal	AQD Source ID (SRN	l) B42	243		
SOURCE IDEI	NTIFICATION					
Source Name	EDW C LE	VY CO PLANT 6				
Mailing Addres	s (Street Address 1)		13800 MELLON AVE			
Mailing Addres	s (Street Address 2)					
County	WAYNE	City	DETROIT	Zip Code	48217-	
Submittal Meth	od Electronic	•		Amended Sub	mittal	
				•		
PRIMARY PRI	EPARER'S AUTHORIZA	TION				
Based on informat	ion and belief formed after reason	onable inquiry, the stateme	nts and information in tl	nis submittal are true, accura	te, and complete.	
Primary Prepar	er					
Telephone Nun	mber		Telephone Extensi	on		
E-Mail Address	s (if available)					
Signature			Date			

Certification Receipt:

- Submission ID:
- Submission Received Date:
- Certifier's (Primary Preparer) full name:
- Certifier's Address:
- Email Address:
- Certification Statement:
- Security Question:
- · Answer to the security question: Encrypted on file
- · PIN used: Encrypted on file
- · Submitter's IP address:

Attachment Details:

Document Name	File Name	File Size	Description
Bulk Loading Justification	2019 EF - Bulk Loading.pdf	174363	Bulk Loading Justification
EUCONVEYORSYS EF Justification	2019 EF - EUCONVEYORSYS.pdf	184509	EUCONVEYORSYS EF Justification
EUDEISTERSCREEN EF Justification	2019 EF - EUDEISTERSCREEN.pdf	155889	EUDEISTERSCREEN EF Justification
EUDEISTERSCREEN EF Justification	2019 EF - EUDEISTERSCREEN.pdf	155889	EUDEISTERSCREEN EF Justification
EUDROPBALLCRANE Justification	2019 EF - EUDROPBALLCRANE.pdf	145383	EUDROPBALLCRANE Justification
EULEVYPLANT6 EF Justification	2019 EF - EULEVYPLANT6.pdf	177606	EULEVYPLANT6 EF Justification
EULEVYPLANT6 EF Justification	2019 EF - EULEVYPLANT6.pdf	177606	EULEVYPLANT6 EF Justification
EULEVYPLANT6 EF Justification	2019 EF - EULEVYPLANT6.pdf	177606	EULEVYPLANT6 EF Justification
EUPROCESS#2 EF Justification	2019 EF - EUPROCESSNo2.pdf	147630	EUPROCESS#2 EF Justification
Paved Roads Justification	2019 EF - Paved Roads.pdf	128687	Paved Roads Justification
RICE MACT EF Justification	2019 EF - FGRICEMACT.pdf	100835	RICE MACT EF Justification
Stockpile Justification	2019 EF - Stockpiles.pdf	174900	Stockpile Justification
Unpaved Roads Justification	2019 EF - Unpaved Roads.pdf	129368	Unpaved Roads Justification



2019

E-101 EMISSIONS

Authorized under 1994 PA 451, as amended. Completion of information is required. Civil and/or criminal penalties possible for providing false information.

FORM REFERE	FORM REFERENCE						
2. Form Type	3. AQD Source ID (SRN)	4. Emission U	Jnit (EU) OR Reporting Group	(RG) ID			
E-101	B4243		STACKERGEN	,	ļ		
5. Source Classification	n Code (SCC)		6. Material Code		-		
20300101			Diesel				
EMISSION INFO	RMATION		☐ Change	☐ Add	Delete		
7A. Pollutant Code			7B. Annual Emissions				
СО			989.7	Pounds	S		
8. Emission Basis	☐ CEM ☐ Stack Tes	st 🗖 PE	EM Mass Balance	Tank Model	Landfill Model		
(Please check one)	☐ MAERS E	Emission Factor	Other (Attach D	Description)	!		
9A. List Emission Factor	or 9B. Exponent 9C.	Emission Factor	Unit Code	10. Control Efficiency			
3.5 11. Comment		g/KW-hr			Weight Percent		
	actor for Tier / RICE: 75 k	au (100 hn) and	d estimated 1,720 hours ru	in in 2010	ļ		
EFA LIIIIOOIOII I G	ACTOL TO THE TIME, 70 K	W (100 Hp) and	Testimateu 1,720 nours ra	// III ZU 13			
EMISSION INFO			T = -:	=	=		
	RIVIATION		☐ Change	☐ Add	Delete		
7A. Pollutant Code			7B. Annual Emissions		I		
NOX			113.1	Pounds	S		
8. Emission Basis	☐ CEM ☐ Stack Tes	st 🔲 PE	EM Mass Balance	Tank Model	Landfill Model		
(Please check one)		Emission Factor	Other (Attach D	Description)			
9A. List Emission Facto	or 9B. Exponent 9C.	Emission Factor	Unit Code	10. Control Efficiency			
	0	g/KW-hr			Weight Percent		
	ector for Tier 4 RICE: 75 k	w (100 hp) and	d estimated 1,720 hours rur	ın in 2019			
Li /\ Limosic	Clorior fior fixes,	// (100 hp, a	Commanda 1,120 nouto	1111 2013			
EMISSION INFO	RMATION		Change	☐ Add	☐ Delete		
7A. Pollutant Code			Change 7B. Annual Emissions	□ Auu	■ Delete		
	_		5.7	Dound			
PM 10 FLTRBLE	_		<u> </u>	Pounds			
8. Emission Basis	☐ CEM ☐ Stack Tes	st 🔲 PE	_		Landfill Model		
(Please check one)	MAERS E	Emission Factor	Other (Attach D				
	or 9B. Exponent 9C.	Emission Factor g/KW-hr	Unit Code	10. Control Efficiency	/ Weight Percent		
02 11. Comment		g/Kvv-iii			Weight i ercont		
	actor for Tier 4 RICE; 75 kg	w (100 hp) and	d estimated 1,720 hours rur	n in 2019			
EMISSION INFO	RMATION		☐ Change	☐ Add	■ Delete		
7A. Pollutant Code			7B. Annual Emissions				
SO2			2.1	Pounds	is		
8. Emission Basis	☐ CEM ☐ Stack Tes	st 🔲 PE	EM Mass Balance		Landfill Model		
	_				Lanunii wodei		
(Please check one) 9A. List Emission Factor		Emission Factor Emission Factor	Other (Attach D	Description) 10. Control Efficiency	,		
<u>0 0 0 7</u>	0 9B. Exponent 9C.	g/KW-hr	Unit Code		/ Weight Percent		
11. Comment		-					
FPA Fmission Fo	ctor for Tier 4 RICE: 75 kg	w (100 hp) and	estimated 1.720 hours rur	in in 2019: Low Sulfur Diesel			





2019

E-101 EMISSIONS

Authorized under 1994 PA 451, as amended. Completion of information is required. Civil and/or criminal penalties possible for providing false information.

FORM REFERENCE						
2. Form Type	3. AQD Source ID (S	RN) 4. Emission U	nit (EU) OR Reporting Group	(RG) ID		
E-101	B4243	EUSLAGS	EUSLAGSTACKERGEN			
5. Source Classification	Code (SCC)	1	6. Material Code			
20300101			Diesel			
EMISSION INFO	RMATION		☐ Change	☐ Add	Delete	
7A. Pollutant Code VOC			7B. Annual Emissions 53.7	Poul	nds	
8. Emission Basis	CEM Stac	k Test PE	EM Mass Balance	☐ Tank Model	Landfill Model	
(Please check one)	☐ MAE	RS Emission Factor	Other (Attach D	escription)		
9A. List Emission Factor		9C. Emission Factor	Unit Code	Control Efficien	су	
<u>0.1</u> 9	0	g/K'	W-hr		Weight Percent	
11. Comment						
EPA Emission Factor for Tier 4 RICE; 75 kw (100 hp) and estimated 1,720 hours run in 2019						



2019

E-101 EMISSIONS

Authorized under 1994 PA 451, as amended. Completion of information is required. Civil and/or criminal penalties possible for providing false information.

FORM REFEREI	FORM REFERENCE						
2. Form Type	3. AQD Source ID (SRN)	4. Emission U	nit (EU) OR Reporting (Group (RG) ID			
E-101	B4243		ERMAGSEPARATOR				
Source Classification	n Code (SCC)		6. Material Code				
20300101	10000 (000)		Diesel				
20000101			Dioooi				
EMISSION INFO	RMATION		☐ Change	☐ Add	☐ Delete		
7A. Pollutant Code CO			7B. Annual Emission 2120.7	ns Pounds			
8. Emission Basis			_		Landfill Model		
(Please check one) 9A. List Emission Factor		mission Factor Emission Factor	Other (At	ttach Description) 10. Control Efficiency			
<u>5.0</u>	or 9B. Exponent 9C. 0	g/KW-hr	Unit Code	TO. CONTROL ETHICIENCY	Weight Percent		
11. Comment				-			
EPA Emission Fa	actor for Tier 3 RICE; 112	kw (150 hp) ar	nd estimated 1,720 ho	ours run in 2019			
———							
EMISSION INFO	RMATION		Change	☐ Add	Delete		
7A. Pollutant Code			7B. Annual Emission	ns .			
NOX			1696.6	Pounds	i		
	☐ CEM ☐ Stack Tes	t PE	Mass Bal	lance	Landfill Model		
(Please check one)		mission Factor	Other (At	ttach Description)			
9A. List Emission Facto	· ·	Emission Factor	Unit Code	10. Control Efficiency			
	0	g/KW-hr			Weight Percent		
	actor for Tier 3 RICE; 112	kw (150 hn) an	d estimated 1 720 hr	oure run in 2019			
LI /\ LIIIIOOIOII : a	lotor for field tribe, file	(100 Hp) a	d Communica 1,720 m	7013 Tull III 2013			
EMISSION INFO	RMATION		☐ Change	☐ Add	☐ Delete		
7A. Pollutant Code			7B. Annual Emission				
PM 10 FLTRBLE	F		127.2	Pounds	:		
	_	st 🗖 PE	Mass Bal	_	_		
	_				Landfill Model		
(Please check one)		mission Factor	Other (At	ttach Description) 10. Control Efficiency			
9A. List Emission Facto 0 • 3	or 9B. Exponent 9C.	g/KW-hr	Unit Code	10. Control Efficiency	Weight Percent		
11. Comment		<u> </u>					
EPA Emission Fa	actor for Tier 3 RICE; 112	kw (150 hp) an	d estimated 1,720 ho	ours run in 2019			
EMISSION INFO	RMATION		☐ Change	☐ Add	Delete		
7A. Pollutant Code			7B. Annual Emission	is			
SO2			3.1	Pounds	i		
8. Emission Basis	CEM Stack Tes	t PE	_	lance Tank Model	Landfill Model		
(Please check one)		mission Factor	,	ttach Description)			
9A. List Emission Facto	or 9B. Exponent 9C.	Emission Factor	Unit Code	10. Control Efficiency	Weight Percent		
	<u> </u>	g/KW-hr			Weight Felcent		
	ctor for Tier 3 RICE: 112 I	kw (150 hp) an	d estimated 1.720 ho	ours run in 2019; Low Sulfur Diesel			





2019

E-101 EMISSIONS

Authorized under 1994 PA 451, as amended. Completion of information is required. Civil and/or criminal penalties possible for providing false information.

FORM REFEREI	VCE				
Form Type	3. AQD Source ID (SR	(N) 4. Emission U	Init (EU) OR Reporting Group	(RG) ID	
E-101	B4243	EUFEEDE	ERMAGSEPARATORGEN		
5. Source Classification	Code (SCC)	'	6. Material Code		
20300101			Diesel		
EMISSION INFO	RMATION		☐ Change	☐ Add	Delete
7A. Pollutant Code VOC			7B. Annual Emissions 637.2	Pou	unds
8. Emission Basis	CEM Stack	Test PE	Mass Balance	Tank Model	Landfill Model
(Please check one)	☐ MAEF	RS Emission Factor	Other (Attach D	escription)	
9A. List Emission Factor	or 9B. Exponent	9C. Emission Factor	Unit Code	10. Control Efficier	ncy
<u> 1.5</u>	0	g/KW-hr			Weight Percent
11. Comment					
EPA Emission Factor for Tier 3 RICE; 112 kw (150 hp) and estimated 1,720 hours run in 2019					



2019

E-101 EMISSIONS

Authorized under 1994 PA 451, as amended. Completion of information is required. Civil and/or criminal penalties possible for providing false information.

FORM REFERENCE						
2. Form Type	3. AQD Source ID (SRN)	4. Emission U	Init (EU) OR Reporting Group	(RG) ID		
E-101	B4243	EULIGHT		· - /		
Source Classification	n Code (SCC)		6. Material Code			
20300101	,		Diesel			
			<u> </u>			
EMISSION INFO	RMATION		☐ Change	☐ Add	☐ Delete	
7A. Pollutant Code CO			7B. Annual Emissions 265.4	Pound	s	
	CEM Stack Tes		_	Tank Model	Landfill Model	
(Please check one) 9A. List Emission Factor		mission Factor Emission Factor	Other (Attach D	Description) 10. Control Efficiency		
<u>3.5</u>	0 	g/KW-hr			Weight Percent	
11. Comment						
EPA Emission Fa	actor for Tier 4 RICE; 7 lig	ht units at 20 k	w (27 hp) each and estima	ated 1,720 hours run in 2019	·	
			1			
EMISSION INFO	RMATION		☐ Change	☐ Add	Delete	
7A. Pollutant Code			7B. Annual Emissions			
NOX			30.3	Pounds	S	
8. Emission Basis	CEM Stack Tes	t PE	EM Mass Balance	Tank Model	Landfill Model	
(Please check one)		mission Factor	Other (Attach D	escription)		
9A. List Emission Facto	· ·	Emission Factor	: Unit Code	10. Control Efficiency		
0 - 4	0	g/KW-hr			Weight Percent	
	actor for Tier 4 RICE; 7 ligh	nt units at 20 kv	w (27 hp) each and estimat	ted 1,720 hours run in 2019		
	, ,		\ 17	,		
EMISSION INFO	RMATION		☐ Change	☐ Add	☐ Delete	
7A. Pollutant Code			7B. Annual Emissions	- 1-2-0-		
PM 10 FLTRBLE	Ē		1.5	Pounds	S	
	E CEM Stack Tes	st 🔲 PE	Mass Balance	☐ Tank Model	Landfill Model	
	_				Landini Model	
(Please check one) 9A. List Emission Factor	or 9B. Exponent 9C.	mission Factor Emission Factor	Other (Attach D	Description) 10. Control Efficiency		
0.0 2	<u>0</u>	g/KW-hr			Weight Percent	
11. Comment		11 12 15 00 In	(27.1.) I and retired	: 11 =001		
EPA Emission Fa	ctor for Tier 4 RICE; / ligr	nt units at 20 KV	w (27 hp) each and estimat	ted 1,720 hours run in 2019		
			Т			
EMISSION INFO	RMATION		☐ Change	☐ Add	Delete	
7A. Pollutant Code			7B. Annual Emissions			
SO2			0.6	Pounds	8	
8. Emission Basis	CEM Stack Tes	it 🗖 PE	Mass Balance	Tank Model	Landfill Model	
(Please check one)		mission Factor	Other (Attach D			
9A. List Emission Facto	·	Emission Factor	Unit Code	10. Control Efficiency	Weight Percent	
<u>0 - 0 0 7</u> 11. Comment	_0	g/KW-hr			weight refert	
	ctor for Tier 4 RICE: 7 ligh	nt units at 20 kv	w (27 hp) each and estimat	ted 1.720 hours run in 2019:	low sulfur diesel	





2019

E-101 EMISSIONS

Authorized under 1994 PA 451, as amended. Completion of information is required. Civil and/or criminal penalties possible for providing false information.

AQD Source ID (SR	RN) 4. Emission U	4. Emission Unit (EU) OR Reporting Group (RG) ID				
B4243	EULIGHT	EULIGHTGENS				
Code (SCC)	•	6. Material Code				
		Diesel				
MATION		☐ Change	☐ Add	Delete		
		7B. Annual Emissions	Davis	da.		
		14.4	Pound	1S		
CEM Stack	Test PE	M Mass Balance	Tank Model	Landfill Model		
■ MAEF	RS Emission Factor	Other (Attach De	escription)			
	9C. Emission Factor	Unit Code	10. Control Efficienc	у		
0	g/K\	<i>N</i> -hr		Weight Percent		
EPA Emission Factor for Tier 4 RICE; 7 light units at 20 kw (27 hp) each and estimated 1,720 hours run in 2019						
	B4243 Code (SCC) MATION CEM Stack MAEF 9B. Exponent 0	B4243 EULIGHTO Code (SCC) MATION CEM Stack Test PE MAERS Emission Factor 9B. Exponent 9C. Emission Factor g/KN	B4243 EULIGHTGENS 6. Material Code Diesel MATION Change 7B. Annual Emissions 14.4 CEM Stack Test PEM Mass Balance MAERS Emission Factor Other (Attach Desertion of Desert	B4243 EULIGHTGENS 6. Material Code Diesel MATION Change Add 7B. Annual Emissions 14.4 Pound CEM Stack Test PEM Mass Balance MAERS Emission Factor Other (Attach Description) 9B. Exponent O G/KW-hr 10. Control Efficience O/KW-hr		



2019

E-101 EMISSIONS

Authorized under 1994 PA 451, as amended. Completion of information is required. Civil and/or criminal penalties possible for providing false information.

FORM REFERENCE							
2. Form Type	3. AQD Source ID (SRN)	4. Emission U	Unit (EU) OR Reporting C	Group (RG) ID			
E-101	B4243		CONVEYGEN1		•		
5. Source Classification	n Code (SCC)		6. Material Code				
20300101			Diesel				
EMISSION INFO	RMATION		☐ Change	☐ Add	☐ Delete		
7A. Pollutant Code			7B. Annual Emissions	ns			
СО			732.4	Pounds	<u> </u>		
8. Emission Basis	☐ CEM ☐ Stack Tes	st 🗖 PE	EM Mass Bala	lance Tank Model	Landfill Model		
(Please check one)	_	Emission Factor	_	ttach Description)			
9A. List Emission Factor	or 9B. Exponent 9C.	Emission Factor	Unit Code	10. Control Efficiency			
3.5		g/KW-hr			Weight Percent		
11. Comment		(74 bp) and	-timetod 1 720 hour	t 0040			
EPA EIIIISSIUII I a	actor for Tier 4 RICE; 55 k	.W (/4 IIP) and t	estimated 1,720 Hour	'S run in 2019			
EMICSION INFO	NOM A TION						
EMISSION INFO	RIVIATION		☐ Change	☐ Add	■ Delete		
7A. Pollutant Code	· -		7B. Annual Emissions	i <mark>S</mark>			
NOX			83.7	Pounds	;		
8. Emission Basis	☐ CEM ☐ Stack Tes	st 🗖 PE	EM Mass Bala	lance Tank Model	Landfill Model		
(Please check one)	_	Emission Factor		ttach Description)			
9A. List Emission Factor		Emission Factor	Unit Code	10. Control Efficiency			
0 . 4	0	g/KW-hr			Weight Percent		
11. Comment	ter for Tion 4 DICE: EE k	· /74 ha) and		···· ti- 0040			
EPA EMISSION Fa	actor for Tier 4 RICE; 55 kv	w (/4 hp) and e	estimated 1,720 nous	s run in 2019			
EMISSION INFO	DMATION .		T	П	=		
	KIVIA I ION		☐ Change	☐ Add	☐ Delete		
7A. Pollutant Code			7B. Annual Emissions				
PM 10 FLTRBLE	_		4.2	Pounds	;		
8. Emission Basis	☐ CEM ☐ Stack Tes	st 🔲 PE	EM Mass Bala	lance Tank Model	Landfill Model		
(Please check one)	■ MAERS E	Emission Factor	Other (At	ttach Description)			
9A. List Emission Factor	or 9B. Exponent 9C.	Emission Factor	Unit Code	10. Control Efficiency			
0 0 2 11. Comment		g/KW-hr			Weight Percent		
	actor for Tier 4 RICE; 55 kv	w (74 hp) and c	estimated 1.720 hour	e run in 2019			
LI / L	otorior fior fine_,	N (1 111p-)	75timatou 1,1.2.1.1.1	3 1011 111 2010			
EMISSION INFO	EMISSION INFORMATION						
7A. Pollutant Code			☐ Change 7B. Annual Emissions		■ Delete		
SO2	802						
			<u> </u>	Pounds			
8. Emission Basis	CEM Stack Tes	st 🔲 PE	EM 🔲 Mass Bala	lance Tank Model	Landfill Model		
(Please check one)		Emission Factor		ttach Description)			
9A. List Emission Facto	· ·	Emission Factor	Unit Code	10. Control Efficiency	Waight Darcent		
0007 11. Comment		g/KW-hr			Weight Percent		
EPA Emission Factor for Tier 4 RICE: 55 kw (74 hp) and estimated 1,720 hours run in 2019; Low Sulfur Diesel							





2019

E-101 EMISSIONS

Authorized under 1994 PA 451, as amended. Completion of information is required. Civil and/or criminal penalties possible for providing false information.

FORM REFEREN	VCE						
2. Form Type	3. AQD Source ID (S	RN) 4. Emission U	4. Emission Unit (EU) OR Reporting Group (RG) ID				
E-101	B4243	EUSLAGO	EUSLAGCONVEYGEN1				
5. Source Classification	Code (SCC)	1	6. Material Code				
20300101			Diesel				
EMISSION INFORMATION			☐ Change	☐ Add	Delete		
7A. Pollutant Code VOC			7B. Annual Emissions 39.8	Pounds			
o. Emission Basis		k Test PE		Tank Model	Landfill Model		
(Please check one) 9A. List Emission Factor		RS Emission Factor 9C. Emission Factor	- Curior fraction B	escription) 10. Control Efficien	CV		
			W-hr		Weight Percent		
11. Comment		_			_		
EPA Emission Fa	actor for Tier 4 RICE;	55 kw (74 hp) and	estimated 1,720 hours run	in 2019			



2019

E-101 EMISSIONS

Authorized under 1994 PA 451, as amended. Completion of information is required. Civil and/or criminal penalties possible for providing false information.

FORM REFERENCE							
2. Form Type	3. AQD Source ID (SRN)	4. Emission U	Init (EU) OR Reporting Gro	oup (RG) ID			
E-101	B4243		SCREENGEN	,			
Source Classification	n Code (SCC)		6. Material Code				
20300101	,		Diesel				
EMISSION INFO	RMATION		☐ Change	☐ Add	☐ Delete		
7A. Pollutant Code CO			7B. Annual Emissions 1098.5	Pounds	;		
	CEM Stack Tes		_		Landfill Model		
(Please check one) 9A. List Emission Factor		Emission Factor Emission Factor	Other (Attac	th Description) 10. Control Efficiency			
<u>3.5</u>	or 9B. Exponent 9C.	g/KW-hr	Unit Code	10. Control Efficiency	Weight Percent		
11. Comment							
EPA Emission Fa	actor for Tier 4 RICE; 83 k	.w (111 hp) and	d estimated 1,720 hours	run in 2019			
							
EMISSION INFO	PRMATION		Change	☐ Add	Delete		
7A. Pollutant Code			7B. Annual Emissions				
NOX			125.5	Pounds	3		
	☐ CEM ☐ Stack Tes	st PE	EM Mass Baland	ce Tank Model	Landfill Model		
(Please check one)		Emission Factor	Other (Attac	:h Description)			
9A. List Emission Facto	· ·	Emission Factor	Unit Code	10. Control Efficiency	144 July Demont		
		g/KW-hr	_		Weight Percent		
	actor for Tier 4 RICE; 83 kv	w (111 hp) and	Lestimated 1.720 hours	run in 2019			
— (,, —,,,,,,,,,,,,,,,,,,,,,,,,,,,,,,,,,	10101 101 1131 1111 ,	W (11		1011 111 2010			
EMISSION INFO	RMATION		☐ Change	☐ Add	☐ Delete		
7A. Pollutant Code			7B. Annual Emissions				
PM 10 FLTRBLE	E		6.3	Pounds	3		
	☐ CEM ☐ Stack Tes	st 🔲 PE	Mass Baland	ce Tank Model	Landfill Model		
	_		_		Lanuni wouei		
(Please check one) 9A. List Emission Factor	or 9B. Exponent 9C.	Emission Factor Emission Factor	Other (Attac	th Description) 10. Control Efficiency	_		
<u>0 0 2</u>		g/KW-hr			Weight Percent		
11. Comment							
EPA Emission Fa	actor for Tier 4 RICE; 83 kv	м (111 hp) and	estimated 1,720 hours	run in 2019			
EMISSION INFO	RMATION		Change	☐ Add	Delete		
7A. Pollutant Code			7B. Annual Emissions				
SO2			2.3	Pounds	<u> </u>		
8. Emission Basis	CEM Stack Tes	st 🗖 PE	EM Mass Baland	ce Tank Model	Landfill Model		
(Please check one)		mission Factor	,	ch Description)			
9A. List Emission Facto	'	Emission Factor	Unit Code	10. Control Efficiency	Welsta Danson		
007 11. Comment		g/KW-hr			Weight Percent		
EPA Emission Factor for Tier 4 RICE; 83 kw (111 hp) and estimated 1,720 hours run in 2019; Low Sulfur Diesel							





2019

E-101 EMISSIONS

Authorized under 1994 PA 451, as amended. Completion of information is required. Civil and/or criminal penalties possible for providing false information.

FORM REFERENCE							
Form Type	3. AQD Source ID (SRN) 4. Emission Unit (EU) OR Reporting Group (RG) ID						
E-101	B4243	EUSLAGS	SCREENGEN				
5. Source Classification	Code (SCC)	-	6. Material Code				
20300101			Diesel				
EMISSION INFO	RMATION		☐ Change	☐ Add	Delete		
7A. Pollutant Code VOC			7B. Annual Emissions 59.6	Pou	ınds		
8. Emission Basis	CEM Stack	Test PE	Mass Balance	Tank Model	Landfill Model		
(Please check one)	☐ MAEI	RS Emission Factor	Other (Attach D	escription)			
9A. List Emission Factor 9B. Exponent 9C. Emission Factor			Unit Code	Control Efficier	ncy		
<u>0.1 9 </u>		g/K	W-hr		Weight Percent		
11. Comment							
EPA Emission Fa	ctor for Tier 4 RICE;	83 kw (111 hp) and	d estimated 1,720 hours rur	n in 2019			



2019

E-101 EMISSIONS

Authorized under 1994 PA 451, as amended. Completion of information is required. Civil and/or criminal penalties possible for providing false information.

FORM REFERENCE						
2. Form Type	3. AQD Source ID (SRN)	4. Emission U	Init (EU) OR Reporting G	Group (RG) ID		
E-101	B4243		DERSTACKERGEN			
Source Classification	n Code (SCC)		6. Material Code			
20300101	10000 (000)		Diesel			
20000101			Diocoi			
EMISSION INFORMATION			☐ Change	☐ Add	☐ Delete	
7A. Pollutant Code CO			7B. Annual Emissions 989.7	s Pounds		
	CEM Stack Tes	-	_		Landfill Model	
(Please check one) 9A. List Emission Factor		mission Factor Emission Factor	Other (Att	tach Description) 10. Control Efficiency		
<u>3.5</u>	or 9B. Exponent 9C. 0	g/KW-hr	Unit Code	10. Control Efficiency	Weight Percent	
11. Comment						
EPA Emission Fa	actor for Tier 4 RICE; 75 k	w (100 hp) and	d estimated 1,720 hou	ırs run in 2019		
			<u> </u>			
EMISSION INFO	RMATION		Change	☐ Add	Delete	
7A. Pollutant Code			7B. Annual Emissions	s		
NOX			113.1	Pounds	i	
	☐ CEM ☐ Stack Tes	t PE	EM Mass Bala	ance Tank Model	Landfill Model	
(Please check one)		mission Factor	Other (Att	tach Description)		
9A. List Emission Facto	· ·	Emission Factor	Unit Code	10. Control Efficiency		
	0	g/KW-hr			Weight Percent	
	actor for Tier 4 RICE; 75 k	w (100 hp) and	Lestimated 1 720 hou	ire run in 2019		
LI /\ LIIIIOOIOII : a	10101 101 - 1010 <u>-</u> , 1010	W (100 Hp) and	63timatod 1,120 1.54	13 1411 111 2010		
EMISSION INFO	RMATION		☐ Change	☐ Add	☐ Delete	
7A. Pollutant Code			7B. Annual Emissions			
PM 10 FLTRBLE	F		5.7	Pounds	:	
		st 🗖 PE	Mass Bala	_	_	
	_				Landfill Model	
(Please check one)		mission Factor	Other (Att	tach Description) 10. Control Efficiency		
9A. List Emission Facto	or 9B. Exponent 9C.	g/KW-hr	Unit Code	10. CONTROL ELLICIENCY	Weight Percent	
11. Comment		<u> </u>				
EPA Emission Fa	actor for Tier 4 RICE; 75 kg	w (100 hp) and	estimated 1,720 hou	rs run in 2019		
EMISSION INFO	RMATION		☐ Change	☐ Add	Delete	
7A. Pollutant Code			7B. Annual Emissions	s		
SO2	_		2.1	Pounds	i	
8. Emission Basis	CEM Stack Tes	t 🗖 PE	_	ance Tank Model	Landfill Model	
(Please check one)		mission Factor		tach Description)		
9A. List Emission Facto	'	Emission Factor	Unit Code	10. Control Efficiency	Weight Percent	
007 11. Comment	_0	g/KW-hr			weight reident	
EPA Emission Factor for Tier 4 RICE; 75 kw (100 hp) and estimated 1,720 hours run in 2019; Low Sulfur Diesel						





2019

E-101 EMISSIONS

Authorized under 1994 PA 451, as amended. Completion of information is required. Civil and/or criminal penalties possible for providing false information.

FORM REFEREN	VCE						
2. Form Type	3. AQD Source ID (S	RN) 4. Emission U	4. Emission Unit (EU) OR Reporting Group (RG) ID				
E-101	B4243	EUFEEDE	EUFEEDERSTACKERGEN				
5. Source Classification	Code (SCC)	1	6. Material Code				
20300101			Diesel				
EMISSION INFORMATION			☐ Change	☐ Add	Delete		
7A. Pollutant Code VOC				Pounds			
8. Emission Basis	CEM Stac	k Test PE	Mass Balance	Tank Model	Landfill Model		
(Please check one)	☐ MAE	RS Emission Factor	Other (Attach D	escription)			
9A. List Emission Factor 9B. Exponent 9C. Emission Factor			Unit Code	Control Efficien	су		
<u>0.1</u> 9	0	g/K'	W-hr		Weight Percent		
11. Comment							
EPA Emission Factor for Tier 4 RICE; 75 kw (100 hp) and estimated 1,720 hours run in 2019							



2019

E-101 EMISSIONS

Authorized under 1994 PA 451, as amended. Completion of information is required. Civil and/or criminal penalties possible for providing false information.

FORM REFERENCE						
2. Form Type	3. AQD Source ID (SRN)	4. Emission U	Init (EU) OR Reporting Grou	up (RG) ID		
E-101	B4243		CONVEYGEN2		!	
5. Source Classification	n Code (SCC)		6. Material Code		-	
20300101			Diesel			
EMISSION INFO	RMATION		☐ Change	☐ Add	Delete	
7A. Pollutant Code			7B. Annual Emissions			
СО			732.4	Pounds	<u>s</u>	
8. Emission Basis	☐ CEM ☐ Stack Tes	st 🗖 PE	EM Mass Balance	ce Tank Model	Landfill Model	
(Please check one)	☐ MAERS F	Emission Factor	Other (Attach	n Description)	1	
9A. List Emission Factor	tor 9B. Exponent 9C.	Emission Factor	Unit Code	10. Control Efficiency		
3.5 11. Comment		g/KW-hr			Weight Percent	
	actor for Tier 4 RICE; 55 k	(74 hn) and	actimated 1 720 hours ru	un in 2010	ļ	
EFA EIIIIOOIOITTO	ACIOI IOI TIGI 4 IXIOL, OU IX	.W (14 HP) and	esumateu 1,720 nooro re	JII III 2018		
EMISSION INFO			T=	=	=	
	RIVIATION		☐ Change	☐ Add	☐ Delete	
7A. Pollutant Code			7B. Annual Emissions		I	
NOX			83.7	Pounds —	s	
8. Emission Basis	☐ CEM ☐ Stack Tes	st 🔲 PE	EM Mass Balance	e Tank Model	Landfill Model	
(Please check one)		Emission Factor	Other (Attach	n Description)		
9A. List Emission Facto	tor 9B. Exponent 9C.	Emission Factor	Unit Code	10. Control Efficiency		
	0	g/KW-hr			Weight Percent	
	actor for Tier 4 RICE; 55 kv	ou (74 hn) and ∈	octimated 1 720 hours ru	in in 2010		
LI A LIMOUOI	ICLUI IOI TIGI TIXIOL, SS	N (17 11p) and	55timateu 1,720 nouto	II III ZU13		
EMISSION INFO	RMATION		Change	☐ Add	☐ Delete	
7A. Pollutant Code			Change 7B. Annual Emissions	□ Auu	■ Delete	
	_		4.2	Dound		
PM 10 FLTRBLE	_		<u> </u>	Pounds	_	
8. Emission Basis	☐ CEM ☐ Stack Tes	st 🔲 PE	<u>—</u>		Landfill Model	
(Please check one)	MAERS E	Emission Factor	Other (Attach	Description)		
	tor 9B. Exponent 9C.		Unit Code	10. Control Efficiency		
	<u> </u>	g/KW-hr			Weight Percent	
	actor for Tier 4 RICE; 55 kv	.w (74 hp) and e	estimated 1,720 hours ru	ın in 2019		
		<u> </u>				
EMISSION INFO	RMATION		☐ Change	☐ Add	■ Delete	
7A. Pollutant Code			7B. Annual Emissions	- / 10.0.		
SO2						
2 Faritaian Pagis	☐ CEM ☐ Stack Tes	st 🔲 PE	EM Mass Balance		Landfill Model	
	_		77		Langiiii iviouei	
(Please check one) 9A. List Emission Factor		Emission Factor Emission Factor	Other (Attach	n Description) 10. Control Efficiency		
<u>0 0 0 7</u>		g/KW-hr	Utilit Code	10. Control Emoioney	/ Weight Percent	
11. Comment		-			v	
EPA Emission Factor for Tier 4 RICE: 55 kw (74 hp) and estimated 1,720 hours run in 2019: Low Sulfur Diesel						





2019

E-101 EMISSIONS

Authorized under 1994 PA 451, as amended. Completion of information is required. Civil and/or criminal penalties possible for providing false information.

FORM REFEREI	VCE						
2. Form Type	3. AQD Source ID (S	SRN) 4. Emission U	4. Emission Unit (EU) OR Reporting Group (RG) ID				
E-101	B4243	EUSLAGO	EUSLAGCONVEYGEN2				
5. Source Classification	Code (SCC)	•	6. Material Code				
20300101			Diesel				
EMISSION INFORMATION			☐ Change	☐ Add	Delete		
7A. Pollutant Code VOC				Pounds			
8. Emission Basis	CEM Stace	ck Test 🔲 PE	Mass Balance	☐ Tank Model	Landfill Model		
(Please check one)	MAE	RS Emission Factor	Other (Attach D	escription)			
9A. List Emission Factor 9B. Exponent 9C. Emission Factor				10. Control Efficien	су		
<u> </u>	0	g/K'	W-hr		Weight Percent		
11. Comment							
EPA Emission Fa	actor for Tier 4 RICE;	55 kw (74 hp) and	estimated 1,720 hours run	in 2019			