FINAL REPORT



AIR QUALITY DIVISION

ZFS ITHACA, LLC

SRN: P0788 ITHACA, MICHIGAN

SOURCE TESTING REPORT: SRN: P0788
EUDC, EUMEALGRINDING, EUPELLETIZING, EUPREP AND
EUEXTRACTION

RWDI #2304326 August 7, 2023

SUBMITTED TO

Brandon LaRosa Environmental Engineer BrandonL@zfsinc.com

Kimberly James EHS Manager Kimberly.James@zfsithaca.com

ZFS ITHACA, LLC 1266 E Washington Road Ithaca, Michigan 48847

SUBMITTED BY

Brad Bergeron, A.Sc.T., d.E.T. Senior Project Manager | Principal Brad.Bergeron@rwdi.com | ext. 2428

Steve Smith, QSTI Project Manager Steve.Smith@rwdi.com

Mason Sakshaug, QSTI USA Source Testing Supervisor Mason.Sakshaug@rwdi.com

RWDI USA LLC
Consulting Engineers & Scientists
2239 Star Court
Rochester Hills, Michigan 48309
T: 248.841.8442
F: 519.823.1316

P0788_test_20230613



©2022 RWDI USA LLC ('RWDI') ALL RIGHTS RESERVED.

This document is intended for the sole use of the party to whom it is addressed and may contain information that is privileged and/or confidential. If you have received this in error, please notify us immediately. Accessible document formats provided upon request © RWDI name and logo are registered trademarks in Canada and the United States of America.

SY

RWDI#2304326 August 7, 2023

EXECUTIVE SUMMARY

RWDI USA LLC (RWDI) was retained by ZFS Ithaca, LLC (ZFS) to complete the emission sampling program at the ZFS facility located at 1266 E Washington Road, Ithaca, Michigan. The testing program included the following sources:

- > meal dryer-cooler operations (EUDC);
- > soybean meal grinding operations (EUMEALGRINDING);
- soybean hull pelletizing system (EUPELLETIZING);
- > soybean preparation process (EUPREP); and
- > soybean oil extraction process (EUEXTRACTION).

The testing was required per State of Michigan Department of Environment, Great Lakes and Energy (EGLE) Permit to Install (PTI) 20-17E. Testing took place on June 13-14, 2023.

The testing program covered the following:

- ➤ Particulate Matter (USEPA Method 5 or 17 and USEPA Method 202) for EUDC, EUMEALGRINDING, EUPELLETIZING, and EUPREP
- > Total gaseous non-methane organic emissions (TGNMO) (also referred to as VOCs in report) via USEPA Method 25 for EUDC and EUEXTRACTION



RWDI#2304326 August 7, 2023

Executive Table i: Results Summary

Source	Parameter	Concentration & Emission Rate					
Source		Run 1	Run 2	Run 3	Average	Permit Limit	
	Particulate Matter (lb/hr)	1.71	1.21	0.90	1.27	N/A	
	Particulate Matter (PM ₁₀ lb/hr)					4.00	
EUDC	Particulate Matter (PM _{2.5} lb/hr)					3.20	
	Particulate Matter (gr/dscf)	0.004	0.002	0.002	0.003	0.033	
	TGNMO as Hexane (lb/hr)	24.19	21.21	20.71	22.04	30.25	
	Particulate Matter (lb/hr)		0.11	0.15	0.17	0.80	
EUMEALGRINDING	Particulate Matter (PM₁₀ lb/hr)	0.25				0.80	
	Particulate Matter (PM _{2.5} lb/hr)					0.80	
	Particulate Matter (gr/dscf)	0.003	0.001	0.002	0.002	0.005	
	Particulate Matter (lb/hr)		0.07	0.06	0.07	1.60	
EUPELLETIZING	Particulate Matter (PM ₁₀ lb/hr)	0.08				0.80	
LOFELLEFIZING	Particulate Matter (PM _{2.5} lb/hr)					0.80	
	Particulate Matter (gr/dscf)	0.003	0.003	0.002	0.003	0.026	
	Particulate Matter (lb/hr)		A-P		2.48	16.17	
EUPREP	Particulate Matter (PM₁₀ lb/hr)	2.65	2.64	2.16		9.44	
EUFREF	Particulate Matter (PM _{2.5} lb/hr)					8.09	
	Particulate Matter (gr/dscf)	0.0033	0.0033	0.0027	0.0031	0.0153	
EUEXTRACTION	TGNMO as Hexane (lb/hr)	0.40	0.45	0.46	0.44	14.30	

SN

RWDI#2304326 August 7, 2023

TABLE OF CONTENTS

1	INTRODUCTION1
1.1	Location and Dates of Testing1
1.2	Description of Source1
1.3	Personnel Involved in Testing3
2	SUMMARY OF RESULTS4
2.1	Operating Data4
2.2	Applicable Permit Number4
3	SOURCE DESCRIPTION5
3.1	Description of Process and Emission Control Equipment5
3.2	Process Flow Sheet or Diagram5
3.3	Type and Quantity of Raw and Finished Materials5
3.4	Rated Capacity and Efficiency5
3.5	Process Instrumentation Monitored During the Test6
3.6	Maintenance on Equipment in Last Three Months6
4	SAMPLING AND ANALYTICAL PROCEDURES6
4.1	Stack Velocity, Temperature, and Volumetric Flow Rate7
4.2	Filterable Particulate Matter7
4.3	Condensable Particulate Matter7
4.4	Total Gaseous Non-Methane Organics (TGNMO)7
4.5	Description of Recovery and Analytical Procedures8
4.6	Sampling Port Description8



AUG 15 2023



RWDI#2304326 August 7, 2023

5	TEST RESULTS AND DISCUSSION8
5.1	Detailed Results 8 5.1.1 Discussion of Results 9
5.2	Variations in Testing Procedures9
5.3	Process Upset Conditions During Testing9
5.4	Audit Samples10
5.5	Process Data10
5.6	Particulate, VOCs, O ₂ /CO ₂ , Flows and Moisture10
5.7	Field Data Sheets10
5.8	Calibration Data10
5.9	Laboratory Data10
5.10	Example Calculations10
	*
	T OF TABLES ad Within the Report Text)
Table Table	1.3.1: List of Testing Personnel

LIST OF TABLES

(Found After the Report Text)

Table 1:	Summary of Sampling Parameters and Methodology
Table 2:	Sampling Summary and Sample Log
Table 3A:	Sampling Summary – Flow Characteristics (EUDC)
Table 3B:	Sampling Summary – Flow Characteristics (EUMEALGRINDING)
Table 3C:	Sampling Summary – Flow Characteristics (EUPELLETIZING)
Table 3D:	Sampling Summary – Flow Characteristics (EUPREP)
Table 3E:	Sampling Summary – Flow Characteristics (EUEXTRACTION)
Table 4:	Summary of Results – Particulate Matter and TGNMO Results

RWDI#2304326 August 7, 2023



LIST OF FIGURES

Figure 1: USEPA Method 3A Schematic
Figure 2: USEPA Method 5/202 Schematic
Figure 3: USEPA Method 17/202 Schematic
Figure 4: USEPA Method 25 Schematic
Figure 5: EUDC Emissions Stack Diagram

Figure 6: EUMEALGRINDING Emissions Stack Diagram EUPELLETIZING Emissions Stack Diagram

Figure 8: EUPREP Emissions Stack Diagram

Figure 9: EUEXTRACTION Emissions Stack Diagram

LIST OF APPENDICES

Appendix A: Process Data **Appendix B:** Particulate Matter

Appendix B1: EUDC Particulate Matter

Appendix B2:EUMEALGRINDING Particulate MatterAppendix B2:EUPELLETIZING Particulate Matter

Appendix B4: EUPREP Particulate Matter

Appendix C: VOC Data

Appendix C1: EUDC VOC Data

Appendix C2: EUEXTRACTION VOC Data

Appendix D: O₂ and CO₂ Data

Appendix D1: O₂ and CO₂ Data EUDC

Appendix D2: O₂ and CO₂ Data EUMEALGRINDING **Appendix D3:** O₂ and CO₂ Data EUPELLETIZING

Appendix D4: O₂ and CO₂ Data EUPREP

Appendix D5: O₂ and CO₂ Data EUEXTRACTION

Appendix E: Field Sheets

Appendix E1: EUDC Field Sheets

Appendix E2: EUMEALGRINDING Field Sheets **Appendix E3:** EUPELLETIZING Field Sheets

Appendix E4: EUPREP Field Sheets

Appendix E5: EUEXTRACTION Field Sheets

Appendix E6: O₂/CO₂ Field Sheets

SN

RWDI#2304326 August 7, 2023

Appendix F: Calibration Data

Appendix F1: Calibration Gases Certificates **Appendix F2:** Pitot & Probe Calibrations

Appendix F3: Console Calibrations

Appendix G: Laboratory Data

Appendix G1 USEPA Method 5 Lab Results
Appendix G2: USEPA Method 202 Lab Results
USEPA Method 25 Lab Results

Appendix H: Example Calculations

Appendix I: EGLE Correspondence and Test Plan

SY

RWDI#2304326 August 7, 2023

1 INTRODUCTION

RWDI USA LLC (RWDI) was retained by ZFS Ithaca, LLC (ZFS) to complete the emission sampling program at the ZFS facility located at 1266 E Washington Road, Ithaca, Michigan. The testing program included the following sources:

- > meal dryer-cooler operations (EUDC);
- soybean meal grinding operations (EUMEALGRINDING);
- soybean hull pelletizing system (EUPELLETIZING);
- > soybean preparation process (EUPREP); and
- soybean oil extraction process (EUEXTRACTION).

The testing was required per State of Michigan Department of Environment, Great Lakes and Energy (EGLE) Permit to Install (PTI) 20-17E. Testing took place on June 13-14, 2023.

The testing program covered the following:

- > Particulate Matter (USEPA Method 5 or 17 and USEPA Method 202) for EUDC, EUMEALGRINDING, EUPELLETIZING, and EUPREP
- > Total gaseous non-methane organic emissions (TGNMO) (also referred to as VOCs in report) via USEPA Method 25 for EUDC and EUEXTRACTION

1.1 Location and Dates of Testing

The test program was completed on June 13th and 14th, 2023 at the ZFS Ithaca facility.

1.2 Description of Source

ZFS Ithaca, LLC is a processing plant for soybeans. Descriptions of each emission unit being tested are below:

EUDC

EUDC is made up of three (3) meal dryers and one (1) meal cooler. This equipment is used to dry and cool the meal after soybean oil extraction. Each dryer and cooler has its own cyclone to control particulate emissions. Emissions from each cyclone are routed to a common stack, SVDC.

EUMEALGRINDING

EUMEALGRINDING is the process used to grind meal to the various sizes. It consists of three (3) hammermills, and emissions are controlled by a baghouse.

EUPELLETIZING

EUPELLETIZING is the process in which hulls are made into pellets. Equipment includes a system to pelletize hulls as well as a cooler. Emissions from EUPELLETIZING are controlled by a cyclone.

SI

RWDI#2304326 August 7, 2023

1.3 Personnel Involved in Testing

Table 1.3.1: Testing Personnel

Table 1.3.1: Testing Personnel		
Brandon LaRosa Environmental Engineer BrandonL@zfsinc.com	ZFS Ithaca, LLC 1266 E Washington Road	(616) 879-1715
Kimberly James EHS Manager Kimberly.James@zfsinc.com	Ithaca, MI 48847	(989) 449-6105
Regina Angellotti Environmental Quality Analyst AngellottiR1@michigan.gov	EGLE Cadillac Place, Suite 2-300 3058 West Grand Blvd. Detroit, MI 48202	
Brad Bergeron Senior Project Manager Brad.Bergeron@rwdi.com		(248) 817-9888
Mason Sakshaug Supervisor Mason.Sakshaug@rwdi.com		(989) 323-0355
Steve Smith Project Manager Steve.Smith@rwdi.com		(734) 751-9701
David Trahan Senior Field Technician David.Trahan@rwdi.com	RWDI USA LLC	
Mike Nummer Senior Field Technician Mike.Nummber@rwdi.com	2239 Star Court Rochester Hills, MI 48309	
Ben Durham Senior Field Technician Ben.Durham@rwdi.com		(248) 841-8441
Kate Strang Field Technician Kate.Strang@rwdi.com		
Cade Smith Field Technician Cade.Smith@rwdi.com		

37

RWDI#2304326 August 7, 2023

3 SOURCE DESCRIPTION

3.1 Description of Process and Emission Control Equipment

Refer to **Section 1.2** for a description of the process.

- > EUDC is controlled by four (4) cyclones.
- > EUMEALGRINDING is controlled by a baghouse.
- > EUPELLETIZING is controlled by a cyclone.
- > EUPREP is controlled by multiple baghouses and cyclones.
- > EUEXTRACTION is controlled by a mineral oil absorption system (MOS).

3.2 Process Flow Sheet or Diagram

Stack figures with dimensions, upstream and downstream distances, and point selection can be found in the **Figures** section. A process diagram can be made available upon request.

3.3 Type and Quantity of Raw and Finished Materials

Section 1.2 provides a detailed description of each of the different processes being tested.

3.4 Rated Capacity and Efficiency

The rated capacity for the equipment tested is as follows:

- ➤ EUDC
 - o All 4 cyclones combined are designed to handle 17,900 CFM.
- > EUMEALGRINDING
 - o Baghouse is designed to handle 19,500 CFM
- > EUPELLETIZING
 - Cyclone is designed to handle 9,500 CFM

KM

RWDI#2304326 August 7, 2023

4.1 Stack Velocity, Temperature, and Volumetric Flow Rate

The exhaust velocities and flow rates were determined following U.S. EPA Method 2, "Determination of Stack Gas Velocity and Volumetric Flow Rate (Type S Pitot Tube)". Velocity measurements were taken with a pre-calibrated S-Type pitot tube and incline manometer or digital manometer. Volumetric flow rates were determined following the equal area method as outlined in U.S. EPA Method 2. Temperature measurements were made simultaneously with the velocity measurements and were conducted using a chromel-alumel type "k" thermocouple in conjunction with a calibrated digital temperature indicator. A cyclonic flow check was performed on each source. Flowrates were taken with the particulate matter testing.

The dry molecular weight of the stack gas was determined following calculations outlined in U.S. EPA Method 3A, "Gas Analysis for the Determination of Dry Molecular Weight." A bag sample was taken throughout each test and then analyzed by an O_2/CO_2 Servomex analyzer.

Stack moisture content was determined through direct condensation and according to U.S. EPA Method 4, "Determination of Moisture Content of Stack Gases" and was done along with the particulate matter testing.

4.2 Filterable Particulate Matter

Particulate matter (PM/PM $_{10}$ /PM $_{2.5}$) was withdrawn isokinetically from the source and collected on a glass fiber filter maintained at a temperature of 120 \pm 14 °C (248 \pm 25 °F), or an in-stack filter using Method 17. The FPM mass was determined gravimetrically. Method 5 acetone rinse and filters were analyzed by RWDI's in-house laboratory.

4.3 Condensable Particulate Matter

The CPM was collected in dry impingers after filterable PM was collected on a filter maintained using Method 5 or Method 17. The organic and aqueous fractions of the impingers and an out-of-stack CPM filter were dried and weighed; the total of the impinger fractions and the CPM filter represents the CPM. Method 202 analysis was completed by Bureau Veritas at their laboratory in Mississauga, Ontario.

4.4 Total Gaseous Non-Methane Organics (TGNMO)

The stack was sampled using modified USEPA Method 25. Sample gas was introduced into a specially prepared stainless-steel, pre-evacuated canister. A pump-ventilated sampling line was used during sample collection as pressurized sampling requires an additional pump to provide positive pressure to the sample canister. A sample of air was drawn through a sampling train comprised of components that regulate the rate and duration of sampling into the pre-evacuated and passivated canister. After the air sample was collected, the canister valve was closed, an identification tag was attached to the canister, and the canister was transported to the M25Lab, Inc. laboratory in Hendersonville, North Carolina for analysis. The probe and filter box were not heated due to safety concerns as discussed as a modification in the Test Plan. Results for TGNOCs were provided as Hexane.

SY

RWDI#2304326 August 7, 2023

Source	Parameter	Concentration & Emission Rate					
		Run 1	Run 2	Run 3	Average	Permit Limit	
EUPREP	Particulate Matter (lb/hr)	2.65 0.0033	2.64	2.16	2.48	16.17	
	Particulate Matter (PM ₁₀ lb/hr)					9.44	
	Particulate Matter (PM _{2.5} lb/hr)					8.09	
	Particulate Matter (gr/dscf)		0.0033	0.0027	0.0031	0.0153	
EUEXTRACTION	TGNMOC as Hexane (lb/hr)	0.40	0.45	0.46	0.44	14.30	

5.1.1 Discussion of Results

The detailed results can be found in the following Appendix:

- Appendix B Particulate Matter
- Appendix C TGNMO
- Appendix D O2 and CO2

5.2 Variations in Testing Procedures

Due to the presence of the storage and use of hexane at the EUDC source, the area is designated as intrinsically safe. Normally, Method 25 is a heated method but due to safety concerns, no power or electricity is allowed inside the intrinsically safe zone. Method 17 was used in lieu of Method 5 for the same reasons (cannot heat probe or filter box). All other electrical necessities were outside the intrinsically safe zone. This was discussed in the original test plan submission as a modification.

In the original test plan, VOCs were to be measured by TO-15, but after discussions with EGLE, Method 25 was used instead.

Due to moisture on the 1st filter from Test 1 on EUDC, once the vacuum increased, RWDI stopped the test, completed an interim leak check, replaced the filter, leak checked again and continued testing. Ms. Angellotti from EGLE was present at site during this variation from the original test plan.

5.3 Process Upset Conditions During Testing

ZFS representatives were monitoring the process during testing to ensure that the process was operating under normal conditions.

RECEIVED

AUG 15 2023



TABLES



Table 1: Summary of Sampling Parameters and Methodology

Source Location	No. of Tests per Stack	Sampling Parameter	Sampling Method	
	3	Velocity, Temperature and Flow Rate	U.S. EPA [1] Methods 1-4	
EUDC	3	PM / PM ₁₀ / PM _{2.5}	U.S. EPA [1] Method 17/202	
EODC	3	Oxygen / Carbon Dioxide	U.S. EPA [1] Method 3A	
	3	TGNMO	U.S. EPA [1] Method 25	
	3	Velocity, Temperature and Flow Rate	U.S. EPA ^[1] Methods 1, 2 and 4	
EUMEALGRINDING	3	PM / PM ₁₀ / PM _{2.5}	U.S. EPA [1] Method 5/202	
	3	Oxygen / Carbon Dioxide	U.S. EPA [1] Method 3A	
	3	Velocity, Temperature and Flow Rate	U.S. EPA ^[1] Methods 1, 2 and 4	
EUPELLETIZING	3	PM / PM ₁₀ / PM _{2.5}	U.S. EPA [1] Method 5/202	
	3	Oxygen / Carbon Dioxide	U.S. EPA [1] Method 3A	
	3	Velocity, Temperature and Flow Rate	U.S. EPA ^[1] Methods 1, 2 and 4	
EUPREP	3	PM / PM ₁₀ / PM _{2.5}	U.S. EPA [1] Method 5/202	
	3	Oxygen / Carbon Dioxide	U.S. EPA [1] Method 3A	
	3	Velocity, Temperature and Flow Rate	U.S. EPA ^[1] Methods 1, 2 and 4	
EUEXTRACTION	3	TGNMO	U.S. EPA [1] Method 25	
	3	Oxygen / Carbon Dioxide	U.S. EPA [1] Method 3A	

Notes:

[1] U.S. EPA - United States Environmental Protection Agency

Table 2: Sampling Summary and Sample Log

Source and Test #	Sampling Date	Start Time	End Time	Filter ID / Tank ID				
EUDC - Particulate Matter								
Blank	13-Jun-23	— — — — — — — — — — — — — — — — — — —	-	47-216				
Test #1	13-Jun-23	9:43 AM	11:32 AM	47-211/47-209				
Test #2	13-Jun-23	12:03 PM	1:07 PM	47-212				
Test #3	13-Jun-23	1:37 PM	2:41 PM	47-208				
EUDC - TGNMO								
Test #1	13-Jun-23	9:43 AM	11:19 AM	176				
Test #2	13-Jun-23	12:03 PM	1:07 PM	170				
Test #3	13-Jun-23	1:37 PM	2:41 PM	177				
EUMEALGRINDING - Particulate Matter								
Blank	13-Jun-23			A-325				
Test #1	13-Jun-23	8:42 AM	9:48 AM	A-326				
Test #2	13-Jun-23	10:15 AM	11:19 AM	A-327				
Test #3	13-Jun-23	11:45 AM	12:49 PM	A-328				
EUPELLETIZING - Particulate Matter								
Blank	13-Jun-23			A-325				
Test #1	14-Jun-23	9:18 AM	10:24 AM	A-329				
Test #2	14-Jun-23	11:20 AM	12:26 PM	A-171				
Test #3	14-Jun-23	1:15 PM	2:21 PM	A-228				
EUPREP - Particulate Matter								
Blank	13-Jun-23			A-325				
Test #1	14-Jun-23	9:23 AM	11:28 AM	A-220				
Test #2	14-Jun-23	12:04 PM	1:25 PM	A-229				
Test #3	14-Jun-23	2:30 PM	3:39 PM	A-227				
EUEXTRACTION - TGNMO								
Test #1	14-Jun-23	8:46 AM	9:46 AM	120				
Test #2	14-Jun-23	10:18 AM	11:18 AM	179				
Test #3	14-Jun-23	11:47 AM	12:47 PM	124				

Table 3A: Sampling Summary - Flow Characteristics - EUDC

Stack Gas Parameter	Unit	Test No. 1	Test No. 2	Test No. 3	Augraga
Tes	Testing Date 13-Jun-23		13-Jun-23	13-Jun-23	Average
Stack Temperature	°F	134	133	133	133
Moisture	%	19.5%	12.1%	14.6%	15.4%
Velocity	ft/s	50.5	48.2	47.7	48.8
Referenced Flow Rate	CFM	49,582	51,688	49,774	50,348
Sampling Isokinetic Rate	%	106.6	99.5	101.5	102.5

Notes:

[1] Referenced flow rate expressed as dry at 101.3 kPa, 68 °F, and Actual Oxygen

Table 3E: Sampling Summary - Flow Characteristics - EUEXTRACTION

Stack Gas Parameter	Unit	Test No. 1	Test No. 2	Test No. 3	A.,	
	Testing Date 14-Ju		14-Jun-23	14-Jun-23	Average	
Stack Temperature	°F	90	89	91	90	
Moisture	%	1.8%	1.9%	1.8%	1.8%	
Velocity	ft/s	6.7	7.2	7.6	7.2	
Referenced Flow Rate	CFM	128	137	145	137	

Notes:


[1] Referenced flow rate expressed as dry at 101.3 kPa, 68 °F, and Actual Oxygen

Table 4: Summary of Results - Particulate Matter and TGNMO Results

Source	Parameter		Concentration & Emission Rate					
		Test 1	Test 2	Test 3	Average	Permit Limit		
	Particulate Matter (lb/hr)	1.71	1.21	0.90	1.27	N/A		
	Particulate Matter (PM ₁₀ lb/hr)					4.00		
EUDC	Particulate Matter (PM _{2.5} lb/hr)					3.20		
	Particulate Matter (gr/dscf)	0.004	0.003	0.002	0.003	0.033		
	TGNMO as Hexane (lb/hr)	24.19	21.21	20.71	22.04	30.25		
	Particulate Matter (lb/hr)					0.80		
EUMEALGRINDING	Particulate Matter (PM ₁₀ lb/hr)	0.25	0.11	0.15	0.17	0.80		
	Particulate Matter (PM _{2.5} lb/hr)					0.80		
	Particulate Matter (gr/dscf)	0.003	0.001	0.002	0.002	0.005		
	Particulate Matter (lb/hr)	0.08	0.07	0.06	0.07	1.60		
EUPELLETIZING	Particulate Matter (PM ₁₀ lb/hr)					0.80		
LOFELLETIZING	Particulate Matter (PM _{2.5} lb/hr)					0.80		
	Particulate Matter (gr/dscf)	0.003	0.003	0.002	0.003	0.026		
	Particulate Matter (lb/hr)		The second secon		2.48	16.17		
EUPREP	Particulate Matter (PM ₁₀ lb/hr)	2.65	2.64	2.16		9.44		
EUPREP	Particulate Matter (PM _{2.5} lb/hr)					8.09		
	Particulate Matter (gr/dscf)	0.0033	0.0033	0.0027	0.0031	0.0153		
EUEXTRACTION	TGNMO as Hexane (lb/hr)	0.40	0.45	0.46	0.44	14.30		



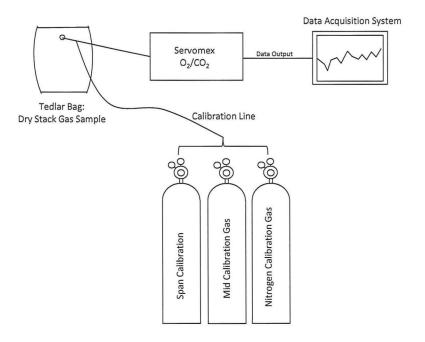
FIGURES



AIR QUALITY DIVISION



Figure No. 1: USEPA Method 3A (Bag Sample) Schematic



USEPA Method 3A (Bag Sample)

ZFS Ithaca, LLC

Ithaca

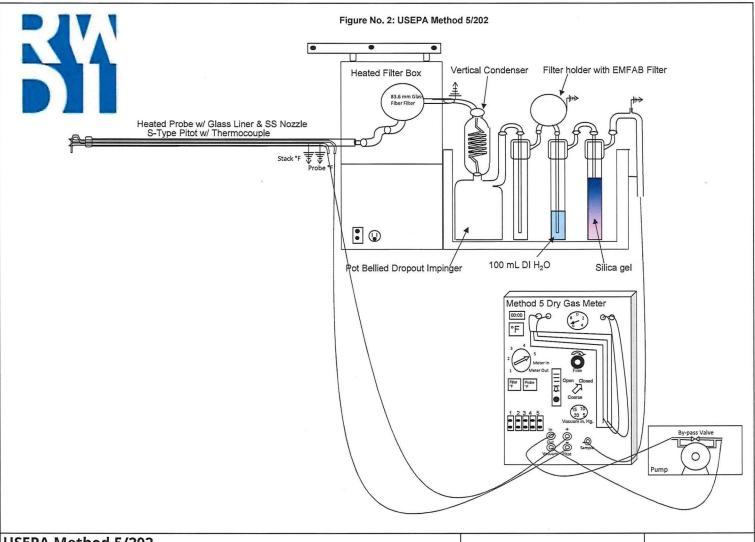
EUDC, EUMEALGRINDING, EUPELLETIZER, EUPREP, EUEXTRACTION

Ithaca, Michigan

Project No. 2304326

Date: June 13-14, 2023





USEPA Method 5/202

ZFS Ithaca, LLC

Ithaca

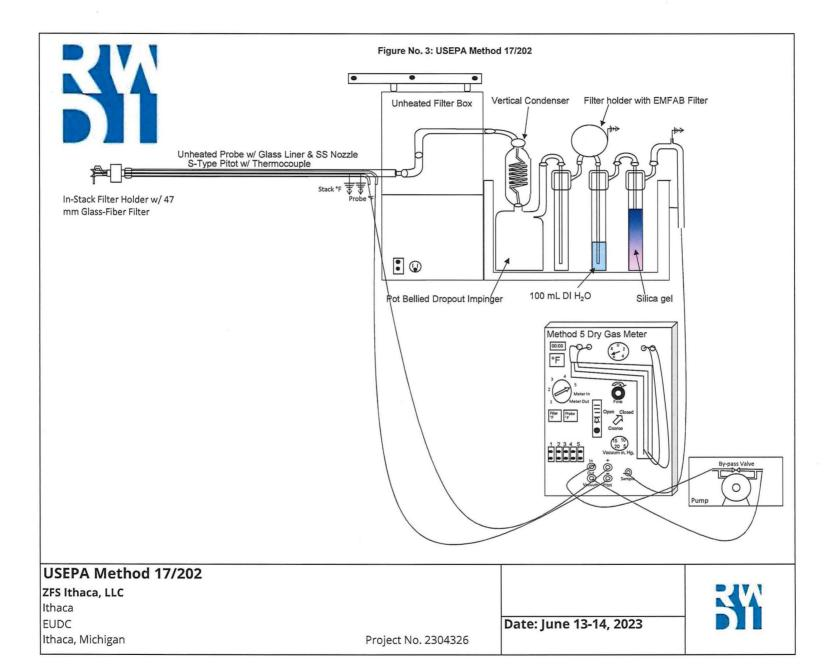
EUMEALGRINDING, EUPELLETIZER, EUPREP

Ithaca, Michigan

Project No. 2304326

Date: June 13-14, 2023





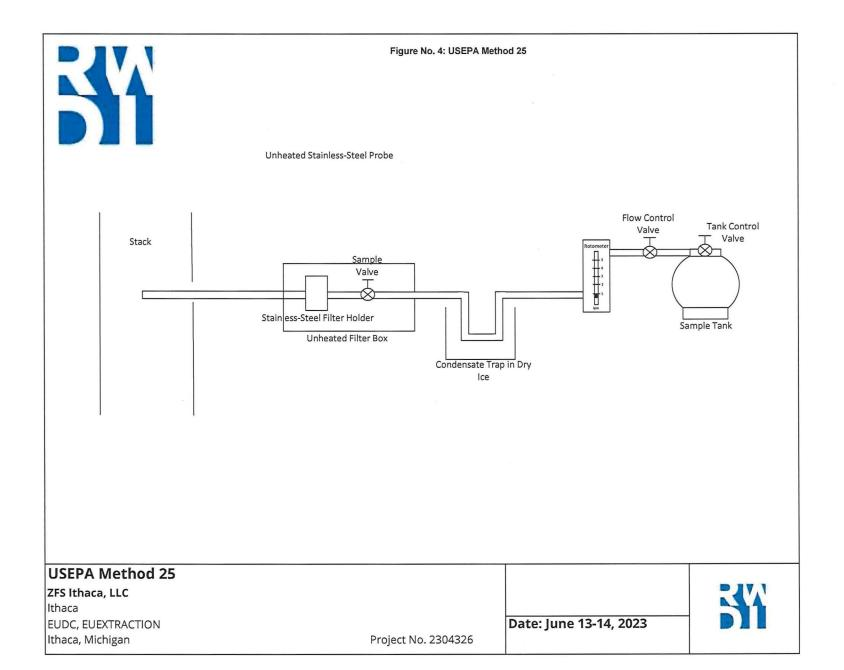
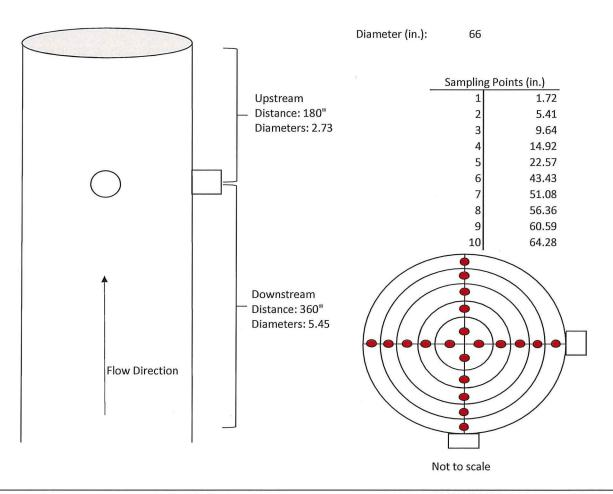




Figure No. 5: EUDC Emissions Stack Diagram

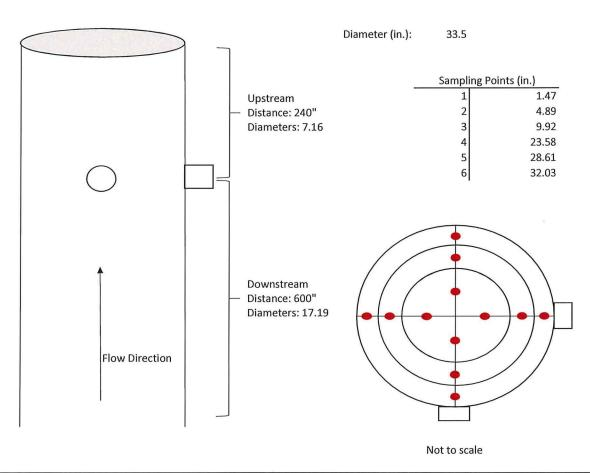


EUDC ZFS Ithaca, LLC Ithaca Ithaca, Michigan

Date: June 13-14, 2023 RWDI USA LLC 2239 Star Court Rochester Hills, MI 48309



Figure No. 6: EUMEALGRINDING Emissions Stack Diagram



EUMEALGRINDING ZFS Ithaca, LLC

Ithaca

Ithaca, Michigan

Date:

June 13-14, 2023

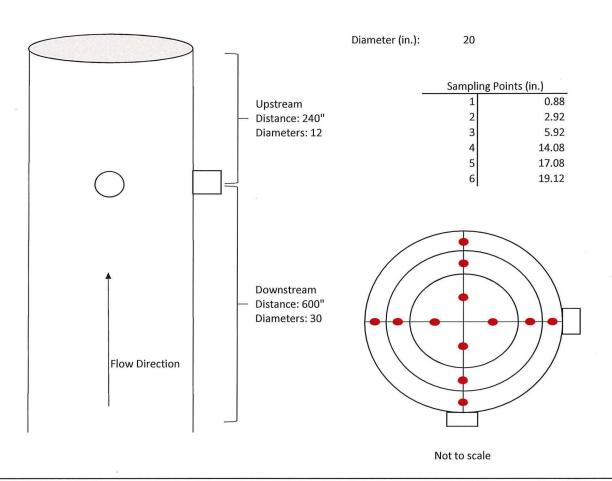
RWDI USA LLC

2239 Star Court

Rochester Hills, MI 48309



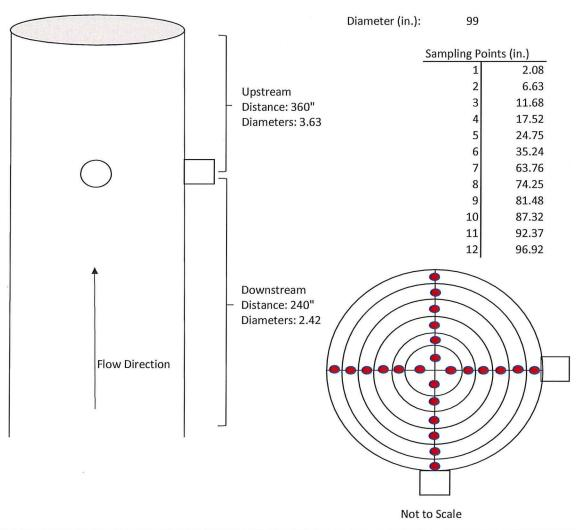
Figure No. 7: EUPELLETIZING Emissions Stack Diagram



EUPELLETIZING ZFS Ithaca, LLC Ithaca Ithaca, Michigan Date: June 13-14, 2023 RWDI USA LLC 2239 Star Court Rochester Hills, MI 48309



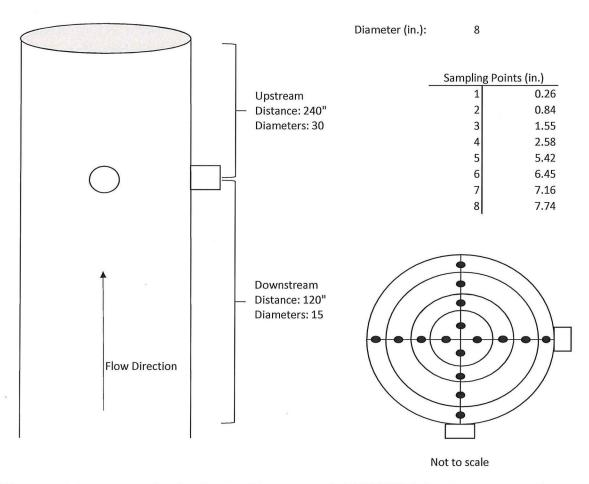
Figure No. 8: EUPREP Emissions Stack Diagram



EUPREP ZFS Ithaca, LLC Ithaca Ithaca, Michigan Date: June 13-14, 2023 RWDI USA LLC 2239 Star Court Rochester Hills, MI 48309



Figure No. 9: EUEXTRACTION Emissions Stack Diagram



EUEXTRACTION ZFS Ithaca, LLC Ithaca Ithaca, Michigan

Date:

June 13-14, 2023

RWDI USA LLC

2239 Star Court

Rochester Hills, MI 48309